School of Public Health

Faculty of Health Sciences

Infant Feeding Practices and Maternal Factors in Vietnam:

A Prospective Cohort Study

Phung Thi Hoang Nguyen

This thesis is presented for the Degree of

Doctor of Philosophy

of

Curtin University

April 2020

Student name	Phung Thi Hoang NGUYEN
Student ID	18522152
Main supervisor	Associate Professor Yun Zhao
	Professor Andy Lee
	FIOLESSOL Alidy Lee
Co-supervisors	
	Professor Colin Binns
	Associate Prof Dung Van Do
Associate supervisors	
Associate super visors	
	Dr Dat Van Duong
	Draft and a Law a Cale 44
Chairperson	Professor Jane Scott

Declaration

To the best of my knowledge and belief this thesis contains no material previously published by any other person except where due acknowledgment has been made.

This thesis contains no material which has been accepted for the award of any other degree or diploma in any university.

Human Ethics (For projects involving human participants/tissue, etc) The research presented and reported in this thesis was conducted in accordance with the National Health and Medical Research Council National Statement on Ethical Conduct in Human Research (2007) – updated March 2014. The proposed research study received human research ethics approvals from the Curtin University Human Research Ethics Committee (EC00262), Approval Number HR32/2015 and from the Hai Phong University of Medicine and Pharmacy Human Research Ethics Committee, Approval number 05/PHUMPRB.

Signature

Phung Thi Hoang Nguyen

Date: 20/04/2020

Acknowledgement

First and foremost, I would like to express my profound gratitude to my supervisors: Professor Colin Binns, Professor Andy Lee and Associate Prof Yun Zhao, for the inspiration, dedication and supervision throughout my doctoral study. I deeply appreciate the continuous support from the beginning to the end of my study provided by my two associate supervisors: Associate Prof Dung Van Do and Dr Dat Van Duong. Their valuable advice on and wonderful support for both my professional and personal matters will forever be remembered.

Second, I am grateful for the International Postgraduate Research Scholarship provided by Curtin University which has given me a chance to come and study in Australia. My gratitude also goes to Professor Jane Scott, the chairperson of my thesis committee, for her administration assistance.

Third, I also acknowledge the assistance of my data collection team, the engaged hospitals in Vietnam and the participants of my research. Without their help, it would be infeasible for me to complete my study. I am grateful to my friend, Maria Mansour, and my brother Long Nguyen, for their help in proofreading this thesis. I express my thanks to my colleagues and friends for their unconditional care and companionship.

Last but not least, my special gratitude goes to my parents, brother, my beloved husband and three children who have constantly encouraged, loved and supported me.

Abstract

Introduction

Breastfeeding is known to establish a strong foundation for infant's health and development. However, the benefits of breastfeeding are still underestimated by the majority of Vietnamese people, despite the Infant and Young Child Feeding Indicators published by World Health Organization (WHO) being incorporated into the national nutrition surveillance system since 2010. While more than 98% of Vietnamese mothers initiate breastfeeding, the 'exclusive' breastfeeding rate to six months in Vietnam (24%) is lower than other Southeast Asian countries. Similarly, 80% of mothers continue their breastfeeding until twelve months, yet the number drops dramatically to less than one quarter at 24 months. Only half of the newborns receive breastmilk one hour after birth, and 73% of Vietnamese newborns are giving something other than breastmilk, mostly formula milk (99%), as their first feed.

Breastfeeding-related factors that have been documented in previous research include socio-demographics variables, work and family support, the healthcare setting, mother's and family breastfeeding intention, knowledge and attitudes. However, the associations between breastfeeding and maternal factors such as gestational diabetes mellitus (GDM), pregnancy physical activity, and caesarean section have not been well examined. Therefore, this thesis aims to investigate Vietnamese infant feeding practices (including early breastfeeding initiation, the use of prelacteal feeds, early formula feeding, breastfeeding rates, and breastfeeding cessation) as well as maternal factors (GDM, physical activity during pregnancy, and caesarean birth) influencing breastfeeding practices at specific time points from delivery to twelve months postpartum. Another objective of the study is to examine prelacteal feeding and early formula feeding in relation to infant hospitalisation, diarrhoea and lower respiratory tract infection during the first year of life.

Methods

This study was part of a multi-centre prospective cohort study conducted at six Vietnamese hospitals in three cities, namely Ha Noi (capital city), Hai Phong and Ho Chi Minh City. Data collection was conducted from August 2015 to December 2017. Ethics approvals were obtained from Curtin University (HR32/2015) and Hai Phong University (No.05/PHUMPRB) Human Research Ethics Committees.

The eligibility criteria for the study were: permanent residence in the recruitment areas; ≥ 18 years of age; at 24 to 28 weeks of gestation; had a singleton pregnancy; did not have any serious pre-existing health conditions (as indicated in medical records); and were able to read the information sheet and sign the consent form. A total of 2030 pregnant women were enrolled, interviewed after delivery at hospital, then visited at home at one, three, six and twelve months postpartum. Medical records retrieval and face-to-face interviews using structured questionnaires were undertaken during the data collection.

At baseline interview, the 2-hour 75-gram oral glucose tolerance test (three blood samples at fasting, one and two hours) was used to determine GDM status. Following the criteria from the WHO 2013 and the International Association of Diabetes and

Pregnancy Study Group, GDM was diagnosed if at least one glucose value was above the thresholds: fasting plasma glucose \geq 5.1 mmol/L, 1-h plasma glucose \geq 10.0 mmol/L, 2-h plasma glucose \geq 8.5 mmol/L.

The Pregnancy Physical Activity Questionnaire (PPAQ), validated for Vietnamese pregnant women, was chosen to assess the habitual physical activity levels and sedentary behavior at baseline. It recorded the duration, frequency, and intensity of physical activity in 32 activities across four domains namely housework/caregiving, occupational, sports/exercise, and transportation for the past three months.

During the data collection phase, 25 women were excluded according to the adopted selection criteria, and 296 women refused to participate. As a result, 1709 mothers remained in the cohort at the end of the study period with a participation rate of about 85%.

Data was entered using Epidata 3.1, and statistical analyses were performed using the SPSS 22. Descriptive statistics were conducted to describe participants characteristic. Group comparisons were undertaken using chi-square tests (or Fisher's exact tests) for categorical variables, and independent samples t-tests/ANOVA (or Mann-Whitney U-tests and Kruskal–Wallis tests) for continuous variables. Kaplan–Meier estimates, log-rank tests, logistic and Cox proportional hazard regression models were used to examine the association between maternal risk factors and breastfeeding outcomes and duration.

Results

In this study, 99.4% (n=1698) of women reported ever breastfeeding their baby. The rate of 'any' breastfeeding at discharge was high at 91.4%, and declined to 87% and 72.9% at six and twelve months postpartum, respectively. The mean (\pm standard deviation) duration of 'any' breastfeeding was 44.4 \pm 14.1 weeks. In contrast, only 18.9% of women 'exclusively' breastfed, and 20.9% of women 'predominantly' breastfed at discharge. Rates of 'exclusive' and 'predominant' breastfeeding at six months decreased substantially to 2.0% and 2.5%, respectively. Only one third of infants received breastmilk within one hour after birth (early initiation of breastfeeding), but more than half of the infants received prelacteal feed (56.5%), most of which was formula milk (99%), as their first feed.

The prevalence of GDM was 21.8% (n=373). Our study found no significant differences in breastfeeding at discharge (early initiation, prelacteal feeding, and 'any' breastfeeding) between GDM and non-GDM groups. However, the rate of 'any' breastfeeding at twelve months was lower [adjusted odds ratio (aOR) 0.66; 95% confident interval (CI) 0.51-0.85], and breastfeeding duration was also shorter [hazard ratio (HR) 1.38; 95% CI 1.12-1.70] among GDM women. The rates of 'exclusive' and 'predominant' breastfeeding from discharge to six months were also lower among GDM women but not significantly different comparing to those of their non-GDM counterparts.

Similarly, the rate of breastfeeding at twelve months was lower, and the risk of breastfeeding cessation was higher among physically inactive women. Pregnant women engaging in higher levels (3rd and 2nd tertiles) of physical activity appeared to incur a lower risk of breastfeeding cessation [HR 0.59; 95% CI 0.47-0.74, and HR 0.74; 95% CI 0.60-0.92, respectively] when compared to those in the lowest tertile. Likewise, pregnant women with higher levels (3rd and 2nd tertiles) of physical activity tended to breastfeed at twelve months postpartum, when compared to others with the lowest level of physical activity (aOR 1.71; 95% CI 1.29-2.25 and aOR 1.38; 95% CI 1.06-1.79; respectively). There were no significant differences in breastfeeding cessation in terms of vigorous-intensity and the occupation domain.

The caesarean rate in this study was more than 38% (n=653). Mothers who experienced caesarean section sustained a lower rate of early breastfeeding initiation (aOR 0.04; 95% CI 0.02-0.05) and more likely practiced prelacteal feeding (aOR 13.91; 95% CI 10.52-18.39) than mothers who delivered vaginally. Undergoing a caesarean section was significantly associated with decreased rates of 'any', 'predominant' and 'exclusive' breastfeeding from discharge to one, three, and six months postpartum. At one year, the 'any' breastfeeding rate was lower in the caesarean group (70.2%) than the vaginal delivery group (72.9%), even though the difference was not statistically significant (p=0.232).

During the 12-month period, approximately one-quarter of infants had been admitted to hospital (24.8%); one-quarter experienced diarrhoea (25.5%) while almost half (47.6%) contracted lower respiratory tract infection with at least one episode. Prelacteal feeds (56.5%) as well as early formula feeds during hospital stay (79.5%) were common in our cohort of Vietnamese infants. When compared to infants who were exclusively breastfed, those who were given prelacteal food and those who were early fed infant formula were more likely to experience adverse health outcomes during their first year of life, for example their risk of hospital admission were increased by 1.43 (95% CI 1.09-1.88) and 1.48 (95% CI 1.07-2.05) times higher, respectively.

Conclusion

This thesis reported findings from the first multi-centre prospective cohort study in Vietnam investigating the associations between maternal factors and breastfeeding practices. The results suggested that GDM, physical inactivity during pregnancy and caesarean delivery are associated with lower breastfeeding rates. The results also indicated that prelacteal feeds and infant formula should only be given if clinically necessary, in order to reduce the risk of subsequent infant illness and hospital admissions.

Appropriate levels of physical activity should be recommended for pregnant women who have no complications. Extra support should be available to women with GDM, and those mothers experiencing difficulties to initiate breastfeeding after caesarean delivery, so as to minimise their use of infant formula in hospital and to maintain their long-term breastfeeding.

Statement of Contribution

Curtin's School of Public Health provided the environment which supported the PhD candidate to undertake this research. The candidate was the investigator of the project which involved designing methodology, undertaking recruitment, and processing data. The candidate was also responsible for writing all publications presented as parts of the thesis with input from other co-authors. Details are provided below:

Associate Professor Yun Zhao was the PhD main supervisor who contributed and supported the study, as well as suggested improvements and revised the thesis.

Professor Andy Lee was the PhD co-supervisor who participated in study design, data analysis, paper drafting, and suggested improvements for publications.

Professor Colin Binns was the PhD co-supervisor who provided his expertise on methodology as well as paper drafting and suggested improvements for publications.

Associate Professor Dung Van Do contributed as associate supervisor and provided advice on different steps of the research project, including designing the study, reading drafts and approving the articles for publications.

Dr Dat Van Duong contributed as associate supervisor, provided support on study design, recruitment, draft reading, and suggested improvements for publications.

<u>Appendix A</u> contains signed statements of contribution of all co-authors.

List of Publications

This thesis contains five publications. The statements of contribution of the co-authors and the permissions to include the published papers in the thesis are attached in <u>Appendix A</u>. I (the PhD candidate) warrant that I have obtained, where necessary, permission from the copyright owners to use any third-party copyright material reproduced in the thesis, or to use any of my own published work in which the copyright is held by another party. Copyright permissions are provided in <u>Appendix B</u>.

- Nguyen, P. T. H., C. W. Binns, C. L. Nguyen, A. V. V. Ha, T. K. Chu, D. V. Duong, D. V. Do, and A. H. Lee. "Gestational Diabetes Mellitus Reduces Breastfeeding Duration: A Prospective Cohort Study." *Breastfeed Med* 14, no. 1 (Jan/Feb 2019): 39-45. <u>http://dx.doi.org/10.1089/bfm.2018.0112</u>. [Impact factor: 1.521]
- Nguyen, P. T. H., N. M. Pham, K. T. Chu, D. Van Duong, and D. Van Do. "Gestational Diabetes and Breastfeeding Outcomes: A Systematic Review." *Asia Pac J Public Health* (Mar 4 2019): 1010539519833497. <u>http://dx.doi.org/10.1177/1010539519833497</u>. [Impact factor: 1.743]
- Nguyen, P. T. H., C. W. Binns, C. L. Nguyen, A. V. Van Ha, K. T. Chu, D. V. Duong, D. V. Do, and A. H. Lee. "Physical Activity During Pregnancy Is Associated with Improved Breastfeeding Outcomes: A Prospective Cohort Study." *Int J Environ Res Public Health* 16, no. 10 (May 16 2019). <u>http://dx.doi.org/10.3390/ijerph16101740</u>. [Impact factor: 2.468]

- Hoang Nguyen, P. T., C. W. Binns, A. Vo Van Ha, C. L. Nguyen, T. Khac Chu, D. V. Duong, D. V. Do, and A. H. Lee. "Caesarean Delivery Associated with Adverse Breastfeeding Practices: A Prospective Cohort Study." *J Obstet Gynaecol* (Sep 4 2019): 1-5. <u>http://dx.doi.org/10.1080/01443615.2019.1647519</u>. [Impact factor: 0.588]
- Nguyen, P., C. W. Binns, A. V. V. Ha, T. K. Chu, L. C. Nguyen, D. V. Duong, D. V. Do, and A. H. Lee. "Prelacteal and Early Formula Feeding Increase Risk of Infant Hospitalisation: A Prospective Cohort Study." *Arch Dis Child* (Sep 15 2019). http://dx.doi.org/10.1136/archdischild-2019-316937. [Impact factor: 3.158]

Table of Contents

Declarati	ioni
Acknow	ledgementii
Abstract	iii
Statemer	nt of Contributionix
List of P	ublicationsx
List of T	ables xvi
List of F	iguresxvii
List of A	bbreviationsxviii
Definitio	nsxix
Chapter	1: Introduction1
1.1.	Background1
1.2.	Background information of Vietnam
1.3.	Breastfeeding in Vietnam
1.4.	Significances of the study
1.5.	Aim and objectives
Chapter	2: Literature Review 11
2.1.	Breastfeeding11
2.1.1.	The short- and long-term benefits13
2.1.2.	Breastfeeding definitions and assessment methods

2.1.3. Global breastfeeding situation
2.2. Infant illness and hospitalisation in relation to prelacteal feeds and early
formula feeds
2.2.1. Prelacteal feeds
2.2.2. Infant formula
2.2.3. Infant illnesses and hospitalisation
2.2.4. The association between feeding practices and infant health
2.3. Breastfeeding and gestational diabetes mellitus
2.4. Breastfeeding and physical activity
2.4.1. Physical activity: Definition
2.4.2. Physical activity: Benefits for mothers
2.4.3. Physical activity in pregnancy: Recommendations and guidelines
2.4.4. Measurement of physical activity during pregnancy
2.4.5. The Pregnancy Physical Activity Questionnaire
2.4.6. Physical activity levels in pregnant women
2.4.7. The association of physical activity and lactation
2.5. Breastfeeding and caesarean section
2.5.1. Caesarean delivery: definition and indications
2.5.2. Caesarean section rates around the world and in Vietnam
2.5.3. The impact of non-essential caesarean sections
2.5.4. Impact of caesarean sections on breastfeeding

Chapte	r 3: Methods 58
3.1.	Study location
3.2.	Study design
3.3.	Sample size calculation
3.4.	Data collection procedures
3.5.	Data collection instruments
3.6.	Data management and statistical analysis72
3.7.	Ethics
Chapte	r 4: Results and Discussion75
4.1.	Association between gestational diabetes and breastfeeding75
4.2.	Association between physical activity during pregnancy and breastfeeding
	77
4.3.	Association between caesarean section and breastfeeding79
4.4.	Association between feeding practices and infant health outcomes
Chapte	r 5: Conclusion 82
5.1.	Key findings of the study
5.2.	Strengths and limitations of the study
5.3.	Implications for future research and health practice
Referen	ices
Append	lices 110
Append	ix A: Statement of contribution 111
Append	ix B: Copyright permissions118

Appendix C: Baseline questionnaire12	25
Appendix D: Discharge Questionnaire13	31
Appendix E: Following-up Questionnaire (1, 3, 6, 12 months postpartum)	39
Appendix F: Ethic Approval 1 14	44
Appendix G: Ethic Approval 2 14	45
Appendix H: Information Letter14	46
Appendix I: Consent Form14	48
Appendix J: Cohort Profile Paper14	49
Appendix K: Oral and Poster Presentations from PhD project	58

List of Tables

Table 1.1: Basic information of Vietnam	4
Table 2.1: Summarized health benefits of breastfeeding	6
Table 2.2: Reported rates of exclusive breastfeeding in the Asia Pacific region1	9
Table 2.3: Breastfeeding indicators by UNICEF region and Vietnam in 20182	3
Table 3.1: Data collection instruments 6	7
Table 3.2: Definitions of breastfeeding	0

List of Figures

Figure 1.1: Location of Vietnam and the recruitment areas	3
Figure 3.1: Recruitment and follow-up flow-chart of the participants	66

List of Abbreviations

Confident Interval
Demographic and Health Surveys
Exclusive Breastfeeding
Gestational Diabetes Mellitus
Gross Domestic Product
Gross Value Added
Human Immunodeficiency Virus
Hazard Ratio
Metabolic Equivalent of Task
Non-Communicable Diseases
Odds Ratio
Pregnancy Physical Activity Questionnaire
Relative Risk
United Nations Children's Fund
The United States

World Health Organisation

WHO

Definitions

Any breastfeeding: is defined as the child has received breastmilk (direct from the breast or expressed) with or without other drink, formula or other infant food (World Health Organization 2008a). **Any breastfeeding duration:** is the total length of time an infant received any breastmilk (World Health Organization 2008a).

Breastfeeding cessation: is completely stop breastfeeding, including suckling (World Health Organization 2008a).

Caesarean birth/caesarean section: is a surgical procedure to deliver a baby through a cut in the mother's abdomen (tummy) and uterus (womb) (Department of Health 2017).

Early initiation of breastfeeding: is the act of putting newbo**r**ns to the breast within one hour of birth (World Health Organization 2008a).

Ever breastfeeding: is defined as infants received breastmilk or colostrum on at least on occasion (World Health Organization 2008a).

Exclusive breastfeeding: is breastfeeding while giving no other food or liquid, not even water, with the exception of drops or syrups consisting of vitamins, mineral supplements or medicines (World Health Organization 2008a)

Gestational diabetes mellitus (GDM): is carbohydrate intolerance resulting in hyperglycaemia of variable severity with onset or first recognition during pregnancy (World Health Organization 2013a).

Predominant breastfeeding: is defined when breastmilk is the infant's predominant source of nourishment. In addition, the infant may also have received water and water-based drinks (sweetened and flavoured water, teas, infusions, etc.), fruit juice, oral dehydration salts solution, drop and syrup forms of vitamins, minerals and medicines, and ritual fluids (in limited quantities). No food-based fluid is allowed under this definition (World Health Organization 2008a).

Prelacteal feeds: are any fluid or feed (such as infant formula, water, sugar-water, honey, tea, fruit juice, herbal drink) provided for the newborns before the initiation of breastfeeding (World Health Organization 2009). **Prelacteal feeding:** is the practice of giving prelacteal feeds. Plain water, infant formula, sugar water, honey, tea and other traditional feeds such as ghee or herbal tea are often used as prelacteal feed.

Physical activity: is defined as any bodily movement produced by skeletal muscles that requires energy expenditure (World Health Organization). The term 'physical activity' should not be mistaken with 'exercise'. Exercise is a part of physical activity together with other activities which involve bodily movement such as playing, working, active transportation, house chores, and recreational activities (World Health Organization).

Chapter 1: Introduction

The purpose of this chapter is to provide a brief outline of this study including the Vietnamese background, context of breastfeeding practices and related maternal factors. The key findings and limitations of previous studies, the importance of this study, aim and objectives are also addressed.

1.1. Background

The rate of obesity continues to rise, while at the same time the prevalence of under nutrition is not decreasing in Asia. Worldwide, including in East Asia, inappropriate maternal and infant nutrition practices are relatively widespread (Black et al. 2013). The WHO estimated that 44% of the 2.8 million neonatal deaths could be prevented by universal early breastfeeding; and that maternal and child under nutrition has contributed to over 10% of the burden of chronic and communicable diseases (World Health Organization 2010b). While the protective effects of breastfeeding for both infant and maternal health have been well documented, these benefits have not been enjoyed by all of the Vietnamese (Hajeebhoy et al. 2014; National Health and Medical Research Council 2012; Save The Children 2013; World Health Organization 2017; World Health Organization and United Nations Children's Fund 2003).

In Vietnam, breastfeeding is a key component of the national nutrition programme for the period 2011 - 2020 and the vision 2030. The 'WHO standard comprehensive Infant and Young Child Feeding Indicators for international use' had been incorporated into the Vietnamese national nutrition surveillance system since 2010 (World Health Organization 2008a; Hajeebhoy et al. 2013). However, with the rate of 'exclusive' breastfeeding being less than 20% among infants under six months old, breastfeeding practices remain marginal in Vietnam (Nguyen et al. 2011; Hajeebhoy et al. 2013). The aim of the WHO to increase the 'exclusive' breastfeeding rate to 50% by 2025 for children under six months of age, is therefore, extremely challenging for Vietnam (World Health Organization 2014). It should be noted that neighbouring South East Asian countries have different cultures and languages. South East Asia's breastfeeding rates, economic development and promotion of infant formula are different from Vietnam's situation. As a result, findings from studies conducted in other regional countries may not be directly relevant to Vietnam.

This study investigated infant feeding practices including early breastfeeding initiation, prelacteal feeds, early formula feeding, breastfeeding rates at specific time points from delivery to one year after birth, and breastfeeding cessation, in relation to maternal factors such as GDM, physical inactivity during pregnancy, and caesarean delivery. Also, the impacts of early formula feeds before hospital discharge and prelacteal feeds on infant hospitalisation and infant illnesses, namely lower respiratory tract infection and diarrhoea during the first year, were also examined. The study will provide quality evidence for policy makers, programme planners, and health professionals to improve maternal and child health in Vietnam.

1.2. Background information of Vietnam

Vietnam, a developing country in South East Asia, borders China in the North, Laos and Cambodia in the West, and Oriental Sea in the East; see Figure 1.1. It is the world's 15th most populous country with a population of 96.5 million as of 2018 (World Bank 2019b). With a total area of 330,967 km², Vietnam's population density is approximately 311.2 people per km² (United Nations 2019). Vietnam has transformed from one of the poorest into one of the most dynamic countries in the region as a result of the economic reform since 1986 (World Bank 2019c).

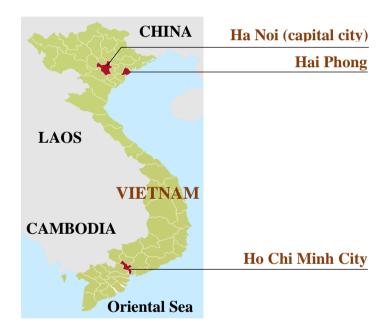


Figure 1.1: Location of Vietnam and the recruitment areas

The Gross National Income per capita in 2018 was US\$2,400, which is classified as a low-middle income economy (US\$1,000 to <\$4,000) (World Bank 2019a). The country has a human development index of 0.694 which is in the medium range between 0.55 and 0.70 (United Nations Development Programme 2018). Vietnam offers an effective health system which places emphasis on primary health care

(Walters et al. 2016). While women aged 15 to 49 make up more than one fourth of the total population, children aged 0 to 4 account for 8.3% (General Statistics Office and United Nations Children's Fund 2015). Immunization coverage for children 12 to 23 months of age ranges from above 86% to 98% depending on the type of vaccination (General Statistics Office and United Nations Children's Fund 2015). Child mortality rates including post-neonatal, neonatal, infant, children under five as well as life expectancy have been improved significantly despite the limited expenditure and available resources (General Statistics Office and United Nations Children's Fund 2015; United Nations 2019). Table 1.1 presents some basic information on socio-economic development and health indicators of Vietnam in the year of 2018.

Category	Value
Gross domestic product per capita (current US\$)	2171.0
Economy: Agriculture (% of GVA)	18.1
Economy: Industry (% of GVA)	36.4
Economy: Services and other activity (% of GVA)	45.5
Unemployment rate (% of labour force)	2.1
Population growth rate (average annual %)	1.1
Urban population (% of total population)	35.9
Urban population growth rate (average annual %)	3.2
Life expectancy at birth (females/males, years)	80.3/70.7

Table 1.1: Basic information of Vietnam

Infant mortality rate (per 1000 live births)	19.3
Health: Current expenditure (% of GDP)	5.7
Health: Physicians (per 1000 population)	0.8
Education: Government expenditure (% of GDP)	5.7
Research & Development expenditure (% of GDP)	0.4

Source: United Nation 2018: A world of information (United Nations 2019)

Abbreviation: GDP: Gross Domestic Product; GVA: Gross value added; US: The United States;

1.3. Breastfeeding in Vietnam

The latest report from the United Nations Children's Fund (UNICEF) showed that only 42% of infants worldwide were 'exclusively' breastfed during the first six months (United Nations Children's Fund 2019). The 'exclusive' breastfeeding rate at six months in Vietnam had been reported at 15.5% according to national data from 2000 to 2005. This figure increased to 24% (Vietnam Multiple Indicator Cluster Survey 2014) but was still lower than the rates of other South East Asian countries which varied between 30% and 40% (United Nations Children's Fund 2019; Dibley, Senarath, and Agho 2010). The national report in 2014 also found that while the average duration of 'any' breastfeeding amongst Vietnamese children aged under three years was long (15.8 months), the average durations for 'exclusive' and 'predominant' breastfeeding were as short as 0.6 month and 2.4 months respectively (General Statistics Office and United Nations Children's Fund 2015). In 2011, the reported rate of 'exclusive' breastfeeding for 0 to 6 months ranged from 17% to 20% (Hajeebhoy et al. 2013;

Mongensen and Frida 2009). However, in a prospective cohort study conducted in the north of Vietnam in 2005, Duong et al found that the 'exclusive' breastfeeding rate fell from 83.6% at first week to 43.6% at 16th week and no exclusive breastfeeding by the 24th week (Duong, Lee, and Binns 2005).

The rates of early initiation of breastfeeding remained low in Vietnam and other Asian developing countries (Dibley, Senarath, and Agho 2010; World Health Organization 2010a; Thu et al. 2012; Cai, Wardlaw, and Brown 2012). In 2011, this early breastfeeding rate was reported to range from 40% to 60% in Vietnam. It was considered a significant improvement from 2006, when the National Nutritional Survey found only 17% of Vietnamese infants received early breastfeeding within one hour of birth (Hajeebhoy et al. 2013). A hospital-based study of 223 women in Ho Chi Minh City in 2014 found that, of 83% breastfeeding women, only 14% initiated breastfeeding within one hour after delivery (Ramoo et al. 2014). The common practice of giving prelacteal feeds to newborns accounted for the low rates of early breastfeeding initiation and 'exclusive' breastfeeding (Hajeebhoy et al. 2014; Nguyen et al. 2013; United Nations Population Fund 2017; Tuan et al. 2014).

Many factors contributed to giving prelacteal feeds resulting in 'non-exclusive' breastfeeding (Duong, Lee, and Binns 2005; Duong, Binns, and Lee 2004; Nguyen et al. 2011; Tuan et al. 2014; Tang, Lee, and Binns 2015a; Lundberg and Ngoc Thu 2012; Thu et al. 2012; Morrow 1996; Almroth et al. 2008). Factors commonly mentioned in Vietnamese studies included early introduction of water and other milk based products, delivery method and settings, breastfeeding difficulties (e.g. breast problems, milk

insufficiency), intention of formula feeding at birth, and mass media advertisement of infant formula (Ramoo et al. 2014; Tuan et al. 2014; Duong, Binns, and Lee 2004; Nguyen et al. 2013). A study in 2011 found that 21% of Vietnamese mothers intended to feed their infants with formula after birth (Tuan et al. 2014).

Breastfeeding support, follow-up care after birth, and attitudes of health professionals towards breastfeeding were also important elements for early initiation and maintenance of breastfeeding (Nguyen et al. 2011; Tuan et al. 2014; Almroth et al. 2008). Mothers often received insufficient information and support from healthcare professionals and were lacking in breastfeeding skills (Tuan et al. 2014; Nguyen et al. 2013). In Vietnam, infant formula and formula-milk coupons were commonly gifted to the newborns by friends and relatives. For women living with their extended families, they typically received advice from senior family members (e.g. mother, mother-in-law) who might not have sufficient and up-to-date knowledge about infant feeding (Nguyen et al. 2011; Tuan et al. 2014; Lundberg and Trieu 2011; Duong, Binns, and Lee 2004; Nguyen et al. 2013).

Research also showed that early solid foods introduction was associated with a duration of 'exclusive' breastfeeding shorter than the six months recommendation by the WHO (Inoue and Binns 2014). Socio-demographic and maternal factors also played a role in affecting the rate of breastfeeding. These factors include maternal age, education, occupation, parity, infant gender, prenatal care, guidance/education on breastfeeding, public breastfeeding comfortability, and social support (Duong, Binns,

and Lee 2004; Duong, Lee, and Binns 2005; Tang, Lee, and Binns 2015a; Nguyen et al. 2011; Thu et al. 2012).

1.4. Significances of the study

The practice of breastfeeding is known to be the most effective and cost-effective disease prevention for both mothers and infants (World Health Organization 2017). Due to lifestyle changes in modern society, it is indispensable to update the existing knowledge and broaden our understanding about breastfeeding practices and their determinants. Mode of delivery (caesarean section or vaginal delivery) was briefly mentioned in several cross-sectional studies in Vietnam for its impacts on early initiation or breastfeeding practices before hospital discharge, but its effects on short or long-term breastfeeding had not been quantified. The effects of maternal type 1 and type 2 diabetes as well as physical activity during postpartum period on breastfeeding were mentioned in a few papers, most of which were studies undertaken in developed countries such as the United States, Australia, and European countries. However, the relationship between GDM status, physical activity during pregnancy and breastfeeding have rarely been examined, especially in developing countries. Details of the literature review will be reported in the next chapter.

This study will provide pertinent information for Vietnamese women on the threeabovementioned maternal factors (i.e., mode of delivery, GDM status, physical activity during pregnancy) influencing breastfeeding practices. Such information will assist in the planning of breastfeeding promotion programmes. Assessment of breastfeeding cessation and maternal factors during pregnancy also has important implications for developing early interventions to potentially enhance breastfeeding self-efficacy and practice. Documenting prelacteal feeds and the early introduction of infant formula, as well as their effects on infant hospitalisation and infant health, can provide evidence-based guidelines to protect young children and enhance mothers' breastfeeding capacity. The present study was the first comprehensive cohort study of infant feeding practices in Vietnam, a country of over 96.5 million people and multiple cultural groups. Findings of this thesis will be useful for monitoring the breastfeeding trends, planning future research, and advocating the achievement of the millennium goal to improve maternal and child health in Vietnam.

1.5. Aim and objectives

Aim: To ascertain infant feeding practices in Vietnam, and to examine maternal factors, such as GDM, physical activity during pregnancy, and caesarean delivery, which could influence breastfeeding practices. In addition, the study aimed to assess the impacts of prelacteal feeds and early formula feeding on infant health in Vietnam.

Objectives

- 1. To conduct a systematic literature review of GDM and breastfeeding outcomes.
- To assess the association between GDM and breastfeeding outcomes including early breastfeeding initiation, prelacteal feeding, 'any' breastfeeding at specific time points, and breastfeeding cessation.
- 3. To determine the rate of 'any' breastfeeding at twelve months postpartum, breastfeeding cessation, and their association with physical activity during pregnancy for Vietnamese women.

- 4. To determine the association between caesarean section and breastfeeding outcomes including early breastfeeding, prelacteal feeds, and 'any', 'predominant', and 'exclusive' breastfeeding at different time points from delivery to twelve months postpartum.
- 5. To determine the prevalence of prelacteal feeds and early formula feeding, and their associations with infant hospitalisation, diarrhoea and lower respiratory tract infection within twelve months postpartum.

Chapter 2: Literature Review

2.1. Breastfeeding

The World Health Organisation recommends that newborn infants should be breastfed within 30 to 60 minutes after birth, followed by exclusive breastfeeding for the first six months, and then breastfeeding should be sustained for the next two years or more (World Health Organization 2017). UNICEF and the WHO have described the importance of 'the first 1,000 days', from conception to around two years of age, during which the foundation of whole of life nutrition and health is established (United Nations Children's Fund 2015). During the first two years after birth, breastmilk provides nutrients for growth and development of the child's health and brain, but also includes antibodies, nonspecific anti microbiological agents, white cells and probiotics to protect against infant illnesses and diseases (United Nations Children's Fund 2015).

The 2025 global nutrition target set by WHO and UNICEF places emphasis on the consequences of sub-optimal breastfeeding, including 'non-exclusive' breastfeeding. It was estimated that adequate breastfeeding could prevent approximately 11.6% of mortality in children under five, which was equal to 804,000 deaths, in 2011 (World Health Organization and United Nations Children's Fund 2014). The promotion of breastfeeding was also regarded as an efficacious and cost-effective intervention in public health (Rollins et al. 2016; Victora et al. 2016; Binns, Lee, and Low 2016). For less developed settings, the role of breastfeeding in saving infant and child deaths has been emphasised by the WHO Collaborative Group (WHO Collaborative Group 2000). A cost analysis of seven Southeast Asian countries found that breastfeeding was able

to prevent over 12,400 child and maternal deaths annually and saved about \$1.6 billion per year due to improvements in cognition, higher IQ and earnings. This study reported that the Vietnamese breastfeeding promotion program could avert 200 child deaths per year and yield a generous return of 139% on investment (Walters et al. 2016). These numbers are much lower than the estimates of Rollins and would seem to be in need of revision (Rollins et al. 2016).

The World Health Assembly has designated breastfeeding as a requisite for a achieving a number of health goals, including the improvement of maternal, infant, and young child nutrition and reducing overweight and related non-communicable diseases (NCDs) (United Nations System Standing Committee on Nutrition 2017). "Appropriate breastfeeding practices, including appropriate complementary feeding practices after six months of 'exclusive' breastfeeding, not only prevent malnutrition among young children, but are also associated with less susceptibility to overweight and NCDs later in life" (United Nations System Standing Committee on Nutrition 2017). The European draft policy for health encompasses several references that emphasise the significance of breastfeeding in maintaining public health. "The life of a mother and her baby are inextricably linked. Breastfeeding is an important aspect of caring for infants and young children. It leads to improved nutrition and physical growth, reduced susceptibility to common childhood illnesses and better resistance to cope with them, a reduced risk of certain non-communicable diseases in later life and stimulating bonding with the caregiver and psychosocial development" (World Health Organization European Regional Office 2019).

2.1.1. The short- and long-term benefits

The short- and long-term benefits of breastfeeding on physical and well-being health of infants and mothers have been assessed and documented (Horta, Loret de Mola, and Victora 2015; Victora et al. 2016; Binns, Lee, and Low 2016; Ip et al. 2007). The 2016 Breastfeeding Lancet series described the lifelong effects of breastfeeding for children and mothers (Victora et al. 2016). It has been estimated by Victora and colleagues that if breastfeeding is practised on a global scale, it can annually prevent the death of 823,000 children under five and 20,000 women with breast cancer (Victora et al. 2016). This would be considered as an underestimate if associations with a slightly lower level of evidence were comprehended. Victora stated that "our meta-analyses indicate protection against child infections and malocclusion, increases in intelligence, and probable reductions in overweight and diabetes" (Victora et al. 2016).

Additional reviews in recent years have substantiated the link between breastfeeding and reduced risks of specific conditions including obesity (Tambalis et al. 2018; Mihrshahi and Baur 2018; Matvienko-Sikar et al. 2018; Palou, Pico, and Palou 2018; McCallister, Medrano, and Wojcicki 2018), lower respiratory tract infection (McAllister et al. 2019), and cardiovascular disease, hypertension, metabolic syndrome (Heshmati et al. 2018; Faintuch and Faintuch 2018; Wisnieski et al. 2018; Bonifacino et al. 2018), SIDS (Moon and Hauck 2018; Young and Shipstone 2018), asthma (Moossavi et al. 2018) and necrotizing enterocolitis (Patel and Kim 2018). A systematic review indicated that infants who were breastfed had one-third the risk of developing type 2 diabetes compared to non-breastfed neonates (Horta, Loret de Mola, and Victora 2015). The beneficial effect of breastfeeding on hypertension is found to be proportional to breastfeeding duration (Qu et al. 2018). A recent re-analysis in which possible genetic confounding was considered has confirmed an association between breastfeeding and adult intellectual capacity (Horta, Hartwig, and Victora 2018; Mortensen 2015). Other conditions including leukaemia, osteoporosis, coeliac disease, infant colic and Alzheimer's disease have also been reported to be related to breastfeeding, but the strength of these pieces of evidence is variable. Being breastfed within one hour after birth could reduce neonatal deaths, and breastfeeding from twelve months or more was associated with a decrease in nutrition risk as well as an increase in healthy eating and dietary intake at three to five years of age (Phukan, Ranjan, and Dwivedi 2018; Borkhoff et al. 2018).

Mothers also obtain health benefits from breastfeeding. The risks of developing breast (Sauter 2018; Collaboration for breast cancer 2002; Chowdhury et al. 2015) and ovarian cancers were reduced in mothers who breastfeed (Su et al. 2013; Binns, Lee, and Lee 2014; Zhang et al. 2004; Ali 2018; Unar-Munguia et al. 2017; Chowdhury et al. 2015). In a cohort study from Michigan, the United States, there was a link between breastfeeding for longer than six months and possessing smaller maternal waist circumference for as far as a decade after parturition (Snyder et al. 2019). In many societies non-alcoholic fatty liver disease is an increasing problem. A large cohort study from four megacities of the United States showed that mothers who breastfeed for longer than six months faced a lower risk, possibly related to lower rates of obesity after breastfeeding (Ajmera et al. 2019). A systematic review of breastfeeding and hypertension found a benefit from breastfeeding even for short periods such as one to four months. The decline in the risk for developing hypertension lasted for decades and the authors speculated that breastfeeding makes a permanent change to maternal metabolism (Bonifacino et al. 2018). In the Women's Health Initiative Study, a large

cohort study with the sample of 80,191 people, there were a dose-response association of breastfeeding with risk of stroke in postmenopausal women after adjustment of multiple stroke and lifestyle risk factors (Jacobson et al. 2018).

One of the most significant chronic diseases in terms of global disease burden is type 2 diabetes. Several meta-analyses have demonstrated that mothers who breastfed their infant have a lower risk of type 2 diabetes. For longer duration of breastfeeding this resulted in lower risk of developing type 2 diabetes by 32%, "in linear dose–response analyses, there was a 9% reduction in relative risk for each 12-month increase in lifetime duration of breastfeeding" (Chowdhury et al. 2015). Although, the authors noted that at least in part, this might have been related to the weight loss following breastfeeding (Chowdhury et al. 2015; Feng et al. 2018).

Breastfeeding also provides a significant public health benefit by increasing birth spacing. During the period of lactational amenorrhea the rate of pregnancy before six months of age was reduced to 2-3% (Duong 2012; Van der Wijden, Kleijnen, and Van den Berk 2003; Chowdhury et al. 2015). A review of six studies of osteoporosis found the studies were very heterogeneous and a narrative review concluded there was no apparent association between breastfeeding and maternal bone mineral density (Chowdhury et al. 2015). However a meta-analysis of twelve studies a few years later concluded that breastfeeding may well reduce the risk of osteoporotic fracture (Duan, Wang, and Jiang 2017). Reviews of the benefits of breastfeeding for infants and mothers compared to formula feeds are summarized in Table 2.1.

Table 2.1: Reviewed short- and long-term health benefits of breastfeeding

Infant health outcomes	Surgeon	Victora ^b	Lessen ^c	NHMRC ^d	Ipe
	General ^a				
Nonspecific gastrointestinal	++	++	++	+	++
infections					
Upper/lower respiratory tract		++	++		++
infections					
Otitis media	++	++	++		++
Cognitive development		++	+		
Type 1 diabetes mellitus		+	+		
SIDS	++		++	+	++
Necrotizing enterocolitis	++		++		
Asthma	+		+		+
Eczema	+		+		
Later overweight or obesity	+	+	+	++	+
Comorbidities of excess	+	+	+	+	
weight (type 2 diabetes,					
cardiovascular disease, heart					

compared to formula feeding for infants and mothers

disease, hypertension, high					
cholesterol)					
Maternal health outcomes					
Breast cancer prevention	+	++	+		+
Ovarian cancer prevention	+	+	+		+
Hypertension			+	+	
Diabetes		+	+	+	
Postpartum weight			+		
Postpartum depression			++		

Sources: ^a From Department of Health and Human Services Office of the Surgeon General (2011) (U.S. Department of Health and Human Services 2011); ^b From Victoria et al (Victora et al. 2016); ^c From Lessen and Kavanagh (Lessen and Kavanagh 2015); ^d From National Health and Medical Research Council (National Health and Medical Research Council 2012); ^e From Ip et al (Ip et al. 2007; Ip et al. 2009); + some evidences; ++ many evidences.

2.1.2. Breastfeeding definitions and assessment methods

There are several difficulties related to the interpretation of 'exclusive' breastfeeding studies as different definitions are often used in reports. The length of recall time may vary considerably. In some studies the feeding method is recorded contemporaneously, while in other studies it may be years later. Breastfeeding rates may be reported as incidence, point prevalence or period prevalence. 'Exclusive' breastfeeding is rarely defined in compliance with the strict definition from WHO, recall time, incidence, point prevalence or period prevalence; and thus, comparing results between studies and surveys is difficult (Binns et al. 2012; Flores et al. 2018; Inoue et al. 2012). Definitions that do not adhere to WHO's standard are commonly used in published reports, for example, 'exclusive' breastfeeding which allows small amounts of nonnutritious drinks such as water, tea and water-based drinks (Hummel et al. 2008; Hummel et al. 2014). This should be described as 'full' or 'predominant' breastfeeding. Several studies in the literature did not include definitions of breastfeeding or how it was applied when collecting 'exclusive' breastfeeding data (Finkelstein et al. 2013; Haile et al. 2016). Some reports measured 'exclusive' breastfeeding as a period prevalence. For instance, infants under six months of age or from 0 to 5 months. It is preferable to present data as point prevalence (that is, the rate of 'exclusive' breastfeeding at an exact point of time i.e. at three months or at six months). Breastfeeding data is often derived from cross-sectional studies rather than longitudinal cohort studies, and the reported values depended on the age composition of the samples and the length of recall (Musmar and Qanadeelu 2012; Bui et al. 2016; Joshi et al. 2014; Tuan et al. 2014). For example a report of six month breastfeeding rates of 50% could be a period prevalence or a point prevalence. This could be 100% at birth and 0% at six months, averaging 50%. Alternatively, it could be 50% all the way through the first six months. Therefore, it creates a discrepancy in results. Moreover, 'exclusive' breastfeeding should only be measured from birth. However, data may have been collected using the last 24-hours or 48-hours food recall in which it is reported as 'exclusive' breastfeeding if only breastmilk has been given (Binns et al. 2012; Joshi et al. 2014; Aris et al. 2015; Chamberlain et al. 2017; Tuan et al. 2014). These differences in definitions are important because of the impact of breastfeeding

on the development of the microbiome and its importance in the prevention of infections (Lee and Binns 2019; Chong, Bloomfield, and O'Sullivan 2018).

<u>Table 2.2</u> presents different rates of 'exclusive' breastfeeding in the Asia Pacific region summarized by Binns and Lee, in which a range of variation in definitions and measurements lead to discrepant results (Binns et al. 2012). Therefore, it is critical to consider the methodology in collecting breastfeeding data, especially for 'exclusive' breastfeeding (Binns and Lee 2014).

Country	WHO	UNICEF	WHO/UNICEF	Curtin
	Database	Database	Workshop 2007	Studies Asia
	EBF 6/12	EBF 6/12	EBF 6/12	EBF at 6/12
Australia	46	-	22	2
Cambodia	60	12	62	20
China	56	31	65	6
Indonesia	-	40	45	-
Japan	41	-	38	15
Korea	14	-	0	-
Laos	17	23	5	-
Malaysia	29	29	30	-
Mongolia	79	51	57	-
Myanmar	-	15	-	-
New Zealand	-	-	13	2

 Table 2.2: Reported rates of exclusive breastfeeding in the Asia Pacific region

Papua New	21-86	59	30	35
Guinea				
Philippines	34	34	33	-
Singapore	-	-	2	1
Thailand	4	15	-	-
Vietnam	12	15	12	1

Source: Reported breastfeeding in the Asia Pacific region (Binns et al. 2012); reported numbers in the table are breastfeeding proportions; EBF: Exclusive breastfeeding;

2.1.3. Global breastfeeding situation

The latest statistics by UNICEF on Infant and Young Child Feeding Indicators published in October 2019 stated that, globally, only two in five newborns were breastfed within one hour after birth (United Nations Children's Fund 2019). In 2016, the meta-analysis reported by Victoria et al from more than 90 publications and data sources worldwide found that the early breastfeeding rates were low at all levels of national income (Victora et al. 2016). In East Asia and the Pacific, the early initiation rate, within one hour of birth, was estimated to be the lowest among other regions, at 32%, in 2017(World Health Organization and United Nations Children's Fund 2018). Vietnam is one of the countries where early initiation rate has decreased from 44% (in 2005) to 26.5% (in 2017) (World Health Organization and United Nations Children's Fund 2018).

UNICEF also reported that the 'exclusive' breastfeeding rate of 0 to 5 months was 42% worldwide which was similar to the estimation of about 40% of infants 0 to 6 months

from the WHO (World Health Organization 2018b; United Nations Children's Fund 2019). As mentioned before, both organizations reported data on period prevalence instead of point prevalence. The 'exclusive' breastfeeding rate at 37% for low- and middle-income countries in the detailed meta-analysis was also collected as period prevalence for infants 0 to 5 months using 24-hour food recall (Victora et al. 2016).

The WHO has set a target of 'exclusive' breastfeeding rate of at least 50% globally (World Health Organization 2014). However, according to latest data of UNICEF published in 2019, for over a decade, 'exclusive' breastfeeding rates have increased gradually for most regions, especially East Asia and the Pacific region, with the prevalence of 'exclusive' breastfeeding between 2013-2018 only at 29% (United Nations Children's Fund 2019). Amongst countries in East Asia and the Pacific region which had the lowest rate of 'exclusive' breastfeeding, Vietnam's 'exclusive' breastfeeding rate was 24% (Vietnam 2013 Multiple Indicator Cluster Survey), lower than the region's rate (United Nations Children's Fund 2019). This reported rate however was increased slightly over years, from 15.7% in 1997 to 16.1% in 2006 and 17.0% in 2010 (United Nations Children's Fund 2019). The exclusive breastfeeding rates from 2000 to 2013 were significantly lower in urban compared to rural areas except the finding from Vietnam Demographic and Health Survey in 2002 (United Nations Children's Fund 2019). The rate of 'exclusive' breastfeeding at six months in Vietnam from Demographic and Health Survey data is measured from cross-sectional study and the result is dependent on the sample selected for interview and is higher than results using a strict definition which range 1% to 15% (see Table 2.2 by Binns and Lee 2012) (Binns et al. 2012). In low- and middle-income countries, 'exclusive'

breastfeeding rates are normally low due to the high prevalence of prelacteal feeding and formula feeding use which will be discussed in the next sections of this chapter.

The ever breastfeeding rates are reported to be as high as 90% or more for most regions, but this only describes the percentage of children received breastmilk or colostrum for at least one occasion (United Nations Children's Fund 2019). Detailed meta-analysis of available data worldwide indicated that most mothers initiated breastfeeding, except France, Spain, and the United States with the ever breastfeeding rates less than 80% (Victora et al. 2016). While the ever breastfeeding rates are usually high in most countries, mothers in low- and middle-income countries tend to breastfeed for longer when compared to high-income countries (United Nations Children's Fund 2019; Victora et al. 2016). Continued breastfeeding or 'any' breastfeeding at twelve months and longer, even to more than two years of age, has positive public health benefits. The WHO report stated that 70% of children aged 12 to 15 months and 44% of children aged 20 to 23 months were breastfeed (World Health Organization 2008a; United Nations Children's Fund 2019).

Vietnam, as a lower middle-income country, also has a high rate of ever breastfeeding (96.9%) and 65% of mothers continued breastfeeding at one year (United Nations Children's Fund 2019). However, rates of early breastfeeding initiation (26.5%) and continued breastfeeding to two years of age (21.8%) (see Table 2.3) are low in Vietnamese mothers (United Nations Children's Fund 2019). There have been several short-term studies of breastfeeding in Vietnam including trials and interventions (Bich, Long, and Hoa 2019; Granger 2018; Bui et al. 2016; Duong, Binns, and Lee 2004;

Duong, Lee, and Binns 2005; Hajeebhoy et al. 2013; Le et al. 2018; Lundberg and Ngoc Thu 2012; Lundberg and Trieu 2011; Mongensen and Frida 2009; Nguyen et al. 2013; Nguyen et al. 2011; Nguyen et al. 2016; Ramoo et al. 2014; Thu et al. 2012; Tuan et al. 2014). There is a need for long-term follow up studies to understand the factors associated with continued breastfeeding practices in Vietnam. Trials to maintain long-term breastfeeding should also be focused. Details on breastfeeding data by UNICEF region including Vietnam were summarized in <u>Table 2.3</u> (United Nations Children's Fund 2019).

Region	Early	Exclusive	Breast-	Breast-	Ever
	initiation of	breast-	feeding at	feeding at	breast-
	breastfeeding	feeding 0-5	1 year	2 years	feeding
	(%)	months (%)	(%)	(%)	(%)
Eastern and	65	55	87	51	96
Southern					
Africa					
West and	41	34	87	39	96
Central Africa					
Middle East	36	31	67	26	95
and North					
Africa					

 Table 2.3: Breastfeeding indicators by UNICEF region and Vietnam in 2018

South Asia	40	54	84	70	96
East Asia and	38	29	43	22	-
the Pacific					
Eastern Europe	57	33	64	30	-
and Central					
Asia					
Latin America	54	38	57	32	96
and Caribbean					
North America	-	35	15	12	74
Global	44	42	70	44	95
Vietnam	26.5	24	65.6	21.8	96.9

Source: UNICEF global databases: Infant and young child feeding, based on Multiple Indicator Cluster Surveys, Demographic and Health Surveys, and other nationally representative sources from 2013 to 2018 (United Nations Children's Fund 2019)

Indicator definitions used by UNICEF (United Nations Children's Fund 2019):

Early initiation of breastfeeding – Percentage of newborns put to the breast within one hour of birth: Children born in the last two years who were put to the breast within one hour of birth per total children born in the last two years

Exclusive breastfeeding 0 to 5 months – Percentage of infants 0 to 5 months of age who are fed exclusively with breast milk: Infants 0 to 5 months of age who received only breastmilk during the previous day per total infants 0 to 5 months.

Breastfeeding at one year – Percentage of children 12 to 15 months of age who are fed breastmilk: Children 12 to 15 months of age who received breast milk during the previous day per total children 12 to 15 months of age.

Breastfeeding at two years – Percentage of children 20 to 23 months of age who are fed breast milk: Children 20 to 23 months of age who received breast milk during the previous day per total children 20 to 23 months of age.

Ever breastfed – Percentage of newborns ever breastfed: Children born in the last two years who were ever breastfed per total children born in the last two years.

2.2. Infant illness and hospitalisation in relation to prelacteal feeds and early formula feeds

2.2.1. Prelacteal feeds

The WHO states that any fluid or feed such as infant formula, water, sugar-water, honey, tea, fruit juice, herbal drink provided for the newborns before the initiation of breastfeeding is a prelacteal feed (World Health Organization 2009). Similarly, Neville and Morton define "prelacteal feeds as any feeds given before the onset of lactogenesis II, which is the onset of copious breastmilk secretion that occurs within four days of birth" (Neville and Morton 2001). The WHO also emphasizes that giving even small amounts of these feeds to the infants can lead to infection due to a high risk of contamination (World Health Organization 2009). The action of giving prelacteal food directly causes lower rates of 'exclusive' breastfeeding by reducing breast stimulation and prolactin release and delaying lactogeneis II (World Health Organization 2008a; Fok et al. 2019). Prelacteal feeds are associated with the delays in breastfeeding initiation and establishment as well as a shorter overall duration of breastfeeding (Scott et al. 2006; Liu et al. 2013; Hossain et al. 1992; Ahmed, Rahman, and Alam 1996;

Perez-Escamilla et al. 1996). The importance of avoiding prelacteal feeds has been emphasised by WHO as they should only be given for specific medically diagnosis indications (World Health Organization 2018b, 2009; World Health Organization and United Nations Children's Fund 2003).

Despite all of the risks, high rates of prelacteal feeds are continued to be reported worldwide. In West Africa, prelacteal feeding of infant formula was reported in five different settings in Benin City, Nigeria in 1985, and the negative association between early onset of bottle feeding and breastfeeding duration was also mentioned (Isenalumhe and Oviawe 1987). Later, prelacteal feed had been reported with 60% in a prospective cohort study conducted in rural Egypt in 1992 (Hossain et al. 1992). The multilevel-analysis of data from the Demographic and Health Survey programme between 2010-2014 from 22 countries in sub-Sahara Africa (n= 95,348) calculated that the prevalence of prelacteal feeds was 32.2 % in which Côte d'Ivoire, Nigeria and Guinea were ranked the highest with 67%, 60.5% and 59.8% respectively (Berde and Ozcebe 2017). In Northeast Africa, about 58% of newborns were provided prelacteal food in Egypt (El-Gilany and Abdel-Hady 2014). Another meta-analysis of 28 studies conducted in Ethiopia between 2012 and 2016 showed the pooled prevalence of prelacteal feeds at 25.3% (95% CI 17.43-33.15) (Temesgen et al. 2018). Some studies reported the prelacteal rates as high as 75.8% in Ethiopia (Egata, Berhane, and Worku 2013; Mekuria and Edris 2015).

In Central American, the Epidemiology and Family Health Survey from Honduras in 1992 (n=2380) concluded that there was an association of milk and water-based prelacteal feeds with adverse breastfeeding outcomes (Perez-Escamilla et al. 1996).

Data from National Demographic and Health Surveys (DHS) of seven Latin American and Caribbean countries between 2005 and 2010 found that for every three children, one of them was given prelacteal food with the highest rate of 55.2% in Dominican Republic (Boccolini et al. 2015).

In Southern Asia, a community-based study in rural Bangladesh found that 77% of newborns (n=420) were given prelacteal feeds, and honey was the common prelacteal food (72%), reflecting the cultural beliefs of Islamic countries (Ahmed, Rahman, and Alam 1996). A cross-sectional study conducted in Bihar, India between 2012 and 2013 found that amongst 10,392 newborns, 26% of them received prelacteal feeds (Das et al. 2019). Other studies in India published in 2012 and in 2014 indicated that 88% and 40% of mothers respectively provided prelacteal feeds to their baby, reflecting regional cultural differences (Roy et al. 2014; Raina, Mengi, and Singh 2012). In the Maldives, 23% of babies were given prelacteal feeds in which 4.1% of infants received infant formula, 10.6% and 7.4% received honey and dates, respectively, as prelacteal ritual feeds (Raheem et al. 2014). Studies in Nepal found 30.5% to 56.6% of infants received prelacteal foods (Pries et al. 2016; Khanal, Lee, Karkee, et al. 2016). A prospective cohort study from Shiraz, Iran in 2014-2015 also found 65.4% of the participants received prelacteal feeds as their first feed, including 40.8% receiving a traditional ritual prelacteal food (Zarshenas et al. 2019). In Sichuan Province and the city of Chengdu in China, prospective cohort studies found that, respectively, only 6.8% and 24% of infants received breastmilk as their first food (Tang et al. 2013; Yu, Binns, and Lee 2016). A birth cohort with 951 infants from Changsha in Hunan Province, China, reported that, only 17.4% of newborns were given prelacteal foods, mostly infant formula, one of the lowest rates reported from China (Wu et al. 2019).

In Vietnam, the use of prelacteal feeds, predominantly infant formula, has been described in several studies (Hajeebhoy et al. 2014; Nguyen et al. 2013; United Nations Population Fund 2017). In many of these studies, the same data source from the 'Alive and Thrive' baseline household survey was used for the publications (Nguyen et al. 2013; Tuan et al. 2014; Nguyen et al. 2016). Data was collected in 2011 in eleven provinces of Vietnam with a total sample of 10,834 Vietnamese infants aged 0 to 23 months in which 6,068 children were under six months of age. A high rate of prelacteal feeding was reported with 73.3% of newborns being given prelacteal feeds with 53.5% given formula milk and water to 44.1% (Nguyen et al. 2013). The prevalence of prelacteal feeding decreased when the mothers have more confidence, knowledge, and beliefs about 'exclusive' breastfeeding; in specific, women who had misapprehensions about breastfeeding had a twofold risk of prelacteal feeding (Nguyen et al. 2013). Caesarean section was a further risk factor for prelacteal feeding compared to vaginal delivery (OR 2.94; 95% CI 2.39-3.61) or episiotomy (OR 1.36; 95% CI 1.17-1.58) (Nguyen et al. 2013). Although professional support during pregnancy and after delivery reduced the use of infant formula, family support after delivery increased the risk of giving water to newborns (Nguyen et al. 2013). This study also reported 21% of mothers intended to feed infant formula at birth and 67% of mothers bringing infant formula from home, or purchasing it at or near hospitals (Tuan et al. 2014). Another prospective cohort with 6,706 infants from Ho Chi Minh City and Dong Thap province found that the any formula milk rates were higher in urban compared to rural areas, especially at birth, with more than 90% of newborns in urban areas being fed formula milk compared to 25% in rural areas (Le et al. 2018).

2.2.2. Infant formula

Human milk substitutes have existed throughout human history. When the mothers could not breastfed their infants directly, wet nurses were hired to replace the source of human milk. The other sources were milk from other mammals, typically cow, sheep, and goat (Fomon 1993). "Infant formulas are specialised products designed for the dietary management of infants" (Guo and Ahmad 2014). Infant formula can be in liquid or powder form. In 1867, the first generation of infant formula based on cow milk and included other ingredients such as wheat, malt, and potassium bicarbonate was introduced (US Institute of Medicine 2004). Infant formula is prescribed as an alternative for human milk in some medical circumstances in which the mothers are temporarily unable to breastfeed (for example, untreated brucellosis, positive *Human Immunodeficiency Virus* (HIV), active *Herpes Simplex Virus*, active tuberculosis, active varicella, under cancer chemotherapy), or the babies are unable to receive breastmilk (such as allergy to breastmilk compositions, abnormal metabolism, preterm birth) (U.S. Department of Health & Human Services 2018; World Health Organization and United Nations Children's Fund 2003).

Other cow-milk-based types of formula addressing specific nutritional requirements have been constantly introduced to the market. This led to the success of animal milk feeding (US Institute of Medicine 2004). Depending on the special needs of different infants, or the marketing needs of commercial companies, extra elements including vegetable oils, minerals and vitamins (iron, calcium), taurine, nucleotides, arachidonic acid, docosahexaenoic acid, and probiotics have been added to the milk. Some additives, including fat blends, have been removed and the ratio of calcium and phosphorus has been adjusted. The composition has been modified in an attempt to make formula closer in composition of human milk and to enhance the infant health as well as to fulfil their special needs (US Institute of Medicine 2004). In the rare event that an infant becomes allergic to animal's milk proteins, non-milk-based formula is sometimes used. In 1929, for the first time, soya formula was commercially sold to the market, but until 1960s when soy protein was used, the milk free formula was more accepted (Abt and Garrison 1965). Soy milk formula now controls up to 40% of the United States formula sales as parents choose to feed their infants this to avoid cowmilk proteins (US Institute of Medicine 2004). However the rates of allergy to soy milk are higher than to cow milk, and the Australian National Health and Medical Research Council does not recommend soy milk for infants during the first twelve months, especially for preterm infants (National Health and Medical Research Council 2012). Even the best modern infant formula do not match the quality of protein in human milk and higher levels of protein are required to meet all nutritional requirements. Higher levels of protein increases the risk of obesity in formula fed infants (Koletzko et al. 2019).

Although the infant formula currently manufactured is an improvement on early formula, given the use of modern technology and the introduction of additional ingredients, breastmilk with living tissues is unique and cannot be replaced by any alternative or substitute (US Institute of Medicine 2004; Binns and Lee 2014). The unique composition of human milk is a key factor providing the formation of a healthy development of gastrointestinal microbiome which is associated with decreased risk of many diseases such as asthma, allergy, diabetes, depression, obesity and arthritis (Gilbert et al. 2018; Gaufin, Tobin, and Aldrovandi 2018; Chong, Bloomfield, and O'Sullivan 2018; Iozzo and Sanguinetti 2018; Stiemsma and Michels 2018). Within

the first year of the newborn, an estimated thousand or more species, colonise the gastrointestinal tract (Gilbert et al. 2018). Breastmilk also contains bacteria and prebiotics that promote the growth of those microbes. However, the establishment of a normal healthy microbiome is also disrupted by preterm birth, caesarean delivery and the use of antibiotics during the perinatal period (Chong, Bloomfield, and O'Sullivan 2018; Iozzo and Sanguinetti 2018; Stiemsma and Michels 2018).

As mentioned above, the use of infant formula, even one time only, means that by definitions, the infant can no longer be classified as 'exclusively' breastfed. The higher use of infant formula is, the lower 'exclusive' breastfeeding rate. A cost analysis of pediatric diseases (such as necrotizing enterocolitis, otitis media, gastroenteritis, hospitalisation for lower respiratory tract infection, atopic dermatitis, sudden infant death syndrome, childhood asthma, childhood leukemia, type 1 diabetes, and childhood obesity) in the United States estimated that US\$13 billion would be saved per year if 90% of American families could exclusively breastfeed for six months, together with the prevention of an extra 911 deaths, mostly in infants (US\$10.5 billion and 741 deaths at 80% compliance) (Bartick and Reinhold 2010). In 2014, while the infant formula industry globally made US\$44.8 billion, an estimation of US\$302 billion, representing 0.49% of the world's GNP, was charged to society (Rollins et al. 2016; Victora et al. 2016). Another comprehensive cost analysis compared the health outcomes and economic burdens between formula feeding and breastfeeding in the US, and it found that the number of excess deaths due to infant formula was about 3,340 cases per year, which was valued at US\$14.2 billion, and about 80% of the excess deaths were accounted for maternal health such as myocardial infarction, breast cancer, and diabetes (Bartick et al. 2017). Data on infant deaths from 1970 to 2011 of 46 lowand middle-income countries showed that infant formula increased infant mortality by 9.4 per 1000 births which was equal to 66,000 infant deaths in the 1980s at the peak of the infant formula debate (Anttila-Hughes et al. 2018). Despite the decline in health outcomes and the increase in breastfeeding policy and interventions, the infant formula market increased worldwide, in which from 2008 to 2013, the sales rapidly rised by 40.8 %, and it continued growing by 50% in 2018, with the largest consumption in East Asia, particularly China, Indonesia, Thailand and Vietnam (Baker et al. 2016). Likewise, the marketing report "Trends in the baby food and diaper markets around the world" from Nielsen 2015 mentioned the sale in baby formula was remarkable, with Latin America sale values grew by 37.3% and Africa and Middle East by 16% (Nielsen 2015). The largest consumer was Asia Pacific region contributing to 53% of the sale market (Nielsen 2015).

Epidemiology studies have reported high rates of early infant formula use during hospital stay after delivery. A prospective cohort study in Shiraz, Iran conducted in 2014-2015 found that 34.9% of newborns received formula during their hospital stay (Zarshenas et al. 2019). Another prospective cohort study in rural area of China reported that two in three newborns were given infant formula as their first feed (Tang et al. 2013). In Vietnam, data from a cross-sectional study with 10,681 mothers of children aged 0 to 23 months indicated that during the first three days after birth, infant formula was fed to 50% of newborns. The study also found a subsequent high rate of formula feeding after hospital discharge and early breastfeeding following with early formula feeding during hospital stay after birth (Nguyen et al. 2016).

In 1981, the World Health Assembly has adopted the International Code of Marketing of Breastmilk Substitutes ("the Code") in effort to control the marketing of formula in a way that undermined mothers' breastfeeding decisions (World Health Organization 1981). In the four decades that has passed since "the Code" was adopted, only 35 countries, out of 194 countries, have implemented "the Code" fully, while 58 countries have enacted no legal measures to enforce "the Code". Notably, the United States and the Republic of Korea have taken no action even in signing "the Code" (World Health Organization, United Nations Children's Fund, and International Baby Food Action network 2018). Global sales of breastmilk substitutes are still increasing, and despite "the Code", promotion of formula, often in subtle ways, remains widespread (Piwoz and Huffman 2015). Even in countries committed to "the Code", such as China, India and Vietnam, infant formula use continues to rise and new strategies for intervention are needed. These could include longer maternity leave, health promotion for mothers, more training about breastfeeding for health workers, and health system enhancement using the principles of the Baby Friendly Hospital Initiative (Robinson et al. 2018). In the few medical circumstances in which infant formula should be used, storage and preparation of formula must follow the guidelines from WHO and manufactures to minimise infection, especially in professional care settings involving in a large number of babies (World Health Organization and Food and Agriculture Organization 2007b; World Health Organization and Food and Agriculture Organization 2007a).

2.2.3. Infant illnesses and hospitalisation

In 2016, according to the WHO, there were 56.9 million deaths globally, over half (54%) of these belonged to the top ten causes (World Health Organization 2018d). While three of the leading deaths were caused by non-communicable diseases, namely

heart disease, stroke, and chronic obstructive pulmonary disease; lower respiratory infection was the most common communicable disease causing death, presenting in all income groups and causing three million deaths in 2016 (World Health Organization 2018d). The number of deaths by diarrhoeal diseases declined by nearly one million between 2000 and 2016, yet still claimed 1.4 million lives in 2016, the ninth rank in the top ten global death causes (World Health Organization 2018d). Importantly, poor hygiene in low- and lower-middle income countries exacerbates the negative impact of lower respiratory infection (ranked first place for low-income and third place for low-income and sixth place for lower-middle income countries) on death rates (World Health Organization 2018d).

Lower respiratory tract infection symptoms are defined as "at least one specific lower respiratory tract sign (fast or difficulty breathing, chest wall indrawing) and/or abnormal auscultatory findings (crackles/crepitations or bronchial breath sounds)" (Roth et al. 2008). Pneumonia, a common type of acute respiratory infection which affects the lungs, is the most common infectious cause of death among children (World Health Organization 2019). As defined by the WHO, "the passage of three or more loose or liquid stools diurnally, or more frequently than is normal for the individual" is considered as diarrhoea (World Health Organization 2017). By engendering dehydration and fluid loss, severe diarrhoea can increase the risks in young children, malnourished people, and people with impaired immune system (World Health Organization 2017).

Respiratory infection and diarrhoea are also two most common death causes for children younger than five years old, particularly in low- and middle-income countries (United Nations Children's Fund 2016; G. B. D. Mortality Collaborators 2017; Kyu et al. 2016). In 2012, a report by WHO mentioned that respiratory infection caused 570,000 deaths in under five-year-old children, while diarrhoea was responsible for the demises of 361,000 children (World Health Organization). WHO reports that pneumonia and diarrhoea altogether are the causes of more than two million children deaths each year and account for 29% of all child deaths internationally (World Health Organization 2013b). Pneumonia by itself ended more than 800,000 lives under the age of five in 2017, accounting for a quarter of all deaths of under five-year-old children all over the world (World Health Organization 2019), and diarrhoeal disease followed in second place. Each year, around 525,000 children under five die from diarrhoeal diseases, from approximately 1.7 billion cases in children (World Heatlh Organization 2017). Diarrhoeal diseases are an important contributing factor to malnutrition in children of less than five years old (World Heatlh Organization 2017). WHO and UNICEF are advocateing for actions against these two diseases to lower the under-five death rate. One of the most effective interventions mentioned by these organisations is 'exclusive' breastfeeding during the first six months in conjunction with being vaccinnated, handwashing, drinking water and receiving appropriate treatment using oral rehydration therapy (World Health Organization 2013b).

In Vietnam, the greatest proportion of deaths among children under five were attributable to pneumonia (10-14%) and diarrhoeal disease (5-9%) (United Nations Children's Fund 2016; Nhung et al. 2014). Respiratory diseases were responsible for

the majority of hospital admissions (37.7%) amongst 199,827 admission of children 0 to 17 years old from Ha Noi, finding from the inpatient electronic database of the National Children's Hospital from 2007 to 2014 (Nguyen et al. 2017). Respiratory disearses were also the major reason for hospital admission for children-under-five, with 45.8% contribution in under one year of age, 36.4% in the group of 1 to 4 years of age. However, for the age group 5 to 17 years old, digestive diseases (20.8%) were the main reason for hospitalisation of Ha Noi children (Nguyen et al. 2017).

A prospective cohort study of 1049 infants conducted in a rural area of Northern Vietnam in 2010-2012 with a six-month follow up, found that 8.8% and 4% of infants required hospital inpatient care due to pneumonia or diarrhoeal illness respectively (Hanieh et al. 2015). Results from the cross-sectional study (sourced from the 'Alive and Thrive' baseline household survey) of 6,068 children 0 to 5 months from eleven provinces in 2011 indicated that the prevalences of diarrhoea and acute respiratory infection during the last two weeks were 5.3% and 24.5% respectively (Hajeebhoy et al. 2014).

2.2.4. The association between feeding practices and infant health

There is an important link between infant feeding and hospital admission for infectious diseases including respiratory infection and diarrhoea (Hengstermann et al. 2010; Bahl et al. 2005; Oddy et al. 2008; Fisk et al. 2011; Raheem, Binns, and Chih 2017; Payne and Quigley 2017; Yamakawa et al. 2015). The situation in Vietnam is similar, and in 2011, a cross-sectional study conducted in eleven provinces by 'Alive and Thrive' with 6,068 infants from 0 to 5 months reported that early initiation and 'exclusive' breastfeeding were inversely associated with the prevalence of diarrhoea and acute

respiratory infection (Hajeebhoy et al. 2014). However, for infant health, this crosssectional study recalled the symptoms only in the past two weeks, while 'exclusive' breastfeeding was defined based on 24- hour food intake prior to the survey (Hajeebhoy et al. 2014). The literature suggests that the 24-hour recall of breastfeeding which is used by WHO and UNICEF may overestimate the prevalence of 'exclusive' breastfeeding since birth (Khanal, Lee, Scott, et al. 2016). Maternal recall of child illness is routinely used in epidemiological studies and is regarded as valid over long period of recall. In the study by Hajeebhoy et al, they used a much shorter recall of two weeks compared to longer studies in the literature (McCormick and Brooks-Gunn 1999; Perret et al. 2020).

In 2012, a prospective cohort study of 1049 infants from rural province of Northern Vietnam concluded that 'exclusive' breastfeeding at six weeks reduced the odds of inpatient admission for suspected pneumonia and diarrheal illnesses (Hanieh et al. 2015). However, this cohort was a part of a control trial in which the mothers received antenatal micronutrient supplementation during their pregnancy and the infants were only followed for six months (Hanieh et al. 2015). In Vietnam, the relationships among prelacteal and early formula feeding, infant illnesses and hospitalisation have not been investigated in detail. The present prospective cohort study, therefore, aimed to ascertain specifically the risk of hospitalisation, lower respiratory infection and diarrhoea within one year of birth for infants who were given prelacteal or early formula feed.

2.3. Breastfeeding and gestational diabetes mellitus

Gestational diabetes mellitus, which is defined as carbohydrate intolerance resulting in hyperglycemia with onset or first recognition during pregnancy, is one of the most common complications in pregnancy (World Health Organization 2013a; American College of Obstetricians and Gynecologists 2011). A review in 2016 revealed that the prevalence of GDM is increasing worldwide, with the highest prevalence at 12.9% (8.3-24.5%) in the Middle East and North Africa region, followed by Southeast Asia at 11.7% (8.1-18.3%) (Zhu and Zhang 2016). A literature review and meta-analysis concluded that the GDM prevalence in East and Southeast Asia was 10.1%, and Vietnam had the highest prevalence of 20.1% (Nguyen, Pham, Binns, et al. 2018).

The diagnostic criteria for GDM were firstly developed by O'Sullivan and Mahan more than 50 years ago (O'Sullivan and Mahan 1964). In 1965, the WHO published a report on diabetes mellitus, including diagnostic criteria for GDM (World Health Organization 1965). Based on new evidence about the risks of adverse pregnancy outcomes rather than the previous focus on cardiovascular disease in mothers, the criteria have been updated many times by different organisations (Knights et al. 1999; World Health Organization 1999, 2006, 2013a; International Association of Diabetes Pregnancy Study Groups Consensus Panel et al. 2010; American Diabetes Association 2004, 2010; American College of Obstetricians and Gynecologists 2011). However, due to its simplicity and accuracy, most recommended method for diagnosing GDM is the one-step approach, using the 75g oral glucose tolerance test, taken at 24 to 28 weeks of pregnancy (Rani and Begum 2016). Plasma glucose levels are measured at three time points, including fasting, one hour and two hours later. The latest and widely used diagnostic criteria were developed by the International Association of Diabetes and Pregnancy Study Groups, based on the results of the HAPO study with a sample size of 25,000 pregnant women (International Association of Diabetes Pregnancy Study Groups Consensus Panel et al. 2010). Since 2013, the WHO has advocated for criteria in which GDM is defined comprising of at least one value meeting the threshold: fasting plasma glucose \geq 5.1 mmol/L,1-h plasma glucose \geq 10.0 mmol/L, 2h plasma glucose \geq 8.5 mmol/L) (World Health Organization 2013a).

In addition to the general benefits of breastfeeding, women with GDM who breastfeed their infants have a lower risk of adverse health outcomes (Kim, Newton, and Knopp 2002; Taylor et al. 2005; Much et al. 2014; Gunderson 2014; Yasuhi et al. 2017; Corrado et al. 2017; Aune et al. 2014). Women with GDM who breastfed for at least three months had the lowest postpartum diabetes risk (Ziegler et al. 2012; Much et al. 2014; Gunderson 2014). Breastfeeding can also reduce the risk of neonatal hypoglycaemia and obesity for infants born from GDM women (Cordero et al. 2013; Yan et al. 2014). Similarly, results from a meta-analysis indicated that infants who were breastfed are less likely to develop type 2 diabetes later in life when compared to the non-breastfed babies (Horta, Loret de Mola, and Victora 2015).

Despite these benefits, studies have found that mothers with type 2 diabetes had shorter duration and lower rates of 'any' and 'exclusive' breastfeeding compared to those with GDM or without type 2 diabetes (Finkelstein et al. 2013; Oza-Frank, Chertok, and Bartley 2015; Taylor et al. 2005). GDM mothers also experienced more lactation difficulties including pain after caesarean section, breast engorgement, obstetric complications, and delayed onset of lactogenesis II (De Bortoli and Amir 2016; Gunderson 2007; Trout, Averbuch, and Barowski 2011; Taylor et al. 2005; Sudasinghe, Wijeyaratne, and Ginige 2018). Moreover, infants born from GDM mothers are at higher risk of having neonatal complications such as preterm birth, low birthweight, and being admitted to intensive care unit which results in delaying breastfeeding after birth (Cakmak and Kuguoglu 2007; Hallowell et al. 2016). Therefore, rates of 'exclusive' and 'predominant' breastfeeding are lower for mothers with GDM at hospital discharge (Chamberlain et al. 2017; Haile et al. 2016; Finkelstein et al. 2013). However, associations between GDM and breastfeeding rates at longer term after birth, and/or duration have been studied less often. Our systematic review found that rates of breastfeeding initiation, 'any' breastfeeding at discharge, or 'any' breastfeeding duration significantly were not associated with GDM. Conversely, 'exclusive/predominant' breastfeeding rates at discharge were lower, and 'exclusive/predominant' breastfeeding duration was shorter in women with GDM compared to those without. This study has suggested that mothers with GDM need extra supports and education for continuing breastfeeding. Results of this work, which is also the first objective of this thesis, has been published on the Asia Pacific Journal of Public Health in 2019, and are stated below:

Objective 1: To conduct a systematic literature review of gestational diabetes and breastfeeding outcomes.

Citation:

Nguyen, P. T. H., N. M. Pham, K. T. Chu, D. Van Duong, and D. Van Do. "Gestational Diabetes and Breastfeeding Outcomes: A Systematic Review." *Asia Pac* *J Public Health* (Mar 4 2019): 1010539519833497.

http://dx.doi.org/10.1177/1010539519833497.

Gestational Diabetes and Breastfeeding Outcomes: A Systematic Review

Asia Pacific Journal of Public Health I-16 © 2019 APJPH Article reuse guidelines: sagepub.com/journals-permissions DOI: 10.1177/1010539519833497 journals.sagepub.com/home/aph SAGE

Phung Thi Hoang Nguyen, MPH, BPH¹, Ngoc Minh Pham, PhD, MPH², Khac Tan Chu, MPH, MD³, Dat Van Duong, PhD, MPH⁴, and Dung Van Do, PhD, MD¹

Abstract

Studies of gestational diabetes mellitus in relation to breastfeeding are limited, while their findings are inconsistent. This systematic review was conducted to assess the associations between gestational diabetes and breastfeeding outcomes. An initial search of PubMed, Web of Science, and ProQuest identified 518 studies, and after applying the inclusion criteria, 16 studies were finally included in the review. Four studies reported that "exclusive/predominant/ full breastfeeding" rates at discharge were lower in mothers with gestational diabetes than in those without gestational diabetes, and 2 studies showed a shorter duration of "exclusive/predominant breastfeeding" in the former than in the latter. However, most studies found no apparent difference in the rate of "breastfeeding initiation", "any breastfeeding" duration, or "any breastfeeding" in hospital and at discharge between mothers with and without gestational diabetes. In summary, mothers with gestational diabetes were less likely to exclusively breastfeed their infants and may have a shorter breastfeeding duration than other mothers.

Keywords

breastfeeding, gestational diabetes, systematic review

Introduction

The prevalence of diabetes in general diabetes and gestational diabetes mellitus (GDM) are high and have been rising in the Asian Pacific region.^{1,2} On the other hand, the beneficial effects of breastfeeding have been widely documented, including a lifetime reduction in the incidence of metabolic syndrome for children and mothers.^{3,4} A systematic review by the World Health Organization (WHO) found that breastfed infants were 35% less likely to develop subsequent type

Corresponding Author:

Phung Thi Hoang Nguyen, University of Medicine and Pharmacy at Ho Chi Minh City, 217 Hong Bang Street, District 5, Ho Chi Minh City 700000, Vietnam.

Email: nthphungytcc@ump.edu.vn

¹University of Medicine and Pharmacy at Ho Chi Minh City, Ho Chi Minh City, Vietnam

²Thai Nguyen University of Medicine and Pharmacy, Thai Nguyen, Vietnam

³Hai Phong University of Medicine and Pharmacy, Hai Phong, Vietnam

⁴United Nations Population Fund, Ha Noi, Vietnam

2 diabetes, while a further systematic review estimated the reduction to be 32% as compared with their non-breastfed counterparts.^{5,6} Women with GDM who breastfed for at least 3 months had the lowest postpartum diabetes risk.^{7,8} However, previous studies have suggested that breastfeeding outcomes may be worse (shorter duration and less likely to be exclusively breastfed) in mothers with GDM compared with mothers without GDM.⁹⁻¹⁷ The high rates of obesity and obstetric complications among women with GDM may account for some of the lactation difficulties.^{9,18} Moreover, infants born to mothers with GDM are more likely to be delivered by cesarean, preterm birth, and suffer from low birth weight or macrosomia, and subsequent intensive care. As a result, breastfeeding rates in mothers with GDM are lower than those without GDM.^{19,20}

Previous reviews have mainly considered breastfeeding as the exposure or a moderator of the associations and breastfeeding per se and maternal factors with resultant obesity and type 2 diabetes.^{7-9,18,21-23} Two recent reviews addressed either the need for supportive breastfeeding practices for mothers with type 1 and type 2 diabetes²⁴ and mothers with GDM who had delayed onset of lactogenesis II (72 hours postpartum).^{24,25} Few studies have specifically investigated the association between GDM and breastfeeding patterns. The purpose of this systematic review was to evaluate the association between GDM and breastfeeding at discharge and breastfeeding duration, namely, "any breastfeeding", "predominant breastfeeding", and "exclusive breastfeeding".

Methods

Search Strategy

We conducted a systematic literature search of PubMed, Web of Science, and ProQuest for observational studies that assessed the association between GDM and breastfeeding outcomes, following the Preferred Reporting Items for Systematic Reviews and Meta-Analyses (PRISMA) guidelines.²⁶ The following MeSH terms and key words were used: "breast feeding", "breast-feeding", "breast-feeding", "lactation", "lactating", and "gestational diabetes", "gestational diabetic", "diabetes in pregnancy", and abstracts and/or full texts published in English, without restriction of publication date.

Selection Criteria

Identified titles and abstracts were initially screened by 2 assessors after removal of duplicates. Relevant full-text articles were then independently evaluated. Original studies that reported data on breastfeeding by mothers with and without GDM were included. Studies were excluded if they did not compare breastfeeding outcomes between mothers with and without GDM, had small sample sizes (n < 100), or were classified as qualitative reports, review articles, intervention studies, conference and meeting abstracts, or comments.

Quality Assessment

The methodological quality of studies was assessed using a recently developed checklist,²⁷ which was derived from the criteria of Strengthening the Reporting of Observational Studies in Epidemiology (STROBE),²⁸ and another checklist proposed by Tooth et al.²⁹ This checklist has a score between 0 and 18, and it is classified as high (score >14), medium (score >11 and <14), or low (score <11). It contains 9 criteria, namely, design of the study, percentage of loss to follow-up, sample size, description of recruitment period, participant selection, measurements of exposures and outcomes, proper statistical analysis with confounding adjustment, and reporting of key results.

Definitions

To promote the benefits of breastfeeding, the WHO has recommended infants be breastfed within 1 hour after birth (early initiation of breastfeeding) and then exclusively breastfeed for the first 6 months.³⁰ Exclusive breastfeeding is defined as "breastfeeding while giving no other food or liquid, not even water, with the exception of drops or syrups consisting of vitamins, mineral supplements, or medicines". Predominant breastfeeding is defined as "babies receiving breast milk (including milk expressed or from a wet nurse) as the predominant source of nourishment with some types of liquids (water and water-based drinks, fruit juice), ritual fluids, and oral rehydration salts, drops, or syrups (vitamins, minerals, medicines) but not anything else (in particular, nonhuman milk, food-based fluids)". Any breastfeeding is considered when "a child has received breast milk (direct from the breast or expressed) with or without other drink, formula, or other infant food".³⁰

GDM is impaired carbohydrate tolerance that results in hyperglycemia of variable severity with onset or first recognition during pregnancy.³¹ The diagnostic criteria for GDM were first published by WHO in 1965 and have been updated several times.³²⁻³⁸ The commonly used diagnostic test for GDM involves a 75-g oral glucose tolerance test done at 24 to 28 weeks of pregnancy, following the guidelines developed by WHO, the International Association of Diabetes Pregnancy Study Groups, and American Diabetes Association.^{34,37,38}

Ethics Approval

The ethical review of this study was not required because it solely used data published in journals and books.

Results

The initial database search in December 2017 yielded 891 articles. After the removal of 373 duplicate records and 467 irrelevant studies, 51 articles remained. Thirty-five studies that reported unsuitable or irrelevant data (eg, monitoring glucose blood levels during lactation period, breast-feeding interventions for mothers with GDM) were thereafter excluded (Figure 1). Finally, 16 articles remained for further assessment. Table 1 presents characteristics and the quality assessment of the included studies according to geographical location (Asia, Europe, United States of America, and Australia) and study design (cohort and cross-sectional studies). Table 2 shows specific information about breastfeeding assessment and statistical results for each study of breastfeeding in relation to GDM. Table 3 summarizes the association between GDM and breastfeeding outcomes.

Characteristics of the Studies

There were 16 eligible articles, with the earliest reported study being conducted in 1985.³⁹ It is noteworthy that 6 were not designed to evaluate the effect of GDM on breastfeeding, but rather to consider breastfeeding as an effect modifier or a confounder of associations between other factors (eg, postpartum weight retention, child obesity, and chronic conditions) and GDM³⁹⁻⁴⁴ (Table 1). Eleven studies were undertaken in the United States, 1 in Canada, 1 in Australia, 2 in Europe, and 2 in Asia. Of the 16 articles, 15 were assessed to be of medium quality (11-14 score), and one as low quality (<11 score; Table 1). Different methods were used to collect the data. For example, in the largest study, from Ohio, data were extracted from birth certificates, which contains the question, "Is the infant being breastfed at discharge?"¹⁰ This dataset was collected over 6 years at various locations.

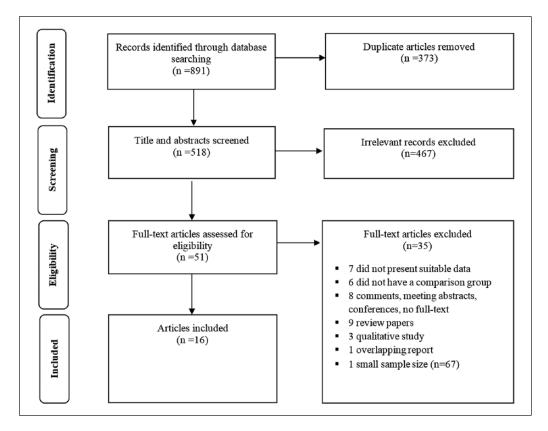


Figure 1. PRISMA (Preferred Reporting Items for Systematic Reviews and Meta-Analyses) systematic search flow chart.

Several subgroups of diabetes were also categorized to compare breastfeeding outcomes such as women with prepregnancy diabetes, GDM, and infants born with and without family history of diabetes. Therefore, the sample sizes were recalculated for 4 studies, using only 2 groups, mother with and without GDM (Table 1). In some studies, participants were selected based on the availability of information on both exposure and outcome from medical records. This could lead to the variations in the reported proportions of GDM within certain studies; for example, in Germany, the GDM proportion varied from 8.7% to 32.8%.^{11,45} Hence, the GDM data presented in Table 1 are by proportion rather than prevalence.

Breastfeeding Assessment and the Impact of GDM

It is noted that several different breastfeeding definitions and categories were used to assess breastfeeding outcomes. For studies where the primary aim was not to examine the effect of GDM on breastfeeding, data on GDM and breastfeeding were extracted and/or calculated, then included in the findings (Tables 2 and 3).^{39,42} Likewise, information on multivariable analysis or confound-ing factors of the association between GDM and breastfeeding was not included in Table 2.³⁹⁻⁴⁴

Five studies had breastfeeding outcomes measured at discharge^{10,13,46-48} (Tables 2 and 3). The results showed that "exclusive breastfeeding" at discharge was lower than in mothers with GDM in the 4 studies where the data were reported. However, the rates of "any breastfeeding" were similar between mothers with and without GDM. In the studies with long-term follow-up, "any breastfeeding" duration was measured as a continuous variable in 4 studies.^{11,44,45,49} Another 7

Reference	Study Aim	Location	Study Design	Conducted Year	Sample Size	GDM Diagnosis Method	GDM Proportion	Quality Score
Veena et al ⁴³	To examine whether longer duration of breastfeeding and later introduction of complementary foods are associated with lower glucose concentrations and insulin resistance in Indian children	India	Prospective cohort	1997-2007	518	Test: 100-g 3-hour OGTT at 30 \pm 2 weeks with \geq 2 plasma glucose concentrations fasting \geq 5.3, 1-hour \geq 10.0, 2-hour \geq 8.7, 3-hour \geq 7.8 mmol/L	5.9%	12
Aris et al ⁴⁰	To examine the association between infant milk Singapore feeding and postnatal growth from birth to 36 months in the offspring of mothers with GDM	Singapore	Prospective cohort	2009-2010	1016	75-g 2-hour OGTT at 26 to 28 weeks of gestation, WHO criteria fasting or 2-hour plasma glucose >7.0 or 7.8 mmol/L, respectively	17.8%	<u>+</u>
Hummel et al ⁴⁵	To document breastfeeding habits of women with GDM and to identify factors associated with BF habits	Germany	Prospective cohort	1989-2000	784	Not mentioned	32.8%	12
Hummel et al ^{! I}	To assess the association between family history of diabetes and infant feeding patterns	USA, Germany, Sweden, and Finland	Prospective cohort	2004-2011	6270ª	Not mentioned	USA 6.1%, Finland 11.9%, Germany 8.7%, and Sweden 2.8%	12
Gunderson et al ³⁹	To assess the association between lactation duration and incidence of metabolic syndrome among women of reproductive age	Four geographic areas of USA	Prospective cohort	1985-2006	704	75-g 2-hour OGTT fasting, 2-hour glucose levels, medical history, and self-report	.11.9%	4
Wallenborn et al ⁵⁶	To investigate the direct effect of GDM on breastfeeding duration and the indirect effect of GDM on breastfeeding duration through perceived benefits of breastfeeding	USA	Prospective cohort	2005-2007	4444	Self-reported	7.0%	<u>4</u>
Weisband et al ⁴⁴	To assess the associations between GDM and exclusive breastfeeding intentions, hospital supplementation, and breastfeeding duration, including whether hospital supplementation mediates the association between exclusive breastfeeding intentions and breastfeeding duration	USA	Prospective cohort	2005-2007	2299	Self-reported	7.0%	12
Kachoria and Oza-Frank ¹³	To examine breastfeeding trends at discharge from 2006 to 2011 by diabetes status and to determine associations between diabetes status and breastfeeding	Ohio, USA	Cross-sectional study	2006-2011	792730ª	Birth certificate	5.3%	12

Table 1. Characteristics of the Included Studies.

(continued)

continued)
-
Table

Study Aim Location Study Design		Study Desi	ß	Conducted Year	Sample Size	GDM Diagnosis Method	GDM Proportion	Quality Score
To examine prevalence of and associations between breastfeeding initiation and continuation by maternal diabetes status an reasons for not initiating and/or continuing breastfeeding by maternal diabetes	nd associations ciation and diabetes status and ind/or continuing diabetes	37 states of USA	Cross-sectional study	2009-2011	71354ª	Self-reported	8.8%	<u>4</u>
To examine the association between breastfeeding duration stratified by GDM status and the prevalence of obesity in offspring	Ω Σ	Los Angeles, USA	Cross-sectional study	2011	2287	Self-reported	10.1%	=
To examine breastfeeding patterns during 12 months postpartum by GDM	ing 12	Ohio, USA	Cross-sectional study	2011-2012	432	Medical record	7.9%	4
To examine the association between GDM and exclusive breastfeeding at hospital discharge	OM and charge	USA	Cross-sectional study	2005-2007	2038	Self-reported	5.8%	01
To determine changes in the prevalence of hospital breastfeeding experiences between 2004 and 2008, and 2009 and 2011 among women with GDM and women without diabetes	f een ng	I6 states and New York City, USA	Cross-sectional study	2004-2011	157187	Self-reported	8.8%	<u>+</u>
To assess interplay among 4 factors, maternal obesity, excessive gestational weight gain, GDM, and breastfeeding, and their independent contributions to childhood overweight	la	South California, USA	Retrospective cohort	2011	15710	50-g 1-hour OGTT plasma glucose ≥11.1 mmol/L or 100 g or 75 g; OGTT: having at least 2 plasma glucose values: fasting ≥5.3; 1-hour ≥10.0; 2-hour ≥6, and 3-hour ≥7.8mmol/L	1.0%	=
To explore intention to breastfeed and breastfeeding rates in hospital and on discharge in women with pregestational diabetes or GDM, or no diabetes		Canada	Retrospective cohort	2008-2010	24582ª	Medical record	5.3%	13
To investigate rates of "any" and "predominant" breastfeeding in hospital among Indigenous and non-Indigenous women with and without GDM		Australia	Retrospective cohort	2007-2010	8512	Medical record	7.3%	7

Abbreviations: GDM, gestational diabetes mellitus; OGTT, oral glucose tolerance test; WHO, World Health Organization. "Sample size recalculated with only 2 groups of GDM and women without GDM.

	D					
Reference	Breastfeeding Assessment	Definition of Exclusive Breastfeeding	Breastfeeding Measured	Other Variables Adjusted	Main Findings	Other Comments
Veena et al ⁴³	BF initiation Any BF duration (<3 months, 3-5, 6-8, 9-11, 12-17, ≥18 months)	Not applicable	At I, 2, 3 years	Not applicable	All were breastfed Mothers with GDM any breastfed longer than mothers without GDM, albeit there was no significant difference (P = .05)	
Aris et al ⁴⁰	Exclusive/predominant BF duration (no BF, full BF <4 , ≥ 4 months) Any BF duration (no BF, BF <4 month, ≥ 4 months)	WHO guidelines	At 3, 6, 9, 12 months	Not applicable	No differences in any BF (P = .352) and exclusive/ predominant BF (P = .061)	BF included directly or expressed
Hummel et al ⁴⁵	Ever BF Full BF duration Any BF duration	Exclusive BF included small amounts of nonnutritious drinks such as tea, water and water-based drinks, and nutritional supplements	At 9 months, 2 years	Age, parity, gestational age, year of birth	Fewer children of mother with GDM were ever breastfed ($p < .0001$) Duration of BF significantly differed between GDM and without GDM (HR = 1.4; P < .05 for full BF; HR = 1.5; P < .0001 for any BF)	Full-text was in German GDM treatment independently correlated with reduced BF duration (HR 1.7 ; $P < .001$), shorter in insulin-dependent than in diet-controlled
Hummel et al ¹¹	BF initiation Age of any BF Age of exclusive BF	Exclusive BF included small amounts of nonnutritious drinks such as tea, water and water-based drinks, and nutritional supplements	Diary was given from birth and reviewed at 3, 6, 9, 12, 18, 24 months	Mother's smoking, BMI, gestational weight gain, child gender, age, birch order, country, education, mode of birth, gestational age, Apgar, birch weight	No difference in initiation, and any BF duration Association between age at exclusive BF end and GDM (HR = 1.13; 95% CI = 1.01-1.26)	BF included own and banked breast milk Father/sibling with type 1 diabetes could affect BF Country-specific analyzed revealed differences, Sweden showing the strongest, Finland showing no association
Gunderson et al ³⁹	Time-dependent lactation (0-1, >1-5, 6-9, >9 months)	Not applicable	7, 10, 15, 20 years	Not applicable	No difference in any BF ^a	
Wallenborn et al ⁵⁶	Any BF duration (no BF, <6, ≫6 months)	Not applicable	3 times over I year postpartum	Marital status, race, education, income, insurance, age, and prepregnancy BMI	GDM was not associated with any breastfeeding duration (<i>P</i> = .398)	GDM did not have an indirect effect on BF duration through perceived benefits of breastfeeding
						(continued)

Table 2. Assessment of Breastfeeding Outcomes and Their Associations With Gestational Diabetes Mellitus.

Reference	Breastfeeding Assessment	Definition of Exclusive Breastfeeding	Breastfeeding Measured	Other Variables Adjusted	Main Findings	Other Comments
Weisband et al ⁴⁴	Any BF duration	Not applicable	10 times over 1 year postpartum	Not applicable	Any BF duration was shorter for GDM compared with women without GDM (21.4 vs 24.6 weeks, $P = .04$)	GDM was associated with lower the intention to exclusively breastfeed and more likely to supplement compared with without GDM
Kachoria and Oza-Frank ¹³	Any BF at discharge	Not applicable	At discharge	Gestational age, BMI, education, marital status, mode of birth, parity, NICU, Medicare, nutrition program participation during pregnancy, prenatal care index, race	Any BF rates were frequently highest in GDM, and lowest in prepregnancy diabetes women, but 1% difference between mother with and without GDM was not clinically considered	2006 to 2011, a significant, increasing trend of BF ($P <$.0001) existed among women with GDM (63% to 70%) and without GDM (62% to 69%)
Oza-Frank et al ¹⁵	BF initiation BF continuation (<2, ≥2 months)	Not applicable	At 2 to 4 months	Age, race, marital status, BMI, education, previous live births, preterm birth, intention to become pregnant, smoking, participation in the Special Supplemental Nutrition Program, insurance at delivery, NICU, discussed BF with a health care worker, mode of birth	Breastfeeding initiation was similar among GDM and no diabetes women (80.8% vs 82.2%, a OR = 0.93 [$95%Cl = 0.81-1.06]), but anybreastfeeding continuationwas lower among GDM(65.7\% vs 68.8\%; P = .01;a OR = 0.89 [95\% Cl =0.79-1.00])$	Data from 37 states (including Ohio), during 2009-2011 Brincluded breastfeed or pumped Current smoking was a significant effect modifier for initiation, not for continuation
Shearrer et al ⁴²	Any BF duration (no BF, I day <3 months, 3 to <6, 6-12, \ge 12 months)	WHO guidelines	Recalled at 2 to 4 years	Not applicable	No difference in any BF duration ^a	

(continued)

Table 2. (continued)

Reference	Breastfeeding Assessment	Definition of Exclusive Breastfeeding	Breastfeeding Measured	Other Variables Adjusted	Main Findings	Other Comments
Oza-Frank et al ⁴⁹	BF Initiation Any BF duration	Not applicable	At 12 months	Age, insurance, parity, race, education	GDM initiated BF (97.1% vs 98.0%, respectively), feeding at-the-breast (93.9% vs 96.7%), and pumping (90.9% vs 91.4%) as often as without GDM Mean durations of any BF and pumping did not differ by GDM mot differ by GDM engaged in at-the-breast feeding for fewer days than without GDM (152.2 \pm 13.6, days, P < .05), but not significant after adjustment Women with GDM initiated pumping significantly sconer than women without GDM	Breast milk intake directly from breast and pumped, not considering stored breast milk Women stating an intention to exclusively bottle feed (n = 303) were excluded
Haile et al ⁴⁷	Exclusive BF at discharge	Not mentioned	At I month	Age, marital status, race, education, income, BMI, gestational weight gain, prenatal smoking, NICU, intention to exclusive BF, GDM history	Exclusive BF were lower among women with GDM (aOR = 0.59, 95% CI = 0.39-0.92) Exclusive BF at discharge was 62.2% among GDM, compared with 75-4% of women without GDM	2003-2004 American Diabetes Association criteria of either 3-hour, 100 g OGTT or 2-hour, 75 g OGTT were used at the moment
Oza-Frank and Gunderson⁴8	Any BF in hospital Feeding only braast milk in hospital (predominant breastfeeding according WHO definition)	Not mentioned	At discharge	Maternal age, race, maternal education, Medicaid, prepregnancy BMI, parity, mode of birth, gestational age, intended pregnancy, intended pregnancy, multiples, year multiples, year	Any BF in hospital was similar between GDM and women without GDM, a.OR = 0.93 (95% CI = 0.82-1.04) Women with GDM were less likely to report feeding only breast mik (predominant BF) in the hospital (a.OR = 0.73, 95% CI = 0.65-0.82), with restricted to women who reported ever breastfeeding	Not include pumped breast milk Rate of early initiation was lower in women with GDM (aOR = 0.83, 95% CI = 0.73-0.94)

Table 2. (continued)

(continued)

Reference	Breastfeeding Assessment	Definition of Exclusive Breastfeeding	Breastfeeding Measured	Other Variables Adjusted	Main Findings	Other Comments
Bider-Canfield ⁴¹	Never breastfed Any BF (<6, ≫6 months)	Not applicable	4 weeks, 2, 4, 6, 9, and 12 months	Not applicable	Mothers with GDM had similar BF initiation rates compared with mothers without GDM No difference in rates of any BF ≥6 months	
Finkelstein et al ¹⁰	Intention to breastfed Exclusive BF in hospital Exclusive BF at discharge	Not mentioned	At discharge	Age, income, education, area of residence, parity, first trimester visit, antenatal classes, health care provider and small for gestational age, mode of birth, NICU	Intention to BF of GDM similar to women without (aOR = 0.98, 95% CI = 0.78.1.22) Exclusive BF in hospital of GDM less than without GDM (aOR = 0.77; 95% CI = 0.68-0.87) Exclusive BF at discharge of GDM less than without GDM (aOR = 0.75; 95% CI = 0.66-0.85)	Women with insulin-treat GDM were less likely to intend to BF, exclusive BF than others
Chamberlain et al ⁴⁶	Any BF in hospital Predominant BF in hospital	WHO guidelines	At discharge	Country of birth, Indigenous status, remoteness, age, parity, antenatal visits, smoking in pregnancy, complications, induction of labor, mode of birth, gestation, birth weight, admission to special care nursery. BMI, diabetes treatment	More than 90% women reported any BF at discharge, with no different by GDM status Any BF significant increased over time ($P < .0001$), but women with GDM were less likely to predominantly BF (OR = 0.32, 95% CI = 0.27-0.38)	Lower rates among Indigenous women compared with non-Indigenous; and having a cesarean or preterm

Abbreviations: aOR, adjusted odds ratio; BF, breastfeeding; BMI, body mass index; CI, confidence interval; GDM, gestational diabetes mellitus; HR, hazard ratio; NICU, neonatal intensive care unit; OR, odds ratio; WHO, World Health Organization. *Self-calculation.

Table 2. (continued)

Breastfeeding Outcome	Association	References
Rate of exclusive/predominant breastfeeding at discharge	Lower rate in women with GDM	10, 46-48
Rate of any breastfeeding at discharge	No difference	13, 46, 48
Exclusive/full/predominant breastfeeding	No difference	40
duration (including category and continuous results)	Shorter duration in women with GDM	11, 45
Any breastfeeding duration (including	No difference	11, 39-43, 49, 56
category and continuous results)	Shorter duration in women with GDM	15, 44, 45
Rate of breastfeeding initiation (ever	No difference	11, 15, 41, 43, 49
breastfeeding)	Lower rate in women with GDM	45

Table 3. Summary of Associations Between GDM and Breastfeeding.	Table 3.	Summary	of Associations	Between	GDM	and	Breastfeeding.
---	----------	---------	-----------------	---------	-----	-----	----------------

Abbreviation: GDM, gestational diabetes mellitus.

studies categorized "any breastfeeding" duration but used different categories (Table 2). Exclusive breastfeeding duration was found to be shorter in women with GDM. A larger number of studies indicate that GDM was not associated with "any breastfeeding" duration (Tables 2 and 3).

Considering large-scale studies, the study from Ohio, United States (n = 792,730), concluded that mothers with GDM and without GDM had "any breastfeeding" rates at discharge similar to the national breastfeeding rates.^{13,50} In this study, the rates of breastfeeding at discharge overall increased over the period of the study, 2006 to 2011. However, the rates of "any breastfeeding" were slightly higher in women with GDM, but the difference of only 1% is not clinically important. For rates of any breastfeeding were 63% and 62% in 2006 for GDM and without GDM, respectively, increasing to 70% and 69% in 2011.¹³ Similarly, another study from the United States (n = 157,187) found that "any breastfeeding" rates in hospital were not different between mothers with GDM and those without. However the "feeding only breastmilk" (ie, "predominant breastfeeding" in the WHO categorization) rate was lower than in the mothers with GDM.⁴⁸ In another study covering 37 states of the United States (n = 71,354), the initiation rates were similar between mothers with and without GDM, but the mothers with GDM tended to cease breastfeeding earlier (65.7% vs 68.8% at 2 months postpartum, respectively).¹⁵ A Canadian retrospective cohort (n = 24,582) showed no difference in "any breastfeeding" rates, but the "exclusive breastfeeding" rate at discharge was lower than in mothers with GDM.¹⁰

A wide range of variables were considered as confounding factors of the associations between GDM and breastfeeding outcomes from studies included in the present review. They were demographic characteristics (maternal age, marital status, race, education, income, and residence), mother- and infant-related factors (prepregnancy body mass index, parity, gestational age, gestational weight gain, delivery mode, Apgar score, child's gender, birth weight, and infant admission to the intensive care unit), care of the mother during pregnancy, and delivery (first trimester visit, antenatal classes, and health care provider; Table 2).

Discussion

Despite 5 decades of recognizing and researching, most aspects of GDM screening, diagnosis, management, and follow-up remain controversial.⁵¹⁻⁵³ This lack of consensus causes challenges in addressing the prevalence, complications, prenatal treatment efficacy, and postpartum GDM monitoring. Moreover, although global criteria have been applied in some countries, it remains barriers from health care providers, health system, and client-related determinants to implement guidelines.^{54,55} Especially, in low-resource setting such as Asian developing countries, the

feasibility, accessibility, and acceptability of GDM screening and management becomes more challenging. Therefore, it was suggested that local modifications should been implemented.⁵² As a result, it becomes difficult to compare results between studies.

This review of epidemiological evidence indicates that mothers with GDM had lower rates of "exclusive/predominant breastfeeding" at discharge, and duration of "exclusive/predominant/ full breastfeeding" was shorter, compared with mothers without this condition. There was no difference in the rates of "any breastfeeding" at discharge, or "any breastfeeding" duration between mothers with and without GDM (Table 3). While relative risks indicated some negatively and positively significant differences for breastfeeding initiation in mothers with GDM, the association was not strong.^{11,15,41,43,45,49}

While most studies had large sample sizes, the study quality was of concern related to the assessment of exposures (Table 1). For example, GDM proportion was highest in Finland (11.9%) but lowest in Sweden (2.8%), although these countries are in the same geographical location.¹¹ Similarly, studies conducted in the United States within the same period of time showed that GDM proportion varied from 5.3% to 11.9%.^{11,13,15,39,41,42,44,47,48,56} More than half of studies relied on self-reported GDM status or included no information on diagnostic criteria.^{11,15,39,42,44,45,47,48,56} Differences in diagnostic criteria including timing of test, 1-/2-step testing, glucose load, threshold glucose values were mentioned in previous reviews where at least 6 criteria of GDM were reported.^{22,52,57} In addition, a recent study in Spain showed the association between maternal glucose tolerance and exclusive breastfeeding cessation, but mildly impaired glucose tolerance was used for exposure definition instead of GDM definition.¹⁴

As with GDM, breastfeeding outcomes were assessed differently, which could lead to discrepant results (Table 2). For instance, exclusive breastfeeding refers that infants receive solely breast milk, whereas some studies in our review accounted also for small amounts of nonnutritious drinks (eg, tea, water and water-based drinks, and nutritional supplements).^{11,45} Other studies applied the WHO definition, although some data may have been collected using the past 24 hours as a measure of since birth.^{40,46,58} The variation of follow-up period also makes it difficult to compare data among studies. It is conceivable that the accuracy of recalled data on breastfeeding is questionable after 1 to 2 years.^{15,39,42,43,45} Additionally, breast milk intake was also defined in different ways, such as direct and expressed, own breast milk, or stored/banked breast milk.^{11,15,40,49} However, the effect of GDM on breastfeeding abilities could not be correctly evaluated because banked breast milk may come from other mothers.

A wide range of factors that commonly occur in women with GDM may independently contribute to poor lactating outcomes. Prepregnancy obesity has been suggested to preclude breast development during pregnancy, delay the onset of lactogenesis, and cause improper positioning and latching as well as early breastfeeding cessation.^{9,18,21,23,59} Delivery services may affect the association between GDM and breastfeeding outcomes. Indeed, the use of formula has been associated with cesarean, obstetric and neonatal complications, lengthy separation between infants and mothers, and management of neonatal hypoglycemia.^{9,22,25,60,61} In Sweden, for instance, infants of mothers with GDM tend to be provided with formula to avoid hypoglycemia, while banked breast milk was commonly given to mothers without breastfeeding abilities in Finland.¹¹

The assessed studies have limitations and should be interpreted with caution. First, included studies are restricted to English language only. Therefore, relevant articles in other languages (if any) could not be analyzed. Second, the majority of the studies relied on self-reported data on GDM and/or recalled information on lactation. Third, the findings may be subject to bias due to lack or inadequacy of adjustment for confounding in the included studies. Fourth, variation in the definition of breastfeeding outcome and follow-up periods in the reviewed studies may have led to disparate results. A formal meta-analysis was not possible due to lack of homogeneity regarding the methodology, definitions, and measurement criteria used to ascertain the association

between GDM and breastfeeding outcomes. Finally, the relevant, reviewed studies predominantly involved Western nations as data from developing countries are limited, inaccessible, or nonexistent.

Given the insufficiency of the evidence on the association between GDM and breastfeeding outcomes in this review, it is important to conduct further prospective studies using rigorous design methodologies. These should include the use of standard definitions conducted in a number of different cultures, including in lower income countries.

Implications of This Review

Exclusive breastfeeding is less common in mothers with GDM compared with other mothers. This may be due to insulin resistance of mothers with GDM, inadequate β -cell function, hormonal changes, and genetic predisposition^{21,23,62,63} together with the need for postpartum special care of the infants, which may lead to lower rates of exclusive breastfeeding.⁴⁶ Breastfeeding support and promotion remains a priority for the midwifery management of GDM.64,65 International guidelines for neonatal hypoglycemia management give special emphasis on protecting and promoting exclusive breastfeeding⁶⁶ in order to minimize the rates of infection and hospitalization, to increase breast milk production, and to protect the microbiome.⁶⁷ In fact, midwifery interventions have been shown to improve breastfeeding outcomes, including exclusive breastfeeding duration for women with GDM.60,68,69 Accumulating studies in the United States between 2006 and 2011, and Australia during 2007 to 2010, demonstrated that breastfeeding support over time effectively increased breastfeeding rates among mothers with GDM.^{13,46} Given the well-recognized benefits of breastfeeding, midwifery nurses and medical staff should be aware of the link between GDM and reduced exclusive breastfeeding outcomes. It is also important to encourage early skin to skin contact, reduce the separation between mothers and newborns, and give extra support for women who are experiencing breastfeeding difficulties.

Conclusion

The studies in this review show that mothers with GDM are less likely to exclusively breastfeed their infants and will have a shorter breastfeeding duration than other mothers. The evidence is not strong, and further well-designed studies are needed in a variety of cultures and in countries with different income levels. Mothers with GDM require continuing support from professionals to preserve and improve breastfeeding initiation and duration. Breastfeeding for mothers with GDM should be more emphasized in care standard.

Declaration of Conflicting Interests

The author(s) declared no potential conflicts of interest with respect to the research, authorship, and/or publication of this article.

Funding

The author(s) received no financial support for the research, authorship, and/or publication of this article.

References

- 1. Tin ST, Lee CM, Colagiuri R. A profile of diabetes in Pacific Island Countries and Territories. *Diabetes Res Clin Pract.* 2015;107:233-246.
- 2. Binns C, Low WY. Diabetes in the Asia Pacific Region. Asia Pac J Public Health. 2016;28:472-474.
- 3. Victora CG, Bahl R, Barros AJ, et al. Breastfeeding in the 21st century: epidemiology, mechanisms, and lifelong effect. *Lancet*. 2016;387:475-490.

- 4. Binns C, Lee M, Low WY. The long-term public health benefits of breastfeeding. *Asia Pac J Public Health*. 2016;28:7-14.
- Horta BL, de Mola CL, Victora CG. Long-term consequences of breastfeeding on cholesterol, obesity, systolic blood pressure and type 2 diabetes: a systematic review and meta-analysis. *Acta Paediatr*. 2015;104:30-37.
- 6. Aune D, Norat T, Romundstad P, Vatten LJ. Breastfeeding and the maternal risk of type 2 diabetes: a systematic review and dose-response meta-analysis of cohort studies. *Nutr Metab Cardiovasc Dis.* 2014;24:107-115.
- Much D, Beyerlein A, Rossbauer M, Hummel S, Ziegler AG. Beneficial effects of breastfeeding in women with gestational diabetes mellitus. *Mol Metab.* 2014;3:284-292.
- Gunderson EP. Impact of breastfeeding on maternal metabolism: implications for women with gestational diabetes. *Curr Diab Rep.* 2014;14:460.
- 9. Trout KK, Averbuch T, Barowski M. Promoting breastfeeding among obese women and women with gestational diabetes mellitus. *Curr Diab Rep.* 2011;11:7-12.
- Finkelstein SA, Keely E, Feig DS, Tu X, Yasseen AS 3rd, Walker M. Breastfeeding in women with diabetes: lower rates despite greater rewards. A population-based study. *Diabet Med.* 2013;30:1094-1101.
- 11. Hummel S, Vehik K, Uusitalo U, et al. Infant feeding patterns in families with a diabetes history observations from the Environmental Determinants of Diabetes in the Young (TEDDY) birth cohort study. *Public Health Nutr.* 2014;17:2853-2862.
- 12. Kachoria R, Oza-Frank R. Factors associated with breastfeeding at discharge differ by maternal diabetes type. *Diabet Med.* 2014;31:1222-1229.
- Kachoria R, Oza-Frank R. Differences in breastfeeding initiation by maternal diabetes status and race, Ohio 2006-2011. *Matern Child Health J.* 2014;18:2226-2235.
- Verd S, de Sotto D, Fernández C, Gutiérrez A. The effects of mild gestational hyperglycemia on exclusive breastfeeding cessation. *Nutrients*. 2016;8:E742.
- Oza-Frank R, Chertok I, Bartley A. Differences in breast-feeding initiation and continuation by maternal diabetes status. *Public Health Nutr.* 2015;18:727-735.
- Chertok IR, Sherby E. Breastfeeding self-efficacy of women with and without gestational diabetes. MCN Am J Matern Child Nurs. 2016;41:173-178.
- 17. Kozhimannil KB, Jou J, Attanasio LB, Joarnt LK, McGovern P. Medically complex pregnancies and early breastfeeding behaviors: a retrospective analysis. *PLoS One*. 2014;9:e104820.
- 18. Gunderson EP. Breastfeeding after gestational diabetes pregnancy: subsequent obesity and type 2 diabetes in women and their offspring. *Diabetes Care*. 2007;30(suppl 2):S161-S168.
- 19. Cakmak H, Kuguoglu S. Comparison of the breastfeeding patterns of mothers who delivered their babies per vagina and via cesarean section: an observational study using the LATCH breastfeeding charting system. *Int J Nurs Stud.* 2007;44:1128-1137.
- Hallowell SG, Rogowski JA, Spatz DL, Hanlon AL, Kenny M, Lake ET. Factors associated with infant feeding of human milk at discharge from neonatal intensive care: cross-sectional analysis of nurse survey and infant outcomes data. *Int J Nurs Stud.* 2016;53:190-203.
- 21. Kim C. Maternal outcomes and follow-up after gestational diabetes mellitus. *Diabet Med.* 2014;31:292-301.
- 22. Taylor JS, Kacmar JE, Nothnagle M, Lawrence RA. A systematic review of the literature associating breastfeeding with type 2 diabetes and gestational diabetes. *J Am Coll Nutr.* 2005;24:320-326.
- 23. Stuebe AM. Does breastfeeding prevent the metabolic syndrome, or does the metabolic syndrome prevent breastfeeding? *Semin Perinatol.* 2015;39:290-295.
- Fallon A, Dunne F. Breastfeeding practices that support women with diabetes to breastfeed. *Diabetes Res Clin Pract*. 2015;110:10-17.
- De Bortoli J, Amir LH. Is onset of lactation delayed in women with diabetes in pregnancy? A systematic review. *Diabet Med*. 2016;33:17-24.
- 26. Swartz MK. The PRISMA statement: a guideline for systematic reviews and meta-analyses. *J Pediatr Health Care*. 2011;25:1-2.
- 27. Zhao J, Zhao Y, Du M, Binns CW, Lee AH. Does caesarean section affect breastfeeding practices in China? A systematic review and meta-analysis. *Matern Child Health J*. 2017;21:2008-2024.

- von Elm E, Altman DG, Egger M, Pocock SJ, Gøtzsche PC, Vandenbroucke JP, STROBE Initiative. The Strengthening the Reporting of Observational Studies in Epidemiology (STROBE) statement: guidelines for reporting observational studies. *PLoS Med.* 2007;4:e296.
- Tooth L, Ware R, Bain C, Purdie DM, Dobson A. Quality of reporting of observational longitudinal research. Am J Epidemiol. 2005;161:280-288.
- 30. World Health Organization. Indicators for assessing infant and young child feeding practices: Part 1 Definitions. Conclusions of a consensus meeting held 6-8 November, 2007 in Washington, DC, USA. http://apps.who.int/iris/bitstream/10665/43895/1/9789241596664_eng.pdf. Accessed April 5, 2018.
- World Health Organization. Definition, Diagnosis and Classification of Diabetes Mellitus and Its Complications: Report of a WHO Consultation. Part 1, Diagnosis and Classification of Diabetes mellitus. Geneva, Switzerland: World Health Organization; 1999.
- 32. Diabetes mellitus. Report of a WHO expert committee. World Health Organ Tech Rep Ser. 1965;310:1-44.
- 33. Knights S, Davis WS, Coleman KJ, Moses RG. Are women with gestational diabetes more likely to have been bottle-fed? *Diabetes Care*. 1999;22:1747.
- 34. World Health Organization. *Definition and Diagnosis of Diabetes Mellitus and Intermediate Hyperglycemia*. Geneva, Switzerland: World Health Organization; 2006.
- 35. World Health Organization. *Diagnostic Criteria and Classification of Hyperglycaemia First Detected in Pregnancy*. Geneva, Switzerland: World Health Organization; 2013.
- Committee Opinion No. 504: Screening and diagnosis of gestational diabetes mellitus. *Obstet Gynecol*. 2011;118:751-753.
- 37. American Diabetes Association. Diagnosis and classification of diabetes mellitus. *Diabetes Care*. 2010;33(suppl 1):S62-S69.
- International Association of Diabetes Pregnancy Study Groups Consensus Panel; Metzger BE, Gabbe SG, et al. International Association of Diabetes and Pregnancy Study Groups recommendations on the diagnosis and classification of hyperglycemia in pregnancy. *Diabetes Care*. 2010;33:676-682.
- Gunderson EP, Jacobs DR Jr, Chiang V, et al. Duration of lactation and incidence of the metabolic syndrome in women of reproductive age according to gestational diabetes mellitus status: a 20-year prospective study in CARDIA (Coronary Artery Risk Development in Young Adults). *Diabetes*. 2010;59:495-504.
- 40. Aris IM, Soh SE, Tint MT, et al. Associations of infant milk feed type on early postnatal growth of offspring exposed and unexposed to gestational diabetes in utero. *Eur J Nutr.* 2017;56:55-64.
- 41. Bider-Canfield Z, Martinez MP, Wang X, et al. Maternal obesity, gestational diabetes, breastfeeding and childhood overweight at age 2 years. *Pediatr Obes*. 2017;12:171-178.
- Shearrer GE, Whaley SE, Miller SJ, House BT, Held T, Davis JN. Association of gestational diabetes and breastfeeding on obesity prevalence in predominately Hispanic low-income youth. *Pediatr Obes*. 2015;10:165-171.
- Veena SR, Krishnaveni GV, Wills AK, Hill JC, Karat SC, Fall CHD. Glucose tolerance and insulin resistance in Indian children: relationship to infant feeding pattern. *Diabetologia*. 2011;54:2533-2537.
- 44. Weisband YL, Rausch J, Kachoria R, Gunderson EP, Oza-Frank R. Hospital supplementation differentially impacts the association between breastfeeding intention and duration among women with and without gestational diabetes mellitus history. *Breastfeed Med.* 2017;12:338-344.
- Hummel S, Hummel M, Knopff A, Bonifacio E, Ziegler AG. Breastfeeding in women with gestational diabetes [in German]. *Dtsch Med Wochenschr*. 2008;133:180-184.
- 46. Chamberlain CR, Wilson AN, Amir LH, et al. Low rates of predominant breastfeeding in hospital after gestational diabetes, particularly among Indigenous women in Australia. *Aust N Z J Public Health*. 2017;41:144-150.
- Haile ZT, Oza-Frank R, Chertok IRA, Passen N. Association between history of gestational diabetes and exclusive breastfeeding at hospital discharge. *J Hum Lact.* 2016;32:NP36-NP43.
- Oza-Frank R, Gunderson EP. In-hospital breastfeeding experiences among women with gestational diabetes. *Breastfeed Med.* 2017;12:261-268.
- Oza-Frank R, Moreland JJ, McNamara K, Geraghty SR, Keim SA. Early lactation and infant feeding practices differ by maternal gestational diabetes history. *J Hum Lact.* 2016;32:658-665.
- Centers for Disease Control and Prevention. Results: breastfeeding rates. Breastfeeding among US children born 2009-2015, CDC National Immunization Survey. https://www.cdc.gov/breastfeeding /data/nis_data/results.html. Accessed August 5, 2018.

- Caissutti C, Berghella V. Scientific evidence for different options for GDM screening and management: controversies and review of the literature. *Biomed Res Int*. 2017;2017:2746471.
- Agarwal MM. Gestational diabetes mellitus: an update on the current international diagnostic criteria. *World J Diabetes*. 2015;6:782-791.
- 53. Agarwal MM. Consensus in gestational diabetes mellitus: looking for the Holy Grail. *J Clin Med.* 2018;7:E123.
- 54. Nielsen KK, Kapur A, Damm P, de Courten M, Bygbjerg IC. From screening to postpartum followup—the determinants and barriers for gestational diabetes mellitus (GDM) services, a systematic review. *BMC Pregnancy Childbirth*. 2014;14:41.
- 55. Tierney M, O'Dea A, Danyliv A, et al. Perspectives on the provision of GDM screening in general practice versus the hospital setting: a qualitative study of providers and patients. *BMJ Open*. 2016;6:e007949.
- 56. Wallenborn JT, Perera RA, Masho SW. Breastfeeding after gestational diabetes: does perceived benefits mediate the relationship? *J Pregnancy*. 2017;2017:9581796.
- 57. Salmeen K. Gestational diabetes testing: making sense of the controversy. *J Midwifery Womens Health*. 2016;61:203-209.
- Binns CW, Lee A, Sauer K, Hewitt K. Reported breastfeeding rates in the Asia-Pacific region. Curr Pediatr Rev. 2012;8:339-345.
- 59. Vanky E, Nordskar JJ, Leithe H, Hjorth-Hansen AK, Martinussen M, Carlsen SM. Breast size increment during pregnancy and breastfeeding in mothers with polycystic ovary syndrome: a follow-up study of a randomised controlled trial on metformin versus placebo. *BJOG*. 2012;119:1403-1409.
- 60. Au CPY, Raynes-Greenow CH, Turner RM, Carberry AE, Jeffery HE. Antenatal management of gestational diabetes mellitus can improve neonatal outcomes. *Midwifery*. 2016;34:66-71.
- 61. Sweeting AN, Ross GP, Hyett J, et al. Gestational diabetes mellitus in early pregnancy: evidence for poor pregnancy outcomes despite treatment. *Diabetes Care*. 2016;39:75-81.
- 62. Nommsen-Rivers LA. Does Insulin explain the relation between maternal obesity and poor lactation outcomes? An overview of the literature. *Adv Nutr*. 2016;7:407-414.
- Lemay DG, Ballard OA, Hughes MA, Morrow AL, Horseman ND, Nommsen-Rivers LA. RNA sequencing of the human milk fat layer transcriptome reveals distinct gene expression profiles at three stages of lactation. *PLoS One*. 2013;8:e67531.
- 64. Avery MD. Diabetes in pregnancy: the midwifery role in management. *J Midwifery Womens Health*. 2000;45:472-480.
- 65. Ko JY, Dietz PM, Conrey EJ, et al. Gestational diabetes mellitus and postpartum care practices of nurse-midwives. *J Midwifery Womens Health*. 2013;58:33-40.
- 66. United Nations International Children's Emergency Fund. Guidance on the development of policies and guidelines for the prevention and management of hypoglycaemia of the newborn. https://www.unicef .org.uk/babyfriendly/wp-content/uploads/sites/2/2010/10/hypo policy.pdf. Accessed August 1, 2017.
- 67. Binns CW, Lee MK. Exclusive breastfeeding for six months: the WHO six months recommendation in the Asia Pacific Region. *Asia Pac J Clin Nutr.* 2014;23:344-350.
- 68. Tawfik MY. The impact of health education intervention for prevention and early detection of type 2 diabetes in women with gestational diabetes. *J Community Health*. 2017;42:500-510.
- 69. Stuebe AM, Bonuck K, Adatorwovor R, Schwartz TA, Berry DC. A cluster randomized trial of tailored breastfeeding support for women with gestational diabetes. *Breastfeed Med.* 2016;11:504-513.

2.4. Breastfeeding and physical activity

2.4.1. Physical activity: Definition

Physical activity is defined by the WHO as any bodily movement produced by skeletal muscles that requires energy expenditure, including activities undertaken while working, playing, carrying, travelling, and participating in recreational pursuits (World Health Organization 2018c). Conversely, exercise is a subcategory of physical activity, which is planned, structured and conducted during the leisure time, to improve and maintain the physical fitness (World Health Organization 2018c). Regular physical activity with moderate or vigorous intensity is believed to be beneficial to people at any stage of life, such as improving muscular and cardiorespiratory systems, bone and functional health, reducing the chance of having heart disease, hypertension, stroke, overweight, cancer and depression (World Health Organization 2018c).

Together with the evidence-based health benefits of physical activity for all ages, the benefits of physical activity for pregnant women have been examined over the past 50 years (Von Rutte 1951; Wasserbauer and Kratochvila 1953). Previously, there was concern about the impact of physical activity on pregnant women, particularly the potential negative impact of vigorously-intense exercise on mothers and foetal development (Snyder and Carruth 1984; Takito, Benicio, and Neri Lde 2009). A large sample size study of 2232 patients undergoing in vitro fertilization in Boston, the United States, concluded that regular exercise might have more adverse effects on the outcomes, including chance of having a live birth, experience cycle cancellation, and implantation failure or pregnancy loss compared to no exercise (Morris et al. 2006). This effect was more prominent in those who had more than four hours per week of exercise, for one to nine years, before the treatment. A safe level of physical activity

and exercise, including recommended duration, intensity, frequency, and type of sport/exercise for pregnant women was suggested with caution (Snyder and Carruth 1984; Lokey et al. 1991; Takito, Benicio, and Neri Lde 2009). Appropriate types of exercise and their effects on different stages of pregnancy (i.e. early pregnancy, second trimester, last trimester) together with the effects on the delivery outcomes were also highlighted in the research (Clapp et al. 2000; da Silva et al. 2019; Berntsen et al. 2014; Bao et al. 2018; Krzepota, Sadowska, and Biernat 2018; Sönmezer 2018).

2.4.2. Physical activity: Benefits for mothers

The benefits of physical activity for pregnancy and childbirth outweigh concerns about the side effects mentioned above. Reviews have emphasized the important role of physical activity to the health of mothers from preconception phase (infertility, assisted reproductive therapy, polycystic ovary syndrome, weight gain prevention and psychological well-being) through pregnancy and childbirth (prevention of excess gestational weight gain, GDM, preeclampsia, labour shortening, improving pregnancy and neonatal outcomes) and for postpartum health (lactation and breastfeeding, postpartum weight retention and depression) (Harrison et al. 2016; Ezmerli 2000; Aune 2003; Davies et al. 2003; Snyder and Carruth 1984; Lokey et al. 1991; Downs et al. 2012; Clapp 2000, 2008; Davies et al. 2018; Olson et al. 2009; Davies and Artal 2019; Di Biase et al. 2019; Piercy et al. 2018; American College of Obstetricians and Gynecologists 2015; Ferraro, Gaudet, and Adamo 2012).

2.4.3. Physical activity in pregnancy: Recommendations and guidelines

In 2002, the American College of Obstetricians and Gynaecologists published an updated set of guidelines about physical activity and exercise for women in pregnancy and postpartum stage, which was adapted from the recommendation released in 1995 (Committee on Obstetric 2002; Practice 2002; Pate et al. 1995). Warning signs for termination of exercising and contraindications to aerobic exercise during pregnancy were given in the guidelines, including the recommendation of 30 minutes or more of moderate exercise per day on most days of week for a healthy pregnancy (Committee on Obstetric 2002). A later version of the recommendations updated in 2008, also confirmed the safe levels of physical activity for pregnant women, with the first time mentioning about the safety of vigorous-intensity activity for pregnancy (US Department of Health and Human Services 2008). Since then, pregnant women without obstetric/medical complications have been recommended to undertake at least 150 minutes of moderate-intensity physical activity per week (American College of Obstetricians and Gynecologists 2015; Woodman, Reina-Fernandez, and Goldberg 2014; Piercy et al. 2018; US Department of Health and Human Services 2008). This suggested threshold had also been adopted internationally by other countries including Canada, England, Netherlands, and Australia (Wolfe et al. 2003; Royal College of Obstetricians and Gynaecologists 2017; Oostdam et al. 2009).

2.4.4. Measurement of physical activity during pregnancy

Physical activity measurement for pregnant women typically consists of two methods including self-report using a questionnaire or diary (Chasan-Taber et al. 2004; Ota et al. 2008; Evenson and Wen 2010). Other studies have tried to gather data more objectively by using activity tracking devices (heart rate monitor, pedometer, or

accelerometer) (Anjana et al. 2016; Smith, Foster, and Campbell 2011; Lemmens et al. 2018). There are advantages and disadvantages related to each method of measurement. Objective activity measures are considered as the gold standard approach for their precise estimations of physical activity volume, without bias in recalling, literacy or social-cultural differences (Downs et al. 2012). However, the participants must adhere to the instructions in order to provide accurate data, for example, time of wearing, position of wearing (e.g. waist-worn devices) (Connolly et al. 2011). Some monitors are not waterproof to be able to measure the aquatic and nautical activities. Most monitors can store a limited amount of data and do not have the ability to assess the long-term pattern. Monitors cannot point out the dimensions of activities involved (Downs et al. 2012). Importantly, monitors (accelerometers) require calibration data to interpret the physical activity intensity, but these types of studies for pregnant women during different trimesters have not been widely conducted (Downs et al. 2012). Lastly, the cost of devices may limit their use in epidemiology studies with large sample sizes (Chasan-Taber and Evenson 2019).

The second approach which is self-reporting using questionnaires was developed for use by pregnant women in 1988 (Eskenazi and Pearson 1988). Since then, several questionnaires have been developed and evaluated in terms of validity and reliability of results about pregnant women (Chasan-Taber et al. 2002; Chasan-Taber et al. 2004; Schmidt, Freedson, et al. 2006; Ota et al. 2008; Evenson and Wen 2010; Ainsworth, Sternfeld, et al. 2000). Both the Pregnancy Physical Activity Questionnaire (PPAQ) and the Kaiser Physical Activity Survey are self-administered questionnaires that include activities to assess the total physical activity during a trimester divided into four dimensions (Chasan-Taber et al. 2002; Chasan-Taber et al. 2004; Ota et al. 2008; Schmidt, Freedson, et al. 2006; Ainsworth, Sternfeld, et al. 2000). Recently, to assess the moderate-to-vigorous intensity level and perceived intensity of each type of physical activity, a one-week-recall questionnaire the 'Pregnancy, Infection, and Nutrition 3 Physical Activity Questionnaire' (PIN-3) was developed (Evenson and Wen 2010). For all three questionnaires mentioned, the Metabolic Equivalent of Task (MET) was calculated based on modes of activities, duration of time and intensity using the instructions of scoring (Ainsworth et al. 2011).

2.4.5. The Pregnancy Physical Activity Questionnaire

Among the well-developed questionnaires, the PPAQ has been widely used to assess physical activity during pregnancy (Ota et al. 2008). The PPAQ has been translated, modified and validated to suit the social-cultural differences between countries (Ota et al. 2008; Matsuzaki et al. 2010; Cirak et al. 2015; Tosun et al. 2015; Xiang et al. 2016; Krzepota et al. 2017). It is a semi-quantitative questionnaire that assesses the total time spent in 32 different activities across four domains including housework/caregiving, occupational, sports/exercise, and transportation. Each activity is calculated into the Metabolic Equivalent of Task (MET-hours per week) based on the instructions of PPAQ scoring (duration of time, intensity) (Chasan-Taber et al. 2004) and the Compendium of Physical Activities (Ainsworth, Haskell, et al. 2000; Ainsworth et al. 2011). Overall total and sub-total energy expenditure is calculated by all activities and by sub-domain in the PPAQ. The intensity of activity is categorised as sedentary, light (1.5-<3.0 METs), moderate (3-6 METs), and vigorous (>6 METs) (Berntsen et al. 2014).

2.4.6. Physical activity levels in pregnant women

A review of pregnancy exercise patterns and determinants with data from 25 English studies published between 1986 and 2009 indicated that exercise decreased in both frequency and intensity, from pre-pregnancy to pregnancy (Gaston and Cramp 2011). Despite all benefits and published guidelines on physical activity in pregnancy, this review also found that only a small number of women met the exercise recommendation (Gaston and Cramp 2011). Housework/caregiving and occupational activities contributed a substantial proportion to total physical activity (Schmidt, Pekow, et al. 2006; Chasan-Taber et al. 2007). In Spain, a study of 1175 pregnant women found that nearly 70% did not meet the guideline for physical activity during pregnancy (>/=150 min moderate intensity exercise per week) (Amezcua-Prieto et al. 2013). Even among the pregnant adolescents in the United States, physical activity is also low, with only 45% meeting this guideline, while others spent more than half of the monitored time on sedentary activities (Steinl et al. 2019). It was reported that only 11% of the Chinese women achieved the exercise recommendation in pregnancy (Zhang et al. 2014). A recent study in China showed that the major contributors of physical activity during pregnancy were household and occupational activities (Xiang et al. 2019). Similarly, in Vietnam, a prospective cohort study of 2030 pregnant women showed that about 3% of pregnant women engaged in vigorous-intensity activity, and only 20% of them met the exercise recommendation (Nguyen, Pham, Lee, et al. 2018). This cohort also found that pregnant women were more active in doing household and occupational activities (Nguyen, Binns, et al. 2019).

2.4.7. The association of physical activity and lactation

While evidence of the benefits of physical activity on pregnancy outcomes is extensive, the effect of physical activity during pregnancy on breastfeeding outcomes has rarely been examined and is insufficient (Daley et al. 2012; Tucker and Fouts 2017). A study of 16 lactating women published in 1990 from California, US, by Lovelady et al was conducted to examine the effects of vigorous exercise on maternal metabolic indicators, lactation performance and body composition. It was found that no adverse effect of vigorous exercise on milk volume and breastmilk composition between well exercising and sedentary groups (Lovelady, Lonnerdal, and Dewey 1990). Later, in 1994, this group of researchers conducted a randomized control study of 33 mothers recruited at six to eight weeks postpartum to re-examine the effects of regular aerobic exercise during lactating period on breast-milk volume and composition, plasma lipids, metabolic responses and maternal body composition among exclusively breastfed mothers (Dewey et al. 1994; Lovelady et al. 1995). The study also reported no significant difference in the volume or composition of the breast milk, or maternal prolactin levels were found (Dewey et al. 1994). Similarly, the authors found that postpartum aerobic exercise improved the cardiovascular indicators, but did not affect the lactation (Lovelady et al. 1995). Another randomized control trial of 67 women was also conducted in the United States to compare the effects of weight loss, by dieting, and by dieting plus aerobic exercise, on lactation. There was no change in milk volume and composition between groups which also suggested that postnatal aerobic exercise was safe for breastfeeding (McCrory et al. 1999). Likewise, a birth cohort study of 587 mothers to twelve months postpartum in Western Australia indicated that postnatal exercise, regardless of levels of energy expenditure (MET-hours), had no association with the duration of 'full' breastfeeding to six months and the duration of

'any' breastfeeding to twelve months postpartum (Su et al. 2007). Also, the interactions between postpartum physical activity, diet and breastfeeding on maternal weight or infant growth had been examined (Garmendia et al. 2015; Lopez-Olmedo et al. 2016; Lovelady et al. 2000; Su et al. 2007). In 2011, one meta-analysis synthesised evidence of 160 infants from the four randomised controlled trials in the United States concluded that there was no adverse effect of maternal exercise on breastfeeding via the indirect measure of their infants' growth (Daley et al. 2012; Lovelady et al. 2000; Dewey et al. 1994; McCrory et al. 1999; Lovelady et al. 2009).

A further study was conducted in the United States to understand how elite female distance runners managed their breastfeeding. Although the findings claimed that the runner breastfed at higher rates and for longer duration than the general public, it was a qualitative study of only 14 participants (Giles et al. 2016). Another qualitative study conducted in Tennessee, the United States, in 2014 consisting of 19 women to recall the factors influencing women's decisions to engage in prenatal physical activity and breastfeeding. There was an indirect association between prenatal physical activity and breastfeeding decisions as both factors were believed part of a healthy lifestyle (Tucker and Fouts 2017).

Recently, a pseudorandomized controlled trial of 47 participants was conducted in Spain to investigate the influence of an exercise intervention during pregnancy on colostrum and mature milk inflammatory. The results showed that mothers who followed the exercise program had lower the anti-inflammatory in colostrum and also in mature milk than those in the control group, and this could induce a greater neurodevelopment and neuroprotection for their babies (Aparicio et al. 2018). The common features of many of these trials have been the small sample sizes, differing methodologies and problems with study designs. The present study will seek to overcome many of these problems.

Several professional committees such as the American College of Obstetricians and Gynaecologists and the Physical Activity Guidelines Advisory Committee have used available information, despite its shortcomings to state that maternal physical activity (postpartum and occasionally prenatal) is compatible with satisfactory lactation (Physical Activity Guidelines Advisory Committee 2018; American College of Obstetricians and Gynecologists 2015; Evenson et al. 2014). Published quantitative research of the association between pregnancy physical activity and breastfeeding could not be found. It is essential to conduct a study about the relationship between different domains and intensity of physical activity and breastfeeding outcomes.

2.5. Breastfeeding and caesarean section

2.5.1. Caesarean delivery: Definition and indications

Caesarean delivery is an operating procedure through an incision in the mother's abdomen and uterus in order to deliver the baby (American College of Obstetricians and Gynecologists 2018). Although named after the historical Roman Emperor, Julius Caesar, it seems unlikely that he was actually born by caesarean section and the true origin of the naming myth is lost in time (U.S. National Library of Medicine 2019). Circumstances when caesarean sections are performed include the failure of labour progression, concerns for the baby such as abnormal heart rate, multiple pregnancy, problems with the placenta, very large baby, breech presentation, maternal infections such as *Human Immunodeficiency Virus* or *Herpes Virus*, and maternal medical complications such as diabetes or high blood pressure (American College of Obstetricians and Gynecologists 2018).

2.5.2. Caesarean section rates around the world and in Vietnam

The WHO has suggested as guidance that a caesarean section rate between 10% and 15% would be appropriate (World Health Organization 2015, 1985). However analyses from 194 countries suggest that 20% may be a more optimal global rate (Robson and de Costa 2017). Caesarean section rates have increased globally in the past few decades (Betran et al. 2016; Boatin et al. 2018). Data from 169 countries, equal to 98.4% of the world's births, concluded that the year 2015 had twice the amount of caesarean births (29.7 million; 21.1%) compared to the year 2000 (16.0 million; 12.1%) (Boerma et al. 2018). Asia was reported to be the region with the highest average annual rate of increase (Betran et al. 2016). As an example, caesarean section rates increased fourfold from 2000 to 2014 in Bangladesh (Haider et al. 2018). The rate of caesarean section among nine Asian nations was 27.3% between 2007 and 2008, with Vietnam ranked the second highest at 35.6% (Lumbiganon et al. 2010). This rate was reported to have doubled between 2009 and 2015, from 14% to 30%, according to the national statistics on Vietnamese women (United Nations Population Fund 2017). A study to examine factors related to 'exclusive' breastfeeding, a prospective cohort following 6,706 Vietnamese infants of Ho Chi Minh City and Dong Thap Province, Southern Vietnam was conducted between 2009 and 2013 (Le et al. 2018). The caesarean section rate was 28% in this study, and caesarean sections were more common in the urban (40%) than the semi-rural areas (7%) (Le et al. 2018).

Another study in Da Nang, the middle part of Vietnam, found that the caesarean delivery rate was as high as 57.9% for public, and 70.6% for private sectors (Giang et al. 2018).

2.5.3. The impact of non-essential caesarean sections

Caesarean sections are crucial in saving the lives of mothers and their baby only when it is required due to medical or obstetrical indications (World Health Organization 2015). Previous caesarean sections are the main reason for subsequent caesarean section (Boerma et al. 2018; Ming et al. 2019). Beside the medical reasons, nonmedical factors leading to the overuse of caesarean sections were various including the fear of pain, the misconception about the baby's safety, concerns about genital modifications after vaginal delivery, fear of medical litigation, choosing the lucky date of delivery, or the convenience for health professionals, and health insurance coverage (Mi and Liu 2014; Long et al. 2012; Karlstrom et al. 2011; Tollanes 2009; Fenwick et al. 2010; Aref-Adib et al. 2018; Sharpe et al. 2015).

The immediate effects of caesarean section on maternal and paediatric outcomes include the risks of any surgery (blood loss, blood clots in organs, organs damage, reaction to medications) and the usage of antibiotics for prophylaxis against the high chance of wound infection, as well as the economic costs of healthcare due to the resources required have been broadly reported (Hyde et al. 2012; Ellwood and Oats 2016; American College of Obstetricians Gynecologists et al. 2014; United Nations Population Fund 2017; Sandall et al. 2018; World Health Organization 2015; American College of Obstetricians and Gynecologists 2018). Furthermore, caesarean sections are believed to be associated with medium- and long-term physical and emotional health of the mothers, the infants' microbiome and immune system, as well as increased risks in subsequent pregnancies (Ellwood and Oats 2016; World Health Organization 2015). For women living in poor-resource settings or having limited access to health care, these risks to mothers and the newborns following caesarean births are greater than for those living in better social circumstances (World Health Organization 2015).

2.5.4. Impact of caesarean sections on breastfeeding

Besides the negative effects for mothers and babies mentioned above, caesarean sections may have an impact on breastfeeding outcomes. Although a caesarean section is major abdominal surgery, the best practice for both a vaginal birth and caesarean section is still early skin-to-skin contact following the initiation of breastfeeding within minutes after delivery. The infant can stay on the mother's chest when the caesarean section is being sutured though she may still under the effects of epidural/spinal anaesthesia (World Health Organization 2009). However, after a caesarean section, mothers may be confined to bed and restricted in movement in some cultures, be worried and stressed, be deprived of energy, and be separated from the baby, while the newborns might have breathing difficulties, suffer from maternal pain medications or have pain and discomfort at mouth and throat due to the suction of mucus (World Health Organization 2009). As a result, post-caesarean breastfeeding has become a challenge particularly in the early recovery period (Rowe-Murray and Fisher 2002; Spear 2006). In addition, anaesthesia and other pain relief prescriptions may affect breastfeeding adversely (Lim et al. 2018; Hestenes et al. 2008; Jones et al. 2012). Infants are sometimes separated from mothers after the procedure so that the mothers can have postnatal "rest", and this is common in Asia (Cohen et al. 2018; United Nations Population Fund 2017).

Caesarean birth has been reported as a persistent barrier to early initiation of breastfeeding, even in baby friendly hospitals (Rowe-Murray and Fisher 2002). Maternal body mass index, gestational weight gain, maternal complications such as diabetes in pregnancy are also important confounders which enhance the negative association between caesarean section and breastfeeding outcomes (Cohen et al. 2018; De Bortoli and Amir 2016; Haku 2007; Huang, Ouyang, and Redding 2019; Nguyen, Pham, et al. 2019). In 2012, a meta-analysis of 48 studies from 31 countries around the world found a significant negative association between caesarean section and early initiation of breastfeeding (pooled OR 0.57; 95% CI 0.50-0.64) (Prior et al. 2012). A cohort study in Hunan, China (n=954) found that mothers who had a caesarean section were more likely to delay breastfeeding initiation compare to vaginal delivery (OR 6.78; 95% CI 5.07-9.08) and breastfeeding duration was shorter (HR 1.40; 95% CI 1.06-1.84) (Chen et al. 2018). Low rates of early breastfeeding after caesarean section have also been reported for both rural and urban areas of Vietnam (Duong, Binns, and Lee 2004; Bui et al. 2016; Nguyen, Tran, et al. 2018; Thu et al. 2012). The difficulties in establishing breastfeeding experienced by Vietnamese mothers who had a caesarean section were documented in a small cross-sectional survey (n=286) while mothers were still in hospital in Da Nang, Vietnam (Nguyen, Tran, et al. 2018). In this survey, most of the mothers (90%) still managed to breastfeed within one hour of birth, and the majority indicated that they would try and fully breastfeed for six months (Nguyen, Tran, et al. 2018). Another small survey (n=223) from Ho Chi Minh City found a very high rate (79%) of formula use in infants born by caesarean section, although in almost all cases the infants also received some breastmilk (Ramoo et al. 2014). This study also found factors that influenced the decision not to initiate breastfeeding included pain and fever after caesarean section (Ramoo et al. 2014). A cohort study (n=463) in a rural area of Vietnam found mothers might defer breastfeeding initiation to avoid the transmission of antibiotics from breastmilk to their newborns (Duong, Binns, and Lee 2004).

As mentioned above, caesarean section is often followed by a period of postnatal 'rest' together with the baby-mother separation during which newborns may receive replacement feeds (prelacteal feeds) such as water, infant formula, honey, traditional feeds or herbal drink (World Health Organization 2009; Chen et al. 2018; Cohen et al. 2018). A significant decrease in breastmilk transfer from mothers to babies for the first five days after caesarean section is barrier to 'exclusive' breastfeeding (Evans et al. 2003; Cohen et al. 2018). Consequently, the rate of 'exclusive' breastfeeding in hospital was lower for mothers who underwent a caesarean procedure. Planned caesarean sections have been reported to have even lower breastfeeding initiation rates and shorter durations compared to emergency caesarean sections (Cohen et al. 2018). Results from a meta-analysis of 27 studies in China, published between 1995 and 2015, indicated that, 'exclusive' breastfeeding during the early postpartum was lower in mothers who had a caesarean section compared to those having a vaginal delivery (pooled OR 0.53; 95% CI 0.41-0.68) (Zhao et al. 2017). In a birth cohort of 6,709 infants in Vietnam, there was a lower rate of 'exclusive' breastfeeding during hospital stay in caesarean births compared to vaginal births in both urban and semi-rural settings (OR 0.07; 95% CI 0.04-0.11 and OR 0.05; 95% CI 0.03-0.08, respectively) (Le et al. 2018). Similarly, a national cross-sectional study of 6,068 Vietnamese

mother-child dyads in 2011 showed that caesarean section increased almost three folds the chance of giving prelacteal feeds to newborns compared to vaginal delivery (OR 2.94; 95% CI 2.39-3.61) (Nguyen et al. 2013).

Since infants who are given of infant formula or other drinks, common after caesarean section, cannot be classified as 'exclusively' breastfed, the rates of 'exclusive' and 'full' breastfeeding subsequently reduce during postpartum period, according to the definitions of WHO (World Health Organization 2008a). However, it is believed that 'any' breastfeeding rates postpartum are also lower in mothers having an operative delivery. Results from a meta-analysis of Chinese studies showed that the 'any breastfeeding' rate at four months postpartum was lower in mothers having a caesarean section when compared to vaginal deliveries (pooled OR 0.61; 95% CI 0.53-0.71) (Zhao et al. 2017). In this study, data available on breastfeeding at six months was insufficient to conduct a pooled analysis (Zhao et al. 2017). However, an earlier metaanalysis of nine studies found a lower 'any' breastfeeding rate at six months in mothers having a caesarean section (pooled OR 0.91; 95% CI 0.86-0.97) (Prior et al. 2012). It was noteworthy that once the mothers initiated breastfeeding, the rate of 'any' breastfeeding at six months was not significantly different between caesarean and vaginal deliveries (pooled OR 0.95; 95% CI 0.89-1.01) (Prior et al. 2012). A recent six-month-cohort of 954 mothers in China also found that 'any' and 'exclusive' breastfeeding rates at one and three months were significantly lower for mothers having a caesarean section compared to a vaginal delivery, but not for 'any' and 'exclusive' breastfeeding rates at six months (Chen et al. 2018). The latest metaanalysis including 16 studies aimed to quantify factors related to breastfeeding initiation and continuation concluded that breastfeeding continuation was shorter for

caesarean deliveries (Risk ratio (RR) 1.23; 95% CI 1.15-1.32) (Cohen et al. 2018). However, most studies included in the analysis had a time limit of six months postpartum, except for a study in Hong Kong with one year follow up which found no association between breastfeeding continuation and mode of delivery (Cohen et al. 2018). Our literature search found only one Chinese prospective study (n=602 motherinfant dyads) which were followed for one year after birth. This Chinese study documented a shorter duration of breastfeeding for caesarean births compared to vaginal births (RR 1.21; 95% CI 1.10-1.33) (Wang et al. 2006). Overall the literature on the impact of caesarean section on breastfeeding beyond six months is deficient (Prior et al. 2012; Zhao et al. 2017; Cohen et al. 2018).

Interventions to promote breastfeeding after caesarean sections have rarely been conducted (Zhao et al. 2017; Prior et al. 2012). Recently, a systematic review found seven controlled trials focusing on caesarean section interventions including early skin-to-skin contact, breastfeeding education and support, sidecar bassinets and breast pump provision (Beake et al. 2017). The Baby Friendly Hospital Initiative and individual country policies promote early skin-to-skin contact, including in the post-caesarean section environment (Singh et al. 2017; World Health Organization 2018a). With the present high rate of caesarean sections, the low rate of 'exclusive' breastfeeding in Vietnam and the deficiency in long-term breastfeeding data, the need to conduct a prospective cohort study in Vietnam is evident. The purpose of this study is to determine the association between caesarean section and breastfeeding outcomes from discharge to twelve months postpartum.

Chapter 3: Methods

This chapter provides details on the methods for the present study including the location, design, sample size calculation and sampling method, data collection phases and instruments, together with data management, statistical analysis and ethical considerations.

3.1. Study location

Vietnam has 58 provinces and 5 municipalities, two of which are Ha Noi, the capital located in Northern region, and Ho Chi Minh City, the largest economic centre situated in Southern region. The country also has a long coastline of 3260 kilometres with multiple coastal cities, including Hai Phong. Located in Northern Vietnam, Hai Phong has an economy based on industry and agriculture. Ha Noi, Hai Phong and Ho Chi Minh City were chosen as the recruitment areas for the study. With a population of over 8,000,000 residents each, Ha Noi and Ho Chi Minh City are the two largest metropolitan areas, while the port city Hai Phong has about 3,000,000 people (General Statistics Office 2015). Although the three cities are major industrial cites of Vietnam, the Northern region retains most Asian traditional culture, while the Southern part typically follows modern and open lifestyles resulting from Western influences. As the capital, Ha Noi is the home of many government bodies. On the other hand, international and national enterprises prefer to open their main offices in Ho Chi Minh City. Both cities have a large number of immigrants from other provinces as well as foreigners coming to work and travel. In Hai Phong, although food processing and heavy industries dominate its economy, the city still reserves one-third of its land use for agriculture. Fishery is another major sector due to its coastal location. Together,

agriculture and fishery account for about one-third of the total employment in Hai Phong (General Statistics Office 2009).

One suburban district from Ha Noi and another from Hai Phong were selected, these were Dong Anh and Vinh Bao, respectively. Dong Anh has 23 communes and one town with a population of over 300,000 people living in an area of over 180 km². This district has developed a combination of industrial and agriculture zones as well as traditional handicraft trade villages (People's committee of Dong Anh District 2013). Vinh Bao, a coastal district with a similar total area of 180 km², comprises of 29 communes and one town with about 180,000 people. The economy of Vinh Bao is mainly based on agriculture, forestry and fishery sectors (People's committee of Vinh Bao District 2008).

In Ho Chi Minh City, immigrants from other provinces tend to live in close proximity to their relatives, which has created small communities within different districts. While the city contributes about 10% of the nation's population, it injects more than 20% of the gross domestic products, making business and finance the strength of the city (Ho Chi Minh City Statistical Office 2016). Among the five suburban districts whose total area (1600 km²) accounts for more than 3/4 of the city (2100 km²), Hoc Mon District was selected. Hoc Mon comprises of one town and eleven communes with a total population of approximately 422,000 people and an area of about 110 km² (Ho Chi Minh City Statistical Office 2016). The other two chosen from nineteen urban districts were Tan Phu District and District 2. Located on the west side of the city, Tan Phu has eleven wards with a total population of over 460,000 people. On the east side of the

city, District 2 which borders the Sai Gon River has about 150,000 people living in eleven wards. The area of District 2 (50 km^2) is three times larger than Tan Phu District (16 km²) (Ho Chi Minh City Statistical Office 2016). By choosing different districts situated in various regions of Ho Chi Minh City, the diversity in socio-economic characteristics was accounted for in the present study.

Within every district of Vietnam, there is a public district-level hospital as the largest government healthcare provider offering multiple specialties for most of its citizens. Each hospital has a department of obstetrics and gynaecology, which provides adequate and affordable care, including caesarean section, for pregnant women. However, if any complication arises, the patients are then transferred to regional obstetric hospitals. For example, high-risk pregnancies from Tan Phu and Hoc Mon could be transferred to Hung Vuong Hospital, a leading provincial-level obstetric hospital situated in District 5 of Ho Chi Minh City. Consequently, Hung Vuong Hospital was also selected to fully capture all the cases with high risk and to avoid selection bias. If the recruitment took place only in district-level hospitals, it would be unable to include high-risk cases and the outcomes may have been severely affected.

It is noteworthy that Hung Vuong Hospital has some distinctive features compared to the other five hospitals selected for this study. First, it is accredited as a Baby Friendly Hospital. It has provincial status, so no transfers are required. Women feel much safer having both antenatal care and delivery services at the same hospital. In addition, mothers can choose between public or private services offered at the hospital depending on their financial capability. Any pregnant woman, including those from Tan Phu, Hoc Mon and District 2, may directly book for appointments at Hung Vuong Hospital, regardless of health conditions or problems so low risk cases are captured as well.

In summary, the six hospitals chosen represented different areas and levels in order to minimise potential selection bias in the recruitment process. They were: Dong Anh District Hospital in Ha Noi; Vinh Bao District Hospital in Hai Phong; Tan Phu District Hospital, Hoc Mon District Hospital, District 2 Hospital, and Hung Vuong Hospital in Ho Chi Minh City.

3.2. Study design

A prospective cohort study of 2030 pregnant women was undertaken at the six hospitals in three cities of Vietnam from August 2015 to December 2017. Six surveys were conducted at baseline, hospital discharge and one, three, six and twelve months postpartum, in order to follow up the cohort and collect information on maternal variables and outcomes of interest including breastfeeding practices, infant health and hospitalisation. Details of this cohort profile was published and are attached in <u>Appendix J</u>.

3.3. Sample size calculation

The sample size calculation was based on the hypothesis testing that pregnant women with mild gestational hyperglycemia (primary exposure) had a lower rate of 'exclusive' breastfeeding before day 100 postpartum (primary outcome) (Verd et al. 2016). We assumed that 20% of participants would have gestational hyperglycemia diagnosed at 24 to 28 weeks of gestation(Hirst et al. 2012), and the rates of 'exclusive' breastfeeding before day 100 postpartum among mothers with mild gestational hyperglycemia and others without are 48% and 58%, respectively (Verd et al. 2016). At 5% level of significance, a minimum sample size of 1669 participants was required to attain 90% power to detect an expected odds ratio of 0.7 between the two groups. The estimated sample size was derived using the Kelsey formula (Kelsey JL et al. 1996).

A final sample size of 2020 pregnant women were adopted at baseline, after accounting for a 10% non-response rate and a further 10% attrition during the follow up period. Based on the population of the three recruitment cities (General Statistics Office 2015), the sub-sample sizes assigned to Ha Noi (total population over 8 million), Hai Phong and (about 3 millions) Ho Chi Minh City (more than 8 millions) were 900, 300, and 820, respectively. Participants were consecutively recruited from the three regions, which include the five district hospitals and one obstetric hospital, until the desired sampling quota was reached.

3.4. Data collection procedures

Recruitment of participants

During the antenatal care attendance in the second trimester (about 20 weeks), pregnant women were approached by trained research assistants to check for their eligibility before inviting them to participate in the cohort study.

The inclusion criteria were:

• permanent residents in one of the recruitment areas; have attended antenatal care and plan to deliver at one of the recruitment hospital;

- \geq 18 years of age;
- at 24 to 28 weeks of gestation;
- with a singleton pregnancy;
- be able to read the information sheet and sign the consent form.

All eligible pregnant women who met the above inclusion criteria were invited to participate, given the information letter (<u>Appendix H</u>) and asked to sign the informed consent form (<u>Appendix I</u>). Women who had met the following exclusion criteria were excluded from the study:

- became pregnant after infertility treatment including in-vitro fertilization or intrauterine insemination;
- deemed ineligible due to illness or other health conditions following advice from their medical doctors;
- were advised not to breastfeed their infants for medical reasons of mother or infant;
- terminated her pregnancy; experienced a stillbirth or infant death during the following up period;

In total, 2248 pregnant women who met the inclusion criteria were invited, 218 (9.7%) refused participation, and 2030 consented to take part in the study. The response rate was 90.3%, and no significant difference in mean age was found between participants and non-participants (p-value 0.991).

Baseline interview

At the six hospitals, the participants who were at 24 to 28 weeks of gestation were face-to-face interviewed by research assistants via a structured questionnaire. Socio-demographic and personal characteristics, such as maternal age, education, occupation, parity, maternal smoking and physical activity during pregnancy, were solicited from the participants using validated instruments. Maternal anthropometric and GDM status were also assessed following appropriate guidelines. The recruitment process took about seven months to complete. The structured questionnaire at baseline took approximately 30 minutes to complete. A copy of this questionnaire is given in <u>Appendix C</u>.

Hospital discharge assessment

Mothers and their newborns were assessed before hospital discharge. Information on infant's and mother's health, including complications during pregnancy, preterm birth, mode of delivery, birthweight, infant gender and admission to neonatal intensive care, was extracted from medical records. Mothers were asked about timing of first feed, prelacteal feeds (if any), early formula feeding during hospital stay (if any) and breastfeeding practices at this time. The discharge questionnaire required about 30 minutes to complete; a copy of which is given in <u>Appendix D</u>. An appointment was then made for a subsequent home visit one month after hospital discharge.

Four follow up surveys

The mothers and their infants were visited at their residence at one, three, six and twelve months postpartum to assess the feeding practices, infant health and hospitalisation. After completing each survey, data enumerators set up for the next appointment time and sent an invitation letter to remind the participants. Another reminder via telephone close to the interview date was made by the data enumerators. It took 25 to 30 minutes to complete each follow up survey. The follow up survey questionnaire is given in <u>Appendix E</u>.

Figure 3.1 summarizes the recruitment and follow up flowchart of participants, recording the number of women in each survey, as well as the reason for exclusion or loss of follow up. Nineteen mother-child dyads including 7 from Ha Noi, 5 from Hai Phong, and 7 from Ho Chi Minh City, were excluded due to serious maternal health problems such as having HIV, pregnancy termination, or stillbirth and infant deaths during the data collection phase. The drop-out rates of Ha Noi and Hai Phong were low at 7.2% and 9.9% respectively, but the rate was high at 24.8% in Ho Chi Minh City due to a variety of reasons such as delivery at another hospital in the city or in their hometown, return to work, change in contact details during the following-up period. Finally, the number of participants remained at the three sites was 1715, leading to a retention rate of 84.9% for the whole sample. There were six women with diabetes before pregnancy (1 mother from Ha Noi, and 5 mothers from Ho Chi Minh city) were further excluded, leaving n=1709 as the final sample size for data analysis.

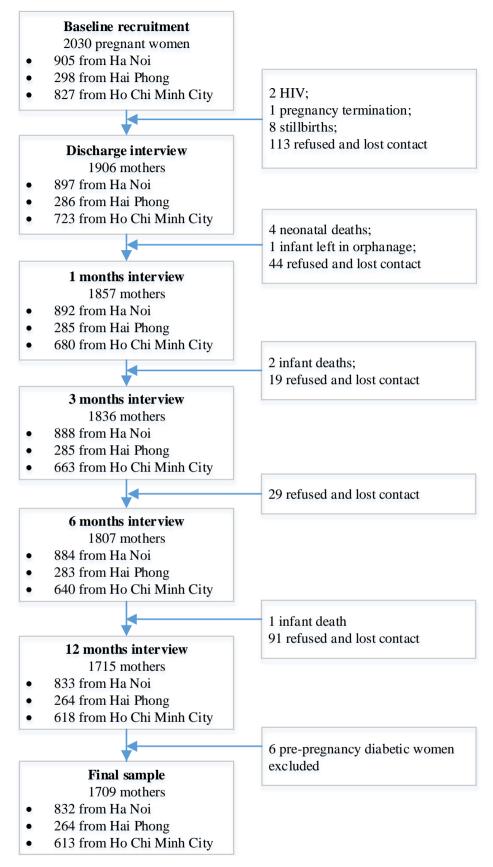


Figure 3.1: Recruitment and follow-up flow-chart of the participants

3.5. Data collection instruments

Participants were assessed using the instruments described in <u>Table 3.1</u>.

Measures	Instrument	Assessment
Demographic and personal characteristics such as	Structured	Baseline
age, education level, occupation, and parity	questionnaire	
Gestational diabetes mellitus	Clinical	Baseline
	assessment	
Physical activity during pregnancy	Pregnancy	Baseline
	Physical	
	Activity	
	Questionnaire	
Maternal anthropometric assessment: pre	Anthropometric	Baseline
pregnancy body mass index (maternal height, pre-	Assessment	Discharge
pregnancy weight); and gestational weight gain	Medical	
(pre-pregnancy weight, pre-delivery weight)	records	
Maternal passive smoking status	Structured	Baseline
	questionnaire	
Obstetric and birth outcomes: complications during	Medical	Discharge
pregnancy, preterm birth, still birth, mode of	records	
delivery, gestational weight gain, infant gender,		
birthweight, and admission to neonatal intensive		
care		
Breastfeeding and prelacteal feeds: early initiation,	Breastfeeding	Discharge,
prelacteal feeds, 'any/predominant/exclusive'	questionnaire	1, 3, 6 and
breastfeeding at different time points and		12 months
breastfeeding cessation		
Infant hospitalisation, diarrhoea and lower	Structured	1, 3, 6 and
respiratory tract infection	questionnaire	12 months

 Table 3.1: Data collection instruments

	Medical records	
Other infant's and mother's implications	Medical records	Discharge, 1, 3, 6 and 12 months

Demographic and personal characteristics: Information on age, education level, occupation, marital status, as well as contact details (address, phone numbers) were collected using a structured questionnaire.

Gestational diabetes mellitus: All pregnant women were invited to check their glucose-metabolic status using the 75-gram oral glucose tolerance test during the baseline interview, which was between 24 and 28 weeks of gestation. By collecting three blood samples at fasting, 60 and 120 minutes, GDM status was then confirmed positive, if at least one glucose value meets the thresholds: fasting plasma glucose \geq 5.1 mmol/L, 1-hour plasma glucose \geq 10.0 mmol/L, 2-hour plasma glucose \geq 8.5 mmol/L, according to the 2013 diagnostic criteria of the WHO and the 2010 diagnostic criteria of the International Association of Diabetes and Pregnancy Study Groups (World Health Organization 2013a; International Association of Diabetes Pregnancy Study Groups Study Groups Consensus Panel et al. 2010).

Pregnancy physical activity assessment: The validated Vietnamese version of the Pregnancy Physical Activity Questionnaire was used to assess the habitual physical activity and sedentary behaviour (Ota et al. 2008). The PPAQ measures the duration, frequency, and intensity of different domains and levels of physical activity during

pregnancy. It is a semi-quantitative questionnaire that solicited the time spent participating in 32 activities, including household/caregiving (13 activities), occupational (5 activities), sports/exercise (8 activities), transportation (3 activities) and inactivity (3 sedentary activities). For each activity/inactivity, respondents were asked to select a category with the nearest amount of time spent per day or per week. The possible duration ranged from 0 to 6 or more hours per day. An open-ended section was appended to allow listing of additional activities not covered by the PPAQ. Please refer to <u>Appendix C</u> for the questions and response categories.

Maternal anthropometric assessment: Height was measured at the baseline interview using a stadiometer to the nearest 1mm. Pre-pregnancy weight was retrieved from the first antenatal examination using medical records. Pre-pregnancy body mass index (kg/m²) then was calculated using pre-pregnancy weight and height recorded. Total gestational weight gain (kg) was assessed by subtracting the pre-pregnancy weight (first examination) from the pre-delivery weight (last examination) taken from medical records at discharge interview.

Passive smoking assessment: At baseline assessment, information on cigarette passive smoking during pregnancy was acquired using the WHO-STEPS questions (World Health Organization 2008b).

Breastfeeding information: Definitions of the WHO were adopted for this study: see <u>Table 3.2</u> (World Health Organization 2008a). The validated questionnaire was taken from those used in previous studies in Vietnam and China (Duong, Binns, and Lee 2004; Duong, Lee, and Binns 2005; Duong, Binns, and Lee 2005; Tang, Lee, and

Binns 2015b, 2015a). At discharge, one, three, six and twelve months postpartum, information on breastfeeding practices was collected (Tang et al. 2014).

Category	Requires that the child	Permits the child to	Does not allow
	received	receive	the child to
			receive
Exclusive	Breastmilk (including	Prescribed drops or	Anything else
breastfeeding	direct or expressed	syrups (vitamins,	
	mother milk, from wet	mineral supplements or	
	nurse or banked	medicines)	
	breastmilk)		
Predominant	Breastmilk (including	Liquids (water and	Anything else
(Full)	direct or expressed	water-based drinks, fruit	(in particular
breastfeeding	mother milk, from wet	juice, oral rehydration	non-human
	nurse or banked	solutions), ritual fluids	milk, solid
	breastmilk) as the	(in limited quantities)	foods, food-
	predominant source of	and drops or syrups	based fluids)
	nourishment	(vitamins, minerals,	
		medicines)	
Any	Some breastmilk	Any food or liquid	
breastfeeding		including non-human	
		milk or other infant food	

Table 3.2: Definitions of breastfeeding

Ever	Breastmilk or colostrum	
breastfeeding	received on at least one	
	occasion	

Source: Indicators for assessing infant and young child feeding practices: Part 1-Definition: Conclusions of a consensus meeting held 6–8 November 2007 in Washington D.C. (World Health Organization 2008a)

Infant hospitalisation, diarrhoea and lower respiratory tract infection: Information on hospital admission was collected at the one, three, six, and twelvemonth follow-up interviews using the question "Has your baby had any inpatient admission since the last interview?" Details on length of hospital stay and health problems including diarrhoea and lower respiratory tract infection were also solicited from the mothers. Medical records were used to validate such illness outcomes and hospital admission whenever feasible. A diarrhoea episode was defined as "the passage of three or more loose or liquid stools per day, or more frequently than is normal for the individual" (World Heatlh Organization 2017). Symptoms for a lower respiratory tract infection were "at least one specific lower respiratory tract sign (fast or difficulty breathing, wall indrawing) and/or abnormal auscultatory findings chest (crackles/crepitations or bronchial breath sounds)" (Roth et al. 2008).

Other infant's and mother's implications: Problems that happened with the foetus, infants and mothers during the following-up period, such as stillbirth, miscarriage, pregnancy termination, infant death were collected at discharge, one, three, six and twelve months. The structured questionnaire together with medical records were used to validate such information.

3.6. Data management and statistical analysis

Data was manually coded then entered to Epidata version 3.1 by research assistants who were also responsible for checking the missing information. The candidate was responsible for verification of data accuracy and data management, as well as data checking and correct transcription of information from paper records to an electronic database. Hard copies of all questionnaires were kept in a locked filing cabinet in an office accessible to the investigators only. Information was combined across the six hospital sites. The electronic data was stored in the candidate's laptop and backed up at the network R drive provided by Curtin University, both with password protection, and only accessible by the chief investigators. Data was de-identified prior to statistical analysis. Only aggregated data were reported.

After data cleaning, comparisons were undertaken between subgroups of interest via descriptive statistics, univariate parametric and non-parametric statistical methods, by using chi-square test (or Fisher's exact test) for categorical variables, and either independent t-test/ANOVA (or Mann-Whitney U-test and Kruskal–Wallis test) for continuous variables.

Logistic regression analyses were performed to determine maternal and other factors associated with binary outcomes such as early breastfeeding initiation, prelacteal feeds, early formula feeds, and types of breastfeeding at different time points, as well as infant hospitalisation and infant illness outcomes. The Kaplan-Meier method was used to estimate the distribution of breastfeeding duration, and log-rank test was used to compare the difference in breastfeeding cessation between groups. Bivariate Cox and logistic models were used initially and followed by multivariable models. Variables for the multivariable regression models included maternal age, maternal education, employment status, parity, mother's passive smoking, pre pregnancy body mass index, GDM, gestational weight gain, delivery method, gestational age, infant gender, birthweight, physical activity levels, and admission to neonatal intensive care. Crude and adjusted estimates (odds ratios for logistic models; hazard ratios for Cox models) and associated 95% confidence intervals were reported. Different sets of confounding factors corresponding to each outcome variable of interest in the multivariable analyses were described and discussed in each publication. All statistical analyses were conducted using the SPSS package version 22 (IBM Corp 2013)

3.7. Ethics

This study was part of the large project "Maternal lifestyle and nutritional status in relation to pregnancy and child health outcomes: A multi-centre prospective cohort study in Vietnam", approved by the Curtin Human Research Ethics Committee (approval number HR32/2015) (Appendix F) and Hai Phong University of Medicine and Pharmacy Human Research Ethics Committee (No. 05/PHUMPRB) (Appendix G).

An information sheet, written in plain language, was distributed and verbally explained to potential participants (<u>Appendix H</u>). It provided information about the purposes and nature of the larger project, assessment procedure, and contact details of the chief investigators to seek further information and clarification if required. Participation was entirely voluntary and consented participants were free to withdraw at any time or

decline to answer any question without prejudice. The completed consent form was signed and witnessed before enrolment (<u>Appendix I</u>). Information provided by participants was treated as completely confidential and not released to the hospitals. Each participant was allocated a unique identity number before being de-identified. Their contact details such as name, address, and mobile phone numbers of themselves and one family members were kept in a separate electronic file. All identifiable information of participants was coded and securely stored, as addressed previously in the data management section. Data were summarized and reported in aggregated format only without releasing the identity of individual participants. Those participants who reported breastfeeding problems or difficulties were advised to consult their medical doctor. Study findings were disseminated to the public through publications in academic journals. See <u>Appendix K</u> for other details on poster and oral presentations on part of the study findings.

Chapter 4: Results and Discussion

This chapter presents results of the thesis, addressing the four objectives [2-5] which were stated in Chapter 1. Findings and the discussions had been published in four papers as listed below. The statement of primary contribution of the first author and the permissions to include the four publications in this thesis can be found in the <u>Appendix A</u>. The permissions to reproduce the material from the publishers can be found in the <u>Appendix B</u>.

4.1. Association between gestational diabetes and breastfeeding

Previous studies have reported that mothers with gestational diabetes mellitus have lower rates of 'exclusive breastfeeding', and had shorter 'exclusive breastfeeding' duration compared to those without gestational diabetes. However, the effects of gestational diabetes on 'any breastfeeding' rates and duration have been studied less often, especially in developing countries. This is the first study to examine the association of gestational diabetes mellitus and breastfeeding duration in Vietnam, using a prospective cohort. Our study found that the rate of 'any breastfeeding' at twelve months was lower, and the breastfeeding duration was also shorter in the gestational diabetes women compared to the other mothers. Rates of 'exclusive/predominant breastfeeding' were lower, but not significantly different due to the small numbers of 'exclusive/predominant breastfeeding' in Vietnamese women. We have suggested that mothers with gestational diabetes need extra support to maintain breastfeeding duration. The content of this section is covered by the following published paper, which addresses the **Objective 2**, to assess the association between gestational diabetes and breastfeeding outcomes including early breastfeeding initiation, prelacteal feeding, 'any' breastfeeding at specific time points and breastfeeding cessation.

Citation:

Nguyen, P. T. H., C. W. Binns, C. L. Nguyen, A. V. V. Ha, T. K. Chu, D. V. Duong, D. V. Do, and A. H. Lee. "Gestational Diabetes Mellitus Reduces Breastfeeding Duration: A Prospective Cohort Study." *Breastfeed Med* 14, no. 1 (Jan/Feb 2019): 39-45. <u>http://dx.doi.org/10.1089/bfm.2018.0112</u>. [Impact factor: 1.521]

Gestational Diabetes Mellitus Reduces **Breastfeeding Duration:** A Prospective Cohort Study

Phung Thi Hoang Nguyen,^{1,2} Colin W. Binns,² Cong Luat Nguyen,^{2,3} Anh Vo Van Ha,^{2,4} Tan Khac Chu,^{2,5} Dat Van Duong,⁶ Dung Van Do,¹ and Andy H. Lee²

Abstract

Background: Gestational diabetes mellitus (GDM) and its complications are major concerns because of the negative effects of GDM during antenatal period and on the future health of mothers and infants. Breastfeeding is beneficial for GDM mothers and their babies to reduce future health risks. Little is known about the link between GDM and the duration of "any" breastfeeding. Therefore, the aim of this study was to investigate the relationship between GDM and the duration for which Vietnamese women breastfeed their babies postpartum. Materials and Methods: A prospective cohort of 2,030 pregnant women between 24 and 28 weeks of gestation was recruited. GDM status was determined using a 75 g oral glucose tolerance test. Included mothers were then followed up from discharge after childbirth until 12 months postpartum to determine their breastfeeding duration. Kaplan-Meier estimates, log-rank tests, logistic and Cox regression models were used to examine the association between GDM and breastfeeding outcomes.

Results: In our cohort, 94.4% of all women reported "any" breastfeeding at discharge and 72.9% of women were still breastfeeding at 12 months postpartum. The risk of early breastfeeding cessation was higher in GDM women than their non-GDM counterparts after adjustment for demographic factors (hazard ratios [HR]=1.39, 95% confidence intervals [CI] = 1.13–1.71, p = 0.002), and all potential confounding factors (HR = 1.38, 95%) CI = 1.12 - 1.70, p = 0.002). There were no significant differences in breastfeeding outcomes at discharge (early initiation, prelacteal feeding, and "any" breastfeeding rate) between GDM and non-GDM mothers.

Conclusions: GDM was associated with shorter breastfeeding duration. Women with GDM require ongoing support after hospital discharge to maintain long-term breastfeeding.

Keywords: breastfeeding, gestational diabetes mellitus, prospective cohort, Vietnam

Introduction

▼ ESTATIONAL DIABETES MELLITUS (GDM) is defined by GESTATIONAL DIABETES MELLITOS (CLUB) the World Health Organization (WHO) as carbohydrate intolerance resulting in hyperglycemia with onset or first recognition during pregnancy.¹ The prevalence of GDM is increasing worldwide, which can have long-term effects on maternal health. In 2016, the reported prevalence of GDM was highest in the Middle East and North African region at 12.9% (8.3-24.5%), followed by Southeast Asia at 11.7% (8.1–18.3%).² However, a recent meta-analysis of the prevalence of GDM in Eastern and Southeastern Asia indicated that the pooled prevalence of GDM was 10%, and Vietnam had the highest prevalence at 20%.³

It is well documented that mothers with GDM have higher rates of gestational hypertension, preeclampsia, and later type 2 diabetes.^{4,5} The health of infants may also be affected during the perinatal period with increased rates of macrosomia, neonatal hypoglycemia, as well as the future development of obesity and chronic diseases.^{5,6} Previous studies have suggested that women with GDM who breastfeed their infants are associated with a lower risk of adverse health

 ¹Faculty of Public Health, University of Medicine and Pharmacy at Ho Chi Minh City, Ho Chi Minh City, Vietnam.
 ²School of Public Health, Curtin University, Perth, Western Australia, Australia.
 ³National Institute of Hygiene and Epidemiology, Hanoi, Vietnam.

⁴Department of Environmental and Occupational Health, Pham Ngoc Thach University of Medicine, Ho Chi Minh City, Vietnam. ⁵Faculty of Public Health, Hai Phong University of Medicine and Pharmacy, Hai Phong, Vietnam.

⁶Department of Sexual and Reproductive Health, United Nations Population Fund, Hanoi, Vietnam.

outcomes.^{7–12} Similarly, results from a meta-analysis indicated that breastfed infants were less likely to develop type 2 diabetes later in life compared with their nonbreastfed counterparts.¹³

Infants born from GDM mothers are more likely to suffer from neonatal complications such as preterm birth, low birth weight, admission to intensive care unit, which result in delaying breastfeeding at discharge.¹⁴ Besides, mothers with GDM are at higher risk of having lactation difficulties including pain after caesarean section, breast engorgement, obstetric complications, and delayed onset of lactogenesis II.^{7,15–18} Therefore, rates of exclusive and predominant breastfeeding seemed to be lower for mothers with GDM at hospital discharge.^{19–21} However, previous studies have shown inconsistent results concerning the impact of GDM on "any" breastfeeding duration.^{22–26} There has also been a lack of studies in Asia, apart from two studies in Singapore and India, where the prevalence of GDM was rising.^{25,27} The objective of this study was to investigate the association between GDM and "any" breastfeeding duration within 12 months postpartum in Vietnamese women.

Materials and Methods

Design

This study utilized data from a multicenter prospective cohort study on maternal lifestyle and diet in relation to pregnancy, postpartum, and infant health outcomes in Vietnam.²⁸ Data were collected from August 2015 to December 2017, at six hospitals across three cities of Vietnam. A total of 2,248 pregnant women were invited at their antenatal care visits between 24 and 28 gestational weeks; among them, 218 women refused (9.7%) and 2,030 (90.3%) agreed to participate in the study. No difference in mean age was found between participants and nonparticipants. Detailed information about the recruitment and the catchment area, including a flowchart of the cohort, was given elsewhere.²⁸ These women and their babies then were followed up at hospital discharge (after child birth), and at home at 1, 3, 6, and 12 months postpartum. The study protocol was approved by the Curtin University Human Research Ethics Committee (HR32/2015) and Hai Phong University of Medicine and Pharmacy Human Research Ethics Committee (No. 05/PHUMPRB).

Participants

Participants were pregnant women who (1) were permanent residents in the study locations, $(2) \ge 18$ years of age, (3) at 24–28 weeks of gestation, (4) had a singleton pregnancy, (5) did not have any serious preexisting health conditions (as indicated in medical records), and (6) were able to read the information sheet and sign the consent form. However, during the course of the study, 25 women were removed from the analysis based on our exclusion criteria, as follows: (1) with serious maternal health problems or who did not otherwise allow their babies to be breastfeed (n=2 with human immunodeficiency virus, n=1 baby transferred to an orphanage); (2) who terminated their pregnancy because of intrauterine growth restriction (n=1), endured a still birth (n=8) or infant death within 12 months (n=7); and (3) mothers with prepregnancy type 1 or type 2 diabetes (n=6).

Main exposure

The 2-hour 75 gram oral glucose tolerance test (2h 75 g OGTT) was used to determine the GDM status of participants. It is routine practice at the participating hospitals for all mothers to have the 2h 75 g OGTT between 24 and 28 weeks of gestation. The test involves collecting three blood samples at fasting, at 60 and 120 minutes. As indicated by the criteria from the International Association of Diabetes and Pregnancy Study Groups for GDM, GDM is evident if at least one glucose value is above the thresholds. The thresholds are as follows: fasting plasma glucose $\geq 5.1 \text{ mmol/L}$, 1-hour plasma glucose $\geq 10.0 \text{ mmol/L}$, and 2-hour plasma glucose

Outcome measures

In this study, breastfeeding practices were defined according to the WHO criteria. Reference to "any" breastfeeding meant "when a child had received breastmilk (direct from the breast or expressed or stored breastmilk) with or without other drink, formula or other infant food." Early initiation of breastfeeding signified the situation where "the mother puts her newborn to the breast within one hour of birth." Prelacteal feeds were categorized as any feeds given to the infants before the initiation of mother's breastfeeding.³⁰

Infant feeding was assessed in five face-to-face interviews through the question "How are you feeding your baby?" at discharge, 1, 3, 6, and 12 months. Breastfeeding duration was recorded in weeks by asking "How old was your baby when you stopped breastfeeding?" Early initiation of breastfeeding and prelacteal feed were recorded at hospital discharge using the following questions "What was your baby's first feed after he/she was born?" and "How long after delivery did you first breastfeed your baby?"

Other variables

Factors to be considered as confounders were determined from the literature.^{23,24,26,31} These included maternal demographic characteristics (age [years], occupation, education, and parity) collected at the baseline interview. Obstetric complications and birth outcomes were obtained from medical records at hospital discharge, including gestational age (weeks), birth weight (g), caesarean section (yes/no), and infant admission to neonatal intensive care unit (yes/no).

Statistical analysis

The main outcome measure was "any" breastfeeding duration and the primary exposure was GDM status. Data were analyzed using the IBM SPSS package version 22 (IBM, Armonk, NY). Group comparisons were made between women with and without GDM using the chi-square test for categorical variables and the *t* test for continuous variables. Kaplan–Meier curves were used to compare breastfeeding duration for subgroups of interest. Crude and adjusted hazard ratios (HR) and associated 95% confidence intervals (CI) were reported using Cox's regression model. Logistic regression with odds ratio was used for the multivariable analysis of breastfeeding rates. Covariates included in the regression models were maternal age, occupation, maternal education, parity, gestational age, birth weight, caesarean section, and infant admission to neonatal intensive care unit. The rationale

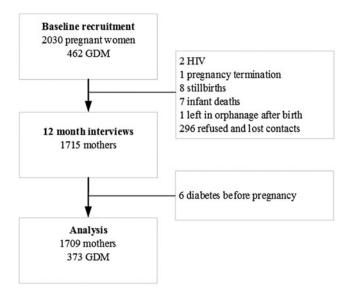


FIG. 1. Flowchart of included participants.

was to ascertain the association between GDM and breastfeeding outcomes accounting for the effects of such mediators and confounding factors.

Results

A total of 2,030 pregnant women (462 GDM, 1,561 non-GDM, and 7 prepregnancy diabetes) were recruited at baseline. In addition to the 25 women excluded based on the previously mentioned exclusion criteria, 296 women subsequently refused to participate or were unable to follow-up during the 12-month postnatal period. The final sample consisted of 1,709 women (Fig. 1). There were no differences in maternal age, parity, and other demographic characteristics between the loss to follow-up group and the completion group, except occupation and education level (p < 0.05).

Table 1 describes the demographic and perinatal characteristics of participants with GDM (n=373) and without GDM (n=1,336). In the GDM group (21.8% of the final sample), 17 women were diagnosed as having diabetes according to the diagnostic criteria of WHO 2013.³² Women with GDM were significantly older, had shorter gestation, and were more likely to have caesarean section compared with those without GDM.

In Table 2, other breastfeeding outcomes namely rate of early breastfeeding (within 1 hour), rate of prelacteal feed, rates of "any" breastfeeding at discharge, at 1, 3, 6, and 12 months postpartum were compared between GDM and non-GDM women. About one in three women initiated breastfeeding within the first hour of delivery, and 56.6% of the infants received something other than breast milk within 24 hours of birth. The "any" breastfeeding rate at discharge was 91.4%, and nearly 73% of women still breastfed at 12 months. Breastfeeding rates at 1, 3, and 6 months were higher in the non-GDM group but no significant differences were found after adjustments for first demographic factors, and second for all confounders, with the exception at 12 months postpartum (Table 2).

Only 18.8% of women "exclusively" breastfed and 20.8% of women "predominantly" breastfed at discharge, and the rates of "exclusive" and "predominant" breastfeeding at 6 months were 2.0% and 2.5%, respectively. "Exclusive" and "predominant" breastfeeding rates at the various time points were lower among GDM women and for early initiation of breastfeeding, but not statistically different from those of the non-GDM group.

Assuming all women started breastfeeding at the same point after delivery (week 0), results from the rank-sum test showed a significant difference between the two groups of women (p = 0.0008). That is, women with GDM had shorter

TABLE 1. CHARACTERISTICS OF PARTICIPANTS WITH AND WITHOUT GESTATIONAL DIABETES (N=1,709)

Variables	Total	GDM^{a}	Non-GDM	р
Total, <i>n</i> (%)	1,709 (100)	373 (21.8)	1,336 (78.2)	
Maternal age, mean \pm SD	27.5 ± 5.3	29.2 ± 5.4	27.0±5.1	< 0.001
Occupation, n (%)				
Farmers	257 (15.0)	47 (12.6)	210 (15.7)	0.098
Workers	682 (39.9)	151 (40.5)	531 (39.8)	
Office and technical staff	401 (23.6)	103 (27.6)	298 (22.3)	
Sales worker	276 (16.1)	50 (13.4)	226 (16.9)	
Housewife/unemployed	93 (5.4)	22 (5.9)	71 (5.3)	
Maternal education, $n(\%)$				
Secondary school or lower	574 (33.6)	133 (35.7)	441 (33.0)	0.627
High school	445 (26.0)	95 (25.5)	350 (26.2)	
College/university or above	690 (40.4)	145 (38.8)	545 (40.8)	
Parity, n (%)				
0	655 (38.3)	134 (35.9)	521 (39.0)	0.111
1	636 (37.2)	156 (41.8)	480 (35.9)	
≥2	418 (24.5)	83 (22.3)	335 (25.1)	
Gestational age, mean \pm SD	38.9 ± 1.3	38.7 ± 1.3	38.9 ± 1.3	0.047
Birth weight, mean \pm SD	$3,146.2 \pm 395.0$	$3,161.5 \pm 416.4$	$3,141.9 \pm 388.8$	0.396
Caesarean section, n (%)	653 (38.2)	165 (44.2)	488 (36.5)	0.007
Infant admitted to NICU, n (%)	44 (2.6)	12 (3.2)	32 (2.4)	0.376

^aGDM is confirmed based on criteria of the International Association of Diabetes and Pregnancy Study Groups criteria.²⁹ GDM, gestational diabetes mellitus; SD, standard deviation; NICU, neonatal intensive care unit.

TABLE 2. BREASTFEEDING OUTCOMES FOR MOTHERS WITH AND WITHOUT GESTATIONAL DIABETES (N=1,709)

Variables	<i>Total,</i> n (%)	<i>GDM</i> ^a , n (%)	Non-GDM, n (%)	OR (95% CI)	Adjusted ^b OR (95% CI)	Adjusted ^c OR (95% CI)
Early breastfeeding ^d	603 (35.3)	122 (32.7)	481 (36.0)	0.86 (0.67-1.10)	0.88 (0.68–1.13)	0.97 (0.72–1.30)
Prelacteal feeding	966 (56.5)	223 (59.8)	743 (55.6)	1.19 (0.93–1.51)	1.18 (0.92–1.50)	1.09 (0.82–1.44)
Breastfeeding at discharge	1,562 (91.4)	344 (92.2)	1,218 (91.2)	1.15 (0.75–1.82)	1.07 (0.69–1.66)	1.18 (0.75–1.85)
Breastfeeding at 1 month	1,681 (98.4)	364 (97.6)	1,317 (98.6)	0.58 (0.25–1.48)	0.59 (0.26–1.34)	0.60 (0.25–1.43)
Breastfeeding at 3 months	1,596 (93.4)	340 (91.2)	1,256 (94.0)	0.66 (0.42–1.04)	0.68 (0.44–1.06)	0.68 (0.43–1.08)
Breastfeeding at 6 months	1,488 (87.1)	313 (83.9)	1,175 (88.0)	0.72 (0.51–1.00)	0.79 (0.56–1.11)	0.80 (0.57–1.13)
Breastfeeding at 12 months	1,228 (72.9)	243 (65.2)	985 (73.7)	0.67 (0.52–0.86)	0.65 (0.50-0.84)	0.66 (0.51–0.85)

^aGDM is confirmed based on criteria of the International Association of the Diabetes and Pregnancy Study Groups criteria.²⁹

^bAdjusted for maternal age, occupation, maternal education, and parity.

^cAdjusted for maternal age, occupation, maternal education, parity, gestational age, birth weight, caesarean section, and infant admission to Neonatal Intensive Care Unit.

^dBreastfeeding within 1 hour after birth.

OR, odds ratio; CI, confident interval.

duration of breastfeeding than the non-GDM women. The Kaplan–Meier curves comparing the difference in any breastfeeding duration within 12 months between GDM and non-GDM women are given in Figure 2.

The crude model without covariates suggested that GDM was associated with early breastfeeding cessation (HR = 1.41, 95% CI = 1.15–1.73, p = 0.001). After adjusting for both demographic factors and all potential confounders, the inverse association between GDM and breastfeeding duration remained significant (Table 3). Moreover, maternal age, occupation (office staff and housewives), maternal education, and caesarean section were found to be influencing factors on the breastfeeding duration, as evident from their corresponding adjusted HR (95% CI) given in Table 3. We further investigated glucose intolerance using the blood glucose levels from the 2 h 75 g OGTT, which showed their significant association with the early cessation of any breastfeeding; details of the Cox regression results are not presented for brevity.

Discussion

This study indicates that mothers with GDM tend to have shorter breastfeeding duration. Our findings from Vietnam are consistent with the literature reports from western countries.^{24,26,33} We also confirmed that glucose intolerance was significantly associated with early breastfeeding cessation.³⁴ However, the rate of "any" breastfeeding at discharge was the same for GDM and non-GDM mothers, similar to the results from the United States.^{19,35,36} Other studies that examined "any" breastfeeding duration by predominantly dividing into categorical scales found no differences, including two Asian studies.^{25,27,31,37,38}

Several studies have examined "exclusive/predominant/ full" breastfeeding outcomes. In comparison, despite the finding of this study that "exclusive" and "predominant" rates were slightly lower among GDM women at different time points, no significant differences were evident because

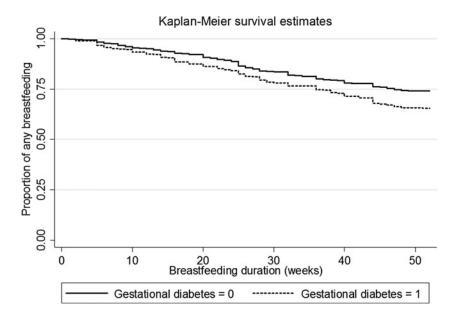


FIG. 2. Kaplan–Meier curves of any breastfeeding in the first 12 months postpartum for mothers with and without gestational diabetes.

Variables	Adjusted ^a HR (95% CI)	р	Adjusted ^b HR (95% CI)	р
Gestational diabetes mellitus	1.39 (1.13–1.71)	0.002	1.38 (1.12–1.70)	0.002
Maternal age (mean)	0.98 (0.96-1.00)	0.033	0.97 (0.95–0.99)	0.013
Occupation				
Farmers	1		1	
Workers	1.25 (0.93-1.67)	0.135	1.25 (0.93–1.67)	0.134
Office and technical staff	2.02 (1.38-2.95)	< 0.001	2.00 (1.37-2.91)	< 0.001
Sales worker	1.33 (0.95–1.87)	0.097	1.31 (0.93–1.84)	0.119
Housewife/unemployed	1.70 (1.10-2.63)	0.017	1.66 (1.07–2.56)	0.023
Maternal education				
Secondary school or lower	1		1	
High school	0.64 (0.51-0.81)	< 0.001	0.65 (0.51-0.82)	< 0.001
Post high school	0.40 (0.30-0.53)	< 0.001	0.40 (0.30-0.53)	< 0.001
Parity				
0	1		1	
1	0.98 (0.79–1.22)	0.840	0.98 (0.79–1.23)	0.888
≥2	0.78 (0.58–1.03)	0.079	0.79 (0.60–1.05)	0.110
Gestational age (mean)			0.93 (0.86-1.00)	0.050
Birth weight (mean)			1.00 (1.00–1.00)	0.470
Caesarean delivery			1.22 (1.01–1.47)	0.042
Infant admitted to NICU			0.93 (0.52–1.68)	0.815

TABLE 3. ADJUSTED HAZARD RATIOS OF GESTATIONAL DIABETES MELLITUS AND BREASTFEEDING DURATION USING COX'S REGRESSION (N=1,709)

^aAdjusted for maternal age, occupation, maternal education, and parity.

^bAdjusted for maternal age, occupation, education, parity, gestational age, birth weight, caesarean section, and infant admission to neonatal intensive care unit.

HR, hazard ratio.

of their very low rates in Vietnamese women.^{18–21,35} Although two previous studies mentioned GDM and breastfeeding in Asia,^{25,27} this is the first study in a developing country that examined the association between GDM and both short- and long-term breastfeeding outcomes. Strengths of this study are as follows: multicenter longitudinal study with a large sample size, involving prospective measurements of breastfeeding duration (weeks) with five times interviews from discharge to 12 months; standard definitions of WHO were applied for breastfeeding indicators; GDM status was assessed at baseline using the International Association of Diabetes and Pregnancy Study Groups criteria; and use of regression models adjusting for the effects of demographic and other plausible confounding factors.

The possible causes of adverse breastfeeding outcomes at discharge among GDM women in previous reviews include the following: the higher rates of obstetric and neonatal complications for both infants and GDM mothers, and delays in the onset of lactogenesis II.^{7,15} Consequently, the suboptimal breastfeeding at hospital discharge lead to early breastfeeding cessation.8 Women with insulin-treated GDM were less likely to breastfeed than other women.²¹ Although the advantages of breastfeeding for GDM women had been documented, GDM status was not associated with the perceived benefits of breastfeeding and breastfeeding duration.²² Recently, a study about breastfeeding knowledge, attitudes, and beliefs during pregnancy and hospital breastfeeding experiences found that women with GDM were less likely to say that "breastfeeding is the best way to feed an infant," and more likely to say "their physicians prefer formula."³⁹ However, programs that aimed to educate and support them with breastfeeding showed effectiveness in terms of increasing breastfeeding duration.⁴⁰

There are several limitations to be considered when interpreting the results of this study. Although participants were recruited from six hospitals of three cities, the sample might not necessarily be representative of the entire Vietnam. Moreover, the regression models focused on confounding factors related to maternal and birth outcomes, but not social, parental factors and professional supports. Information on any GDM treatment(s) was also not available that may affect a mother's decision to breastfeed.²¹

Conclusion

In this prospective cohort study of Vietnamese pregnant women, it was found that GDM was significantly associated with a shorter duration of any breastfeeding. Given the well-recognized benefits of breastfeeding for women and their infants, midwives and medical staff should be aware of the increased risk of early breastfeeding cessation among mothers with the condition. Extra support for these women to prolong and sustain their duration of breastfeeding after hospital discharge should be routinely provided.

Acknowledgments

The authors thank all women who participated in this study and the hospitals and data enumerators for their support in data collection.

Funding

This work was partially supported by Curtin University, Perth, Western Australia, Australia.

Disclosure Statement

No competing financial interests exist.

References

- 1. World Health Organization. Definition, diagnosis and classification of diabetes mellitus and its complications. Part 1: Diagnosis and classification of diabetes mellitus. *Report of a WHO Consultation* 1999.
- 2. Zhu Y, Zhang C. Prevalence of gestational diabetes and risk of progression to type 2 diabetes: A global perspective. *Curr Diab Rep* 2016;16:7.
- Nguyen CL, Pham NM, Binns CW, et al. Prevalence of gestational diabetes mellitus in Eastern and Southeastern Asia: A systematic review and meta-analysis. J Diabetes Res 2018;2018:6536974.
- 4. Kim C, Newton KM, Knopp RH. Gestational diabetes and the incidence of type 2 diabetes: A systematic review. *Diabetes Care* 2002;25:1862–1868.
- 5. Metzger BE, Lowe LP, Dyer AR, et al. Hyperglycemia and adverse pregnancy outcomes. *N Engl J Med* 2008;358: 1991–2002.
- 6. Sreelakshmi PR, Nair S, Soman B, et al. Maternal and neonatal outcomes of gestational diabetes: A retrospective cohort study from Southern India. *J Family Med Prim Care* 2015;4:395–398.
- Taylor JS, Kacmar JE, Nothnagle M, et al. A systematic review of the literature associating breastfeeding with type 2 diabetes and gestational diabetes. *J Am Coll Nutr* 2005; 24:320–326.
- Much D, Beyerlein A, Rossbauer M, et al. Beneficial effects of breastfeeding in women with gestational diabetes mellitus. *Mol Metab* 2014;3:284–292.
- 9. Gunderson EP. Impact of breastfeeding on maternal metabolism: Implications for women with gestational diabetes. *Curr Diab Rep* 2014;14:460.
- Yasuhi I, Soda T, Yamashita H, et al. The effect of highintensity breastfeeding on postpartum glucose tolerance in women with recent gestational diabetes. *Int Breastfeed J* 2017;12:32.
- Corrado F, Giunta L, Granese R, et al. Metabolic effects of breastfeeding in women with previous gestational diabetes diagnosed according to the IADPSG criteria. J Matern Fetal Neonatal Med 2017;30:1–4.
- 12. Aune D, Norat T, Romundstad P, et al. Breastfeeding and the maternal risk of type 2 diabetes: A systematic review and dose-response meta-analysis of cohort studies. *Nutr Metab Cardiovasc Dis* 2014;24:107–115.
- Horta BL, Loret de Mola C, Victora CG. Long-term consequences of breastfeeding on cholesterol, obesity, systolic blood pressure and type 2 diabetes: A systematic review and meta-analysis. *Acta Paediatr* 2015;104: 30–37.
- Hallowell SG, Rogowski JA, Spatz DL, et al. Factors associated with infant feeding of human milk at discharge from neonatal intensive care: Cross-sectional analysis of nurse survey and infant outcomes data. *Int J Nurs Stud* 2016;53:190–203.
- 15. De Bortoli J, Amir LH. Is onset of lactation delayed in women with diabetes in pregnancy? A systematic review. *Diabet Med* 2016;33:17–24.
- Gunderson EP. Breastfeeding after gestational diabetes pregnancy. *Diabetes Care* 2007;30:S161–S168.

- 17. Trout KK, Averbuch T, Barowski M. Promoting breastfeeding among obese women and women with gestational diabetes mellitus. *Curr Diab Rep* 2011;11:7–12.
- Sudasinghe BH, Wijeyaratne CN, Ginige PS. Long and short-term outcomes of Gestational Diabetes Mellitus (GDM) among South Asian women—A community-based study. *Diabetes Res Clin Pract* 2018. [Epub ahead of print]; DOI: 10.1016/j.diabres.2018.04.013.
- Chamberlain CR, Wilson AN, Amir LH, et al. Low rates of predominant breastfeeding in hospital after gestational diabetes, particularly among Indigenous women in Australia. *Aust N Z J Public Health* 2017;41:144–150.
- Haile ZT, Oza-Frank R, Azulay Chertok IR, et al. Association between history of gestational diabetes and exclusive breastfeeding at hospital discharge. *J Hum Lact* 2016; 32:NP36-43.
- Finkelstein SA, Keely E, Feig DS, et al. Breastfeeding in women with diabetes: Lower rates despite greater rewards. A population-based study. *Diabet Med* 2013;30:1094– 1101.
- 22. Wallenborn JT, Perera RA, Masho SW. Breastfeeding after gestational diabetes: Does perceived benefits mediate the relationship? *J Pregnancy* 2017;2017:9581796.
- 23. Hummel S, Vehik K, Uusitalo U, et al. Infant feeding patterns in families with a diabetes history—Observations from The Environmental Determinants of Diabetes in the Young (TEDDY) birth cohort study. *Public Health Nutr* 2014;17:2853–2862.
- Hummel S, Hummel M, Knopff A, et al. Breastfeeding in women with gestational diabetes. *Dtsch Med Wochenschr* 2008;133:180–184.
- Aris IM, Soh SE, Tint MT, et al. Associations of infant milk feed type on early postnatal growth of offspring exposed and unexposed to gestational diabetes in utero. *Eur J Nutr* 2015;56:55–64.
- Oza-Frank R, Chertok I, Bartley A. Differences in breastfeeding initiation and continuation by maternal diabetes status. *Public Health Nutr* 2015;18:727–735.
- Veena SR, Krishnaveni GV, Wills AK, et al. Glucose tolerance and insulin resistance in Indian children: Relationship to infant feeding pattern. *Diabetologia* 2011;54: 2533–2537.
- Nguyen CL, Nguyen PTH, Chu TK, et al. Cohort profile: Maternal lifestyle and diet in relation to pregnancy, postpartum and infant health outcomes in Vietnam: A multicentre prospective cohort study. *BMJ Open* 2017;7:e016794.
- 29. International Association of Diabetes and Pregnancy Study Groups Consensus Panel, Metzger BE, Gabbe SG, et al. International association of diabetes and pregnancy study groups recommendations on the diagnosis and classification of hyperglycemia in pregnancy. *Diabetes Care* 2010;33: 676–682.
- 30. World Health Organization. Indicators for assessing infant and young child feeding practices: Part 1-Definition: Conclusions of a consensus meeting held 6–8 November 2007 in Washington D.C. Available at http://apps.who.int/iris/ bitstream/10665/43895/1/9789241596664_eng.pdf (accessed August 5, 2018).
- Oza-Frank R, Moreland JJ, McNamara K, et al. Early lactation and infant feeding practices differ by maternal gestational diabetes history. *J Hum Lact* 2016;32:658–665.
- 32. World Health Organization. Diagnostic Criteria and Classification of Hyperglycaemia First Detected in Pregnancy. Geneva, Switzerland: World Health Organization, 2013.

- 33. Loewenberg Weisband Y, Rausch J, Kachoria R, et al. Hospital supplementation differentially impacts the association between breastfeeding intention and duration among women with and without gestational diabetes mellitus history. *Breastfeed Med* 2017;12:338–344.
- 34. Nommsen-Rivers LA. Does insulin explain the relation between maternal obesity and poor lactation outcomes? An overview of the literature. *Adv Nutr* 2016;7:407–414.
- Oza-Frank R, Gunderson EP. In-hospital breastfeeding experiences among women with gestational diabetes. *Breastfeed Med* 2017;12:261–268.
- Kachoria R, Oza-Frank R. Differences in breastfeeding initiation by maternal diabetes status and race, Ohio 2006– 2011. *Matern Child Health J* 2014;18:2226–2235.
- Bider-Canfield Z, Martinez MP, Wang X, et al. Maternal obesity, gestational diabetes, breastfeeding and childhood overweight at age 2 years. *Pediatr Obes* 2016;12:171–178.
- 38. Gunderson EP, Jacobs DR, Jr., Chiang V, et al. Duration of lactation and incidence of the metabolic syndrome in women of reproductive age according to gestational diabetes mellitus status: A 20-year prospective study in CARDIA

(Coronary Artery Risk Development in Young Adults). *Diabetes* 2010;59:495–504.

- Doughty KN, Ronnenberg AG, Reeves KW, et al. Barriers to exclusive breastfeeding among women with gestational diabetes mellitus in the United States. J Obstet Gynecol Neonatal Nurs 2018;47:301–315.
- Stuebe AM, Bonuck K, Adatorwovor R, et al. A cluster randomized trial of tailored breastfeeding support for women with gestational diabetes. *Breastfeed Med* 2016;11:504–513.

Address correspondence to: Phung Thi Hoang Nguyen, BPH, MPH Faculty of Public Health University of Medicine and Pharmacy at Ho Chi Minh City 217 Hong Bang Street District 5 Ho Chi Minh City 700000 Vietnam

E-mail: nthphungytcc@ump.edu.vn

4.2. Association between physical activity during pregnancy and breastfeeding

Previous studies have reported that maternal exercise provides numerous benefits for both mothers and infants during the preconception phase, delivery and postnatal period. Some studies investigated the association between postnatal exercises and breastmilk composition and volume, as well as breastfeeding duration, but found no association with postnatal physical activity and lactation. However, the impact of prenatal physical activity on breastfeeding was rarely examined, except for one qualitative study about the link between physical activity and breastfeeding decision. This is the first study to examine the association of maternal physical activity during pregnancy and breastfeeding cessation together with breastfeeding rate at twelve months postpartum, using a prospective cohort in Vietnam. Our study found that the rate of breastfeeding at twelve months was lower, and the breastfeeding duration was also shorter in the inactive women compared to the other mothers. We have suggested that expecting mothers should be more active during pregnancy, to have better breastfeeding outcomes.

The content of this section is covered by the published paper below, which addresses the **Objective 3**, to determine the rate of 'any' breastfeeding at twelve months postpartum, breastfeeding cessation and the association with physical activity during pregnancy for Vietnamese women.

Citation:

Nguyen, P. T. H., C. W. Binns, C. L. Nguyen, A. V. Van Ha, K. T. Chu, D. V. Duong, D. V. Do, and A. H. Lee. "Physical Activity During Pregnancy Is Associated with Improved Breastfeeding Outcomes: A Prospective Cohort Study." *Int J Environ Res Public Health* 16, no. 10 (May 16 2019). <u>http://dx.doi.org/10.3390/ijerph16101740</u>. [Impact factor: 2.468]



International Journal of Environmental Research and Public Health



Article Physical Activity During Pregnancy is Associated with Improved Breastfeeding Outcomes: A Prospective Cohort Study

Phung Thi Hoang Nguyen ^{1,2}, Colin W. Binns ^{2,*}, Cong Luat Nguyen ^{2,3}, Anh Vo Van Ha ^{2,4}, Khac Tan Chu ^{2,5}, Dat Van Duong ², Dung Van Do ¹ and Andy H. Lee ²

- ¹ Faculty of Public Health, University of Medicine and Pharmacy at Ho Chi Minh City, Ho Chi Minh City 700000, Vietnam; phungnh@gmail.com or nthphungytcc@ump.edu.vn (P.T.H.N.); dvdung@ump.edu.vn (D.V.D.)
- ² School of Public Health, Curtin University, Perth, WA 6845, Australia; luatcong.nguyen@postgrad.curtin.edu.au (C.L.N.); anhhvv@pnt.edu.vn (A.V.V.H.); cktan@hpmu.edu.vn (K.T.C.); datvanduonghanoi@gmail.com (D.V.D.); Andy.Lee@curtin.edu.au (A.H.L.)
- ³ National Institute of Hygiene and Epidemiology, Ha Noi 100000, Vietnam
- ⁴ Faculty of Public Health, Pham Ngoc Thach University of Medicine, Ho Chi Minh City 700000, Vietnam
- ⁵ Epidemiology Department, Hai Phong University of Medicine and Pharmacy, Hai Phong City 180000, Vietnam
- * Correspondence: c.binns@curtin.edu.au

Received: 1 March 2019; Accepted: 14 May 2019; Published: 16 May 2019



Abstract: Physical activity is important for health, but little is known about associations between physical activity during pregnancy and breastfeeding. The aim of this study was to investigate any association between antenatal physical activity and breastfeeding duration. A prospective cohort of 2030 Vietnamese women, recruited between 24 and 28 week-gestation was followed up to twelve months postpartum. Physical activity was determined using the pregnancy physical activity questionnaire at baseline interview. Data was available for 1715 participants at 12 months, a 15.5% attrition rate. At 12 months 71.8% of mothers were still breastfeeding. A total of 20.9% women met physical activity targets and those mothers undertaking higher levels of physical activity had a lower risk of breastfeeding cessation by twelve months [hazard ratios HR = 0.59 (95% CI 0.47–0.74), *p* < 0.001, and HR = 0.74 (0.60–0.92), *p* = 0.006; respectively] when compared to the lowest tertile. Similarly, women with increased levels of physical activity have higher rates of breastfeeding at twelve months, compared to the lowest level [odds ratio OR = 1.71 (95% CI 1.29–2.25) and 1.38 (1.06–1.79)]. Higher levels of physical activity by pregnant women are associated with improved breastfeeding outcomes.

Keywords: breastfeeding; breastfeeding duration; physical activity; pregnancy; prospective cohort; Vietnam

1. Introduction

Prenatal physical activity is associated with having a healthy pregnancy, and benefits obstetric and perinatal outcomes, including preventing excessive gestational weight gain, gestational diabetes, gestational hypertension, prenatal depression, and lower rates of instrument delivery [1–5]. The benefits of breastfeeding for both infant and maternal health have been well documented in numerous reviews [6–10].

The US Physical Activity Guidelines Advisory Committee has concluded that during pregnancy there is strong evidence that more physically active women are less likely to gain excessive weight during pregnancy, less likely to develop gestational diabetes or develop postpartum depression than their less active peers [11]. This committee also stated that it was likely that physical activity had no effect on lactation.

As both breastfeeding and physical activity are beneficial it would be reasonable to expect that mothers might want to do both [12]. There is some evidence for associations between physical activity during pregnancy and longer-term postpartum weight loss, lower rates of depression, improved quality of life, and longer breastfeeding [13–15]. Although there has been extensive research on the independent benefits of physical activity and breastfeeding for both mothers and infants, the association between these important issues has only rarely been studied [12,15]. Studies have explored the impact of physical activity during lactation on breastfeeding performance or on infant health or growth, but as yet there are no published reports of the association between physical activity during pregnancy and breastfeeding outcomes, including breastfeeding duration [16–20]. During the postpartum period interactions between lactation and physical activity together with diet on maternal weight and/or infant growth have examined [21,22]. Exclusive breastfeeding to around six months results in greater weight reduction than mothers who stopped breastfeeding earlier [22]. There has been one qualitative report of an association between sports women and improved breastfeeding outcomes [23]. Several professional organisations have indicated that postpartum exercise, and occasionally antenatal exercise are compatible with satisfactory lactation, although these are based on expert consensus and not on additional studies [1,24–27]. We were unable to find published quantitative studies of an association between antenatal exercise and breastfeeding, which resulted in this study.

Vietnam has a population of 95 million and over the past three decades had made great progress in improving overall health, including in reducing infant and maternal mortality [28]. The health system is one of the most efficient in terms of value or the resources used. Almost all deliveries in Vietnam take place within the formal health care system at health centres or district hospitals with referral available to tertiary provincial hospitals [28]. Within the Vietnamese culture, during childbirth and the postpartum period, mothers usually have extensive peer support through her family and community [29]. Breastfeeding initiation is very high, with almost all mothers, (98%) leaving the health care facility breastfeeding their infant [29,30]. However high rates of prelacteal feeding, and the early introduction of complementary foods, results in low rates of exclusive breastfeeding [31,32]. Increasingly infant formula is advertised in Vietnam and its use is increasing, particularly in the cities [33,34]. Most Asian countries, including Vietnam, are experiencing a trend towards increased weight gain in pregnancy, which while still low by Western standards, is associated with increased rates of gestational diabetes [35–37]. The objective of this study was to examine associations between physical activity during pregnancy and breastfeeding prevalence at, and breastfeeding cessation before, twelve months postpartum in Vietnamese women.

2. Materials and Methods

2.1. Design

A multi-centre prospective cohort study was undertaken between August 2015 and December 2017 at six hospitals across three cities in Vietnam [38]. A total of 2030 pregnant women were recruited during their antenatal care visits between 24 and 28 weeks of gestation. The baseline questionnaire completed at recruitment included the Pregnancy Physical Activity Questionnaire. After delivery, participants were followed up at hospital discharge and then at 1, 3, 6 and 12 months postpartum. Detailed information about the recruitment and the catchment area has been presented elsewhere [38]. The study was approved by the Hai Phong University of Medicine and Pharmacy Human Research Ethics Committee (approval no. 05/PHUMPRB) and the Curtin University Human Research Ethics Committee (approval no. HR32/2015).

2.2. Participants

Participants were pregnant women who: (1) were permanent residents in the study locations; (2) \geq 18 years of age; (3) at 24–28 weeks of gestation; (4) had a singleton pregnancy; (5) did not have

any serious pre-existing health conditions (as indicated in medical records); and (6) were able to read the information sheet and sign the consent form. During the course of the study, participants who had serious maternal health problems and, or who were advised not to breastfeed their infants for medical reasons, termination of pregnancy, a still birth, or infant death were excluded from the analysis.

2.3. Measurement

The Pregnancy Physical Activity Questionnaire (PPAQ) is a self-reported questionnaire to assess physical activity during pregnancy which has been widely used, including in the Vietnamese context [3,39]. It measures the physical activity of pregnant women during the past three months through 32 activities categorized in four domains including (1) housework/caregiving, (2) occupational, (3) sports/exercise, and (4) commuting. For each activity, duration, frequency and intensity were measured in Metabolic Equivalent Tasks; MET-hours per week [40]. Total physical activity was categorized into four intensity levels: (1) sedentary, (2) light (1.5–<3.0 METs), (3) moderate (3–6 METs), and (4) vigorous (>6 METs) [41]. Energy expenditure of the total physical activity and four domains and intensity levels were reported by tertiles. As few (n = 47) women participated in vigorous activity during pregnancy, this variable was categorized into two levels: 'yes' and 'no'.

During pregnancy, healthy women are encouraged to engage in moderate-intensity aerobic activity (at least 150 min per week) as advised by the Department of Health and Human Services (DHHS) and in other guidelines [2,4,11,42]. Physical activity was categorised as 'yes' (if they participated 7.5 MET-hours or more per week in sport/exercise activities of moderate-intensity), and 'no'. In this study the mothers completed the PPAQ at the baseline interview at 24–28 weeks of their pregnancy. After delivery the prevalence of 'any breastfeeding' at twelve months postpartum and breastfeeding cessation before twelve months were measured. 'Any breastfeeding' is defined as "when a child had received breastmilk (direct from the breast or expressed or stored breastmilk) with or without other drink, formula or other infant food" [43]. Infant feeding was assessed in face-to-face interviews through the question "*How are you feeding your baby*?" at hospital discharge and at 1, 3, 6 and 12 months. Breastfeeding?".

Factors to be considered as confounders were determined from the literature, predominantly from studies in Vietnam, Japan and in neighboring China [16,29,44–48]. These included maternal characteristics such as maternal age (years) (<25; 25–35; >35), occupation (currently working; currently not working), education level (secondary school or lower; high school; diploma/university or above), parity (0; 1; \geq 2), pre-pregnancy body mass index (kg/m²) (overweight \geq 23; not overweight < 23), which were collected at the baseline interview. Gestational diabetes was diagnosed between 24 and 28 weeks of gestation following the criteria from the International Association of the Diabetes and Pregnancy Study Groups, with at least one glucose value equal or above the threshold: fasting plasma glucose \geq 5.1 mmol/L, 1-h plasma glucose \geq 10.0 mmol/L, 2-h plasma glucose \geq 8.5 mmol/L [49]. Maternal and neonatal variables were obtained from medical records at hospital discharge including gestational age (preterm < 37 weeks; not preterm \geq 37 weeks), caesarean section (yes; no), low birth weight (yes < 2500 g; no \geq 2500 g), and admission to neonatal intensive care unit (yes; no).

2.4. Data Analysis

Descriptive statistics and group comparisons between participants' breastfeeding and not breastfeeding at twelve months were made, using chi-square test or Fisher exact test. Logistic regression analyses were then performed to determine the associations between physical activity and breastfeeding prevalence at twelve months, with adjusted odds ratio (OR) and associated 95% confidence intervals (CI) to account for the effects of plausible confounding factors. Cox's regression model with adjusted hazard ratios (HR) and associated 95% CIs were used to report the effect of physical activity on the risk of breastfeeding cessation. Covariates were maternal age, occupation, education level, parity, pre-pregnancy body mass index, gestational diabetes status, gestational age,

caesarean section, low birth weight, and admission to neonatal intensive care unit. All statistical analyses were undertaken using the SPSS package version 22 (IBM, Armonk, NY, USA).

3. Results

A total of 2030 pregnant women were recruited at baseline. Then 19 women were excluded; eight mothers endured a still birth, two had human immunodeficiency virus infection, one terminated her pregnancy due to intrauterine growth restriction, seven infants died within 12 months, and one infant was transferred to an orphanage. Another 296 women declined to participate or were lost to follow-up during the 12-month postnatal period. Therefore, 1715 participants remained at the 12-month survey, yielding a participation rate of 85%. There were no significant differences in age, parity and other demographic characteristics between the 'loss-to-follow-up' group and the completed group, except small differences in occupation and education level (p < 0.05).

Table 1 describes the demographic, maternal and neonatal characteristics of participants who were breastfeeding (n = 1232) and not breastfeeding at twelve months (n = 483), which makes a total of 1715 mother-infant dyads included in the analysis. Women who maintained breastfeeding to twelve months or more were likely to have a higher education level (p < 0.001), less overweight (p < 0.001), and less gestational diabetes (p = 0.001) compared to those who had already stopped breastfeeding.

Table 2 explores the association between the levels and types of physical activity intensity during pregnancy and breastfeeding status at twelve months. As can be seen from Table 2, those who had a higher level of physical activity were more likely to be breastfeeding at 12 months (*p*-value < 0.05). This finding was observed in all physical activity related variables including total physical activity, eight sub-groups of intensities and domains. However, after adjustments for all confounders, significant differences were not found for the 'vigorous' and 'occupational' activities. See detailed adjusted ORs in Table 2.

Variables	Overall	Any Breastfeedi	ng at 12 Months	p ^a
N (%)	N (%)	Yes	No	Ρ
Total	1715 (100)	1232 (71.8)	483 (28.2)	
Maternal age (years)				0.116
<25	548 (32.0)	380 (30.9)	168 (34.8)	
>35	1167 (68.0)	852 (69.1)	315 (65.2)	
Occupation				0.374
Currently not working	535 (31.2)	392 (31.8)	143 (29.6)	
Currently working	1180 (68.8)	840 (68.2)	340 (70.4)	
Education level				<0.001
Secondary school or lower	576 (33.6)	375 (30.4)	201 (41.6)	
High school	447 (26.1)	323 (26.2)	124 (25.7)	
Diploma/university or above	692 (40.3)	534 (43.4)	158 (32.7)	
Parity				0.059
0	658 (38.4)	464 (37.7)	194 (40.2)	
1	638 (37.2)	448 (36.3)	190 (39.3)	
≥2	419 (24.4)	320 (26.0)	99 (20.5)	
Pre-pregnancy body mass index ^b				< 0.001
Overweight: ≥23	189 (11.0)	113 (9.2)	76 (15.7)	
Not overweight: <23	1526 (89.0)	1119 (90.8)	407 (84.3)	
Gestational diabetes ^c				0.001
Yes	373 (21.8)	243 (19.8)	130 (27.0)	
No	1336 (78.2)	985 (80.2)	651 (73.0)	
Gestational age (weeks)			. ,	0.281
Preterm: <37	71 (4.1)	47 (3.8)	24 (5.0)	
Not preterm: ≥37	1644 (95.9)	1185 (96.2)	459 (95.0)	
Caesarean section	()		. /	0.232
Yes	654 (38.1)	459 (37.3)	195 (40.4)	
No	1061 (61.9)	773 (62.7)	288 (59.6)	

Table 1. Characteristics of participants by breastfeeding at 12 months (N = 1715).

Variables	Overall Any Breastfeedi		ng at 12 Months	p ^a
N (%)	N (%)	Yes	No	r
Low birth weight (g)				0.159
Yes: <2500	64 (3.7)	41 (3.3)	23 (4.8)	
No: ≥2500	1651 (96.3)	1191 (96.7)	460 (95.2)	
Admission to neonatal intensive care unit				0.376
Yes	44 (2.6)	29 (2.3)	15 (3.1)	
No	1671 (97.4)	1203 (97.7)	468 (96.9)	

Table 1. Cont.

^a From Chi-square test or Fisher exact test; ^b Classified for Asian populations according to World Health Organization; ^c Based on International Association of the Diabetes and Pregnancy Study Groups criteria 2010 [49]. Bolded *p*-values are significant.

Table 2. Associations of levels of physical activity intensity and types during pregnancy with reported breastfeeding at 12 months among Vietnamese women (N = 1715).

Physical Activity Variables	Any Breastfeedi	ng at 12 Months	Adjusted ^a OR 95% CI	
	Yes	No		
Total PA (METs h/week)				
Mean, SD (125.0, 57.6)	129.7 (59.0)	112.9 (52.1)		
1st tertile (8.4–<94.3)	368 (64.3)	204 (35.7)	1.00	
2nd tertile (94.3-<144.2)	419 (73.2)	153 (26.8)	1.38 (1.06-1.79)	
3rd tertile (144.2–362.8)	445 (77.9)	126 (22.1)	1.71 (1.29–2.25)	
Domain of activity				
Household/caregiving (METs h/week)				
Median, IQR (50.1, 52.0)	53.4 (55.3)	42.7 (42.7)		
1st tertile (0–<37.3)	369 (64.1)	207 (35.9)	1.00	
2nd tertile (37.3–<68.4)	412 (72.5)	156 (27.5)	1.42 (1.09–1.85)	
3rd tertile (68.4–231.0)	451 (79.0)	120 (21.0)	1.85 (1.39–2.47)	
Occupational (METs h/week)				
Median, IQR (33.6, 45.1)	33.6 (46.2)	33.6 (45.1)		
1st tertile (0–<10.7)	409 (71.2)	165 (28.8)	1.00	
2nd tertile (10.7-<41.2)	400 (70.0)	171 (30.0)	1.04 (0.78–1.39)	
3rd tertile (41.2–176.2)	423 (74.2)	147 (25.8)	1.23 (0.91–1.66)	
Sports/exercise (METs h/week)				
Median, IQR (5.6, 5.6)	5.6 (5.6)	0.0 (5.6)		
1st tertile (0–0)	524 (67.4)	253 (32.6)	1.00	
2nd tertile (0-<5.6)	422 (73.1)	155 (26.9)	1.20 (0.94–1.54)	
3rd tertile (5.6–81.4)	286 (79.2)	75 (20.8)	1.76 (1.30–2.39)	
Commuting (METs h/week)				
Median, IQR (7.9, 13.1)	7.9 (13.1)	7.0 (11.4)		
1st tertile $(0-<4.4)$	377 (65.6)	198 (34.4)	1.00	
2nd tertile (4.4-<12.3)	435 (73.6)	156 (26.4)	1.35 (1.04–1.76)	
3rd tertile (12.3–170.6)	420 (76.5)	129 (23.5)	1.59 (1.21–2.08)	
Sedentary (h/week)				
Median, IQR (38.0, 33.6)	38.0 (34.1)	39.4 (32.2)		
1st tertile (0–<23.1)	432 (75.4)	141 (24.6)	1.00	
2nd tertile (23.1-<46.9)	395 (68.9)	178 (31.1)	0.75 (0.58–0.99)	
3rd tertile (46.9–110.1)	405 (71.2)	164 (28.8)	0.74 (0.55–0.99)	
Light (METs h/week)				
Median, IQR (52.0, 46.2)	53.9 (46.9)	47.3 (42.5)		
1st tertile (0–<38.9)	387 (67.5)	186 (32.5)	1.00	
2nd tertile (38.9-<69.3)	403 (70.3)	170 (29.7)	1.03 (0.80–1.34)	
3rd tertile (69.3–166.8)	442 (77.7)	127 (22.3)	1.51 (1.14–2.00)	

Physical Activity Variables	Any Breastfeedi	Adjusted ^a OR 95% CI	
	Yes	No	
Moderate (METs h/week)			
Median, IQR (18.2, 36.4)	23.1 (37.1)	12.3 (23.1)	
1st tertile (0–<10.9)	371 (61.4)	233 (38.6)	1.00
2nd tertile (10.9–<31.9)	405 (73.8)	144 (26.2)	1.63 (1.25–2.11)
3rd tertile (31.9–203.5)	456 (81.1)	106 (18.9)	2.47 (1.86-3.27)
Vigorous (METs h/week) (n; %)			
Yes (MET-h/week>0) (1668; 97.3)	34 (72.3)	13 (27.7)	1.16 (0.59–2.26)
No (47; 2.7)	1198 (71.8)	470 (28.2)	1.00
Met exercise guideline (<i>n</i> ; %)			
Yes ^b (359; 20.9)	285 (79.4)	74 (20.6)	1.65 (1.23-2.20)
No (1356; 79.1)	947 (69.8)	409 (30.2)	1.00

Table 2. Cont.

^a Adjusted for maternal age (<25; 25–35; >35), occupation (currently not working; currently working), education level (secondary school or lower; high school graduate; college/university or above), parity (0; 1; ≥2), pre-pregnancy body mass index (overweight; not overweight), gestational diabetes (yes; no), gestational age (preterm; not preterm), caesarean section (yes; no), low birth weight (yes; no), and admission to neonatal intensive care unit (yes; no); ^b Meeting Department of Health and Human Services guidelines of > 7.5 MET h/week in sports/exercise activities of moderate-intensity or greater [4]; Abbreviations: OR, Odds ratio; CI, Confident Interval; MET, Metabolic Equivalent of Task; SD, Standard Deviation; IQR, Interquartile Range. Bolded odds ratio values are significant.

An assumption of the models in Figures 1 and 2 and Table 3 is that all women starting breastfeeding at the same point after delivery (week zero) and the actual rate of breastfeeding within one week was very close to this at 98.4%. Results from the rank sum tests show significant differences in any breastfeeding duration between the two groups of women: those who had lower total physical activity during pregnancy, and who did not meet the physical activity guideline had a higher risk of stopping breastfeeding compared to active women (p < 0.001 and p = 0.0005 respectively). The Kaplan-Meier curves in Figures 1 and 2 represent the difference in breastfeeding duration between active and inactive women (by total physical activity, Figure 1, and by meeting the recommendations for physical activity Figure 2).

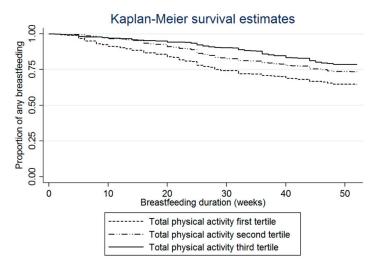


Figure 1. Kaplan-Meier curves of 'any breastfeeding' in the first twelve months postpartum for mothers with three different levels of physical activity (tertiles) during pregnancy (log-rank test p < 0.001).

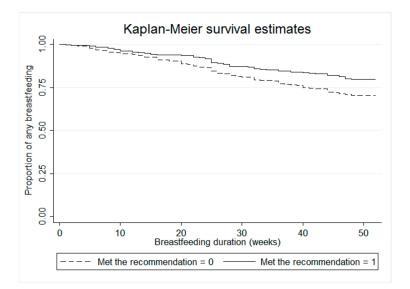


Figure 2. Kaplan-Meier curves of 'any breastfeeding' in the first twelve months postpartum for mothers who met and not meet the recommendation of physical activity during pregnancy (log-rank test p = 0.0005). The cutoff point for physical activity used the DHHS Guidelines [4].

The adjusted hazard ratios showing a significant association between prenatal physical activity on ceasing breastfeeding are presented in Table 3, also except for the vigorous and occupational activities.

Physical Activity Variables	Adjusted ^a HR 95% CI	<i>p</i> -Value
Total PA (METs h/week)		
1st tertile	1.00	
2nd tertile	0.74 (0.60-0.92)	0.006
3rd tertile	0.59 (0.47–0.75)	<0.001
Domain of activity		
Household/caregiving (METs h/week)		
1st tertile	1.00	
2nd tertile	0.73 (0.59–0.91)	0.005
3rd tertile	0.57 (0.43-0.73)	< 0.001
Occupational (METs h/week)		
1st tertile	1.00	
2nd tertile	0.94 (0.74–1.19)	0.627
3rd tertile	0.80 (0.62–1.03)	0.082
Sports/exercise (METs h/week)		
1st tertile	1.00	
2nd tertile	0.85 (0.69–1.04)	0.116
3rd tertile	0.63 (0.48–0.82)	0.001
Commuting (METs h/week)		
1st tertile	1.00	
2nd tertile	0.77 (0.62–0.96)	0.020
3rd tertile	0.66 (0.53–0.83)	<0.001
Intensity		
Sedentary (h/week)		
1st tertile	1.00	
2nd tertile	1.27 (1.01–1.59)	0.042
3rd tertile	1.29 (1.01–1.64)	0.044

Table 3. Cox regression models of any breastfeeding duration and physical activities among Vietnamese women (N = 1715).

Physical Activity Variables	Adjusted ^a HR 95% CI	<i>p</i> -Value
Light (METs h/week)		
1st tertile	1.00	
2nd tertile	0.96 (0.77-1.19)	0.704
3rd tertile	0.68 (0.54–0.87)	0.002
Moderate (METs h/week)		
1st tertile	1.00	
2nd tertile	0.67 (0.54–0.83)	< 0.001
3rd tertile	0.45 (0.35–0.57)	< 0.001
Vigorous (METs h/week)		
Yes (MET-h/week > 0)	0.99 (0.57-1.74)	0.981
Met exercise guideline		
Yes ^b	0.67 (0.52–0.86)	0.002
No	1.00	

Table 3. Cont.

^a Adjusted for maternal age (<25; 25–35; >35), occupation (currently not working; currently working), education level (secondary school or lower; high school graduate; college/university or above), parity (0; 1; ≥2), pre-pregnancy body mass index (overweight; not overweight), gestational diabetes (yes; no), gestational age (preterm; not preterm), caesarean section (yes; no), low birth weight (yes; no), and admission to neonatal intensive care unit (yes; no); ^b Meeting Department of Health and Human Services guideline of > 7.5 MET h/week in sports/exercise activities of moderate-intensity or greater [4]; Abbreviations: HR, Hazard Ratio; CI, Confident Interval; MET, Metabolic Equivalent Task. Bolded *p*-values are significant.

4. Discussion

The current findings indicate that women who undertake physical activity during pregnancy are less likely to terminate breastfeeding at any point up to twelve months, and have a higher rate of breastfeeding at twelve months. The rate of breastfeeding at 12 months was 71.8%, which is similar to or just above other reported rates in Asia [50]. In China and Japan breastfeeding rates for the first six months are similar to Vietnam, but between 6 and 12 months rates in Vietnam are maintained at higher rate [48,51–53] The findings from this study in Vietnam related to physical activity, provide further evidence to strengthen current guidelines showing that physical activity during pregnancy appears to have no adverse effects on breastfeeding [1,4,5,42].

A controlled trial of thirty-three mothers from six to eight weeks postpartum found aerobic exercise found no association between exercise and breastmilk volume and composition (and maternal prolactin levels), but improved oxygen uptake by the mothers [17]. A cohort study in Australia found that the intensity levels of postnatal exercise had no association with the duration of 'any breastfeeding' up to twelve months, and the duration of full breastfeeding to six months postpartum [16]. While several studies have examined the impact of physical activity after birth on breastfeeding, this is the first published study examining the association of all aspects (total physical activity, four sub-groups of intensity and four domains, and compliance to the guideline of DHHS) of prenatal physical activity and long-term breastfeeding. Previous studies have found no association between postnatal physical activity and lactation. However, this study suggests that prenatal physical activity is beneficial to breastfeeding outcomes. The possible causes of breastfeeding [15,17]. cessation among less active women include an unhealthy lifestyle, and a lack of knowledge and research about the benefits of both physical activity and breastfeeding.

Population lifestyles include patterns of health behaviours that cluster together, positive and negative are a well-known phenomenon in health promotion studies [54,55]. In intervention trials and subsequent programs it is best practice to address a number of lifestyle factors together, resulting in a greater improvement in health outcomes [56]. Many multiple risk factor interventions have demonstrated the efficiency of this approach [57]. However, the clustering of behaviours means that it is not always possible to adjust for all potential confounding factors and covariates. This is a limitation of cohort studies, including this one.

The strengths of this current study are that it is a multicenter longitudinal study with a large sample size, included prospective measurements of breastfeeding cessation (weeks) from discharge to twelve months and appropriate statistical methods were used to account for interactions between covariates. Physical activity guidelines and recommendations should not only be focused on perinatal period and delivery outcomes, but should also include breastfeeding benefits [1,4,5,42]. The main finding from this study is evidence for the beneficial role of physical activity during pregnancy and in the postpartum periods [4,5,58].

There are several limitations to be considered when interpreting the results of this study. Although participants were recruited from six hospitals of three cities, the sample may not be representative of the all parts of Vietnam. Although the physical activity was self-reported, the questionnaire has been widely used worldwide and has been validated for Vietnamese women [39]. Self-reported physical activity has been widely used in epidemiological studies with good results [13]. Only a few women reached high levels of physical activity and the results may not apply to these high levels, but very high levels of activity are not recommended in pregnancy [1]. This study only focused on confounding factors related to maternal and birth outcomes, but not social, parental factors, professional support as well as physical activity could be a modifying factor for breastfeeding outcomes, the same physical activity questionnaire could not be used for the postnatal period and was not included in this study. Future studies should include measurement of antenatal and postnatal exercise in a longitudinal study.

5. Conclusions

Women who are physically active during the lactation period are known to have better breastfeeding outcomes. In this prospective cohort study of Vietnamese women, it was found that higher levels of physical activity during pregnancy are associated with an increased likelihood of breastfeeding at 12 months postpartum. Given the well-recognized benefits of breastfeeding and physical activity for both mother and child, midwifery nurses and medical staff should be aware that this association may enhance breastfeeding. A trial of health promotion to encourage physical activity for pregnant women may prove to be beneficial to mother and infant.

Author Contributions: Conceptualization, C.W.B. and A.H.L.; Data curation, C.L.N., A.V.V.H. and K.T.C.; Formal analysis, Phung Thi Hoang Nguyen and A.H.L.; Investigation, P.T.H.N., C.L.N., Anh Vo Van Ha, D.V.D. (Dat Van Duong) and D.V.D. (Dung Van Do); Methodology, P.T.H.N. and A.H.L.; Project administration, A.H.L.; Supervision, C.W.B., D.V.D. (Dat Van Duong), D.V.D. (Dung Van Do) and A.H.L.; Writing—original draft, P.T.H.N.; Writing—review & editing, C.W.B., C.L.N., A.V.V.H., K.T.C., D.V.D. (Dat Van Duong), D.V.D. (Dung Van Do) and A.H.L.

Funding: This work was partially supported by Curtin University, Perth, Western Australia, Australia.

Conflicts of Interest: The authors declare no conflict of interest.

References

- Evenson, K.R.; Barakat, R.; Brown, W.J.; Dargent-Molina, P.; Haruna, M.; Mikkelsen, E.M.; Mottola, M.F.; Owe, K.M.; Rousham, E.K.; Yeo, S. Guidelines for Physical Activity during Pregnancy: Comparisons from Around the World. *Am. J. Lifestyle Med.* 2014, *8*, 102–121. [CrossRef] [PubMed]
- 2. Woodman, S.; Reina-Fernandez, J.; Goldberg, J. Exercising in pregnancy: What advice should be given to patients? *Womens Health (Lond.)* **2014**, *10*, 547–548. [CrossRef] [PubMed]
- Nguyen, C.L.; Pham, N.M.; Lee, A.H.; Nguyen, P.T.H.; Chu, T.K.; Ha, A.V.V.; Duong, D.V.; Duong, T.H.; Binns, C.W. Physical activity during pregnancy is associated with a lower prevalence of gestational diabetes mellitus in Vietnam. *Acta Diabetol.* 2018, 55, 955–962. [CrossRef] [PubMed]
- 4. Piercy, K.L.; Troiano, R.P.; Ballard, R.M.; Carlson, S.A.; Fulton, J.E.; Galuska, D.A.; George, S.M.; Olson, R.D. The Physical Activity Guidelines for Americans. *JAMA* **2018**, *320*, 2020–2028. [CrossRef] [PubMed]
- 5. Davies, G.; Artal, R. It's time to treat exercise in pregnancy as therapy. *Br. J. Sports Med.* **2019**, *53*, 81. [CrossRef] [PubMed]

- 6. World Health Organization. 10 Facts on Breastfeeding. Available online: http://www.who.int/features/ factfiles/breastfeeding/en/ (accessed on 5 August 2017).
- World Health Organization; United Nations Children's Fund. Global Strategy for Infant and Young Child Feeding. Available online: http://apps.who.int/iris/bitstream/10665/42590/1/9241562218.pdf (accessed on 5 August 2017).
- Save The Children. Surviving The First Day. Available online: http://www.savethechildren.org/atf/cf/ %7B9def2ebe-10ae-432c-9bd0-df91d2eba74a%7D/SOWM-FULL-REPORT_2013.PDF (accessed on 4 August 2015).
- 9. Hajeebhoy, N.; Nguyen, P.H.; Mannava, P.; Nguyen, T.T.; Mai, L.T. Suboptimal breastfeeding practices are associated with infant illness in Vietnam. *Int. Breastfeed. J.* **2014**, *9*, 12. [CrossRef]
- 10. National Health and Medical Research Council. *Infant Feeding Guidelines for Health Workers;* NHMRC: Canberra, Australia, 2012. Available online: www.nhmrc.gov.au (accessed on 12 March 2019).
- 11. Physical Activity Guidelines Advisory Committee. *Physical Activity Guidelines Advisory Committee Scientific Report;* U.S. Department of Health and Human Services: Washington, DC, USA, 2018.
- Daley, A.J.; Thomas, A.; Cooper, H.; Fitzpatrick, H.; McDonald, C.; Moore, H.; Rooney, R.; Deeks, J.J. Maternal Exercise and Growth in Breastfed Infants: A Meta-analysis of Randomized Controlled Trials. *Pediatrics* 2012, 130, 108–114. [CrossRef]
- 13. Chasan-Taber, L.; Evenson, K.R. Next Steps for Measures of Physical Activity During Pregnancy. *Matern. Child. Health J.* **2019**. [CrossRef]
- Coll, C.V.N.; Domingues, M.R.; Stein, A.; da Silva, B.G.C.; Bassani, D.G.; Hartwig, F.P.; da Silva, I.C.M.; da Silveira, M.F.; da Silva, S.G.; Bertoldi, A.D. Efficacy of Regular Exercise During Pregnancy on the Prevention of Postpartum Depression: The PAMELA Randomized Clinical Trial. *JAMA Netw. Open* 2019, 2, e186861. [CrossRef]
- 15. Cary, G.B.; Quinn, T.J. Exercise and lactation: are they compatible y and Breastfeeding Decisions. *Can. J. Appl. Physiol.* **2001**, *26*, 55–75. [CrossRef] [PubMed]
- 16. Su, D.; Zhao, Y.; Binns, C.; Scott, J.; Oddy, W. Breast-feeding mothers can exercise: Results of a cohort study. *Public Health Nutr.* **2007**, *10*, 1089–1093. [CrossRef]
- Dewey, K.G.; Lovelady, C.A.; Nommsen-Rivers, L.A.; McCrory, M.A.; Lonnerdal, B. A randomized study of the effects of aerobic exercise by lactating women on breast-milk volume and composition. *N. Engl. J. Med.* 1994, 330, 449–453. [CrossRef]
- Giles, A.R.; Phillipps, B.; Darroch, F.E.; McGettigan-Dumas, R. Elite Distance Runners and Breastfeeding. J. Hum. Lact. 2016, 32, 627–632. [CrossRef]
- McCrory, M.A.; Nommsen-Rivers, L.A.; Mole, P.A.; Lonnerdal, B.; Dewey, K.G. Randomized trial of the short-term effects of dieting compared with dieting plus aerobic exercise on lactation performance. *Am. J. Clin. Nutr.* 1999, 69, 959–967. [CrossRef]
- 20. Lovelady, C.A.; Garner, K.E.; Moreno, K.L.; Williams, J.P. The effect of weight loss in overweight, lactating women on the growth of their infants. *N. Engl. J. Med.* **2000**, *342*, 449–453. [CrossRef] [PubMed]
- 21. Garmendia, M.L.; Corvalan, C.; Araya, M.; Casanello, P.; Kusanovic, J.P.; Uauy, R. Effectiveness of a normative nutrition intervention (diet, physical activity and breastfeeding) on maternal nutrition and offspring growth: The Chilean maternal and infant nutrition cohort study (CHiMINCs). *BMC Pregnancy Childbirth* **2015**, *15*, 175. [CrossRef] [PubMed]
- 22. Lopez-Olmedo, N.; Hernandez-Cordero, S.; Neufeld, L.M.; Garcia-Guerra, A.; Mejia-Rodriguez, F.; Mendez Gomez-Humaran, I. The Associations of Maternal Weight Change with Breastfeeding, Diet and Physical Activity During the Postpartum Period. *Matern. Child. Health J.* **2016**, *20*, 270–280. [CrossRef] [PubMed]
- 23. Tucker, E.A.; Fouts, H.N. Connections between prenatal physical activity and breastfeeding decisions. *Qual. Health Res.* **2017**, *27*, 700–713. [CrossRef] [PubMed]
- 24. Prentice, A. Should Lactating Women Exercise. Nutr. Rev. 1994, 52, 358–360. [CrossRef] [PubMed]
- 25. Davies, G.A.L.; Wolfe, L.A.; Mottola, M.F.; MacKinnon, C. No. 129-Exercise in Pregnancy and the Postpartum Period. *J. Obstet. Gynaecol. Canada* **2018**, *40*, E58–E65. [CrossRef]
- 26. Bo, K.; Artal, R.; Barakat, R.; Brown, W.J.; Davies, G.A.L.; Dooley, M.; Evenson, K.R.; Haakstad, L.A.H.; Kayser, B.; Kinnunen, T.I.; et al. Exercise and pregnancy in recreational and elite athletes: 2016/17 evidence summary from the IOC Expert Group Meeting, Lausanne. Part 3-exercise in the postpartum period. *Br. J. Sports Med.* 2017, *51*, 1516–1525. [CrossRef]

- 27. Evenson, K.R.; Mottola, M.F.; Owe, K.M.; Rousham, E.K.; Brown, W.J. Summary of international guidelines for physical activity after pregnancy. *Obstet. Gynecol. Surv.* **2014**, *69*, 407–414. [CrossRef]
- 28. Duong, D.V.; Binns, C.W.; Lee, A.H. Utilization of delivery services at the primary health care level in rural Vietnam. *Soc. Sci. Med.* **2004**, *59*, 2585–2595. [CrossRef] [PubMed]
- 29. Duong, D.V.; Lee, A.H.; Binns, C.W. Determinants of breast-feeding within the first 6 months post-partum in rural Vietnam. *J. Paediatr. Child. Health* **2005**, *41*, 338–343. [CrossRef] [PubMed]
- Bui, Q.T.; Lee, H.Y.; Le, A.T.; Van Dung, D.; Vu, L.T. Trends and determinants for early initiation of and exclusive breastfeeding under six months in Vietnam: Results from the Multiple Indicator Cluster Surveys, 2000–2011. *Glob. Health Action* 2016, *9*, 29433. [CrossRef] [PubMed]
- 31. Duong, D.V.; Binns, C.W.; Lee, A.H. Introduction of complementary food to infants within the first six months postpartum in rural Vietnam. *Acta Paediatr.* **2005**, *94*, 1714–1720. [CrossRef]
- 32. Inoue, M.; Binns, C.W. Introducing solid foods to infants in the Asia Pacific region. *Nutrients* **2014**, *6*, 276–288. [CrossRef]
- 33. Baker, P.; Smith, J.; Salmon, L.; Friel, S.; Kent, G.; Iellamo, A.; Dadhich, J.P.; Renfrew, M.J. Global trends and patterns of commercial milk-based formula sales: Is an unprecedented infant and young child feeding transition underway? *Public Health Nutr.* **2016**, *19*, 2540–2550. [CrossRef] [PubMed]
- Nguyen, T.T.; Withers, M.; Hajeebhoy, N.; Frongillo, E.A. Infant Formula Feeding at Birth Is Common and Inversely Associated with Subsequent Breastfeeding Behavior in Vietnam. J. Nutr. 2016, 146, 2102–2108. [CrossRef]
- Nguyen, C.L.; Lee, A.H.; Minh Pham, N.; Hoang Nguyen, P.T.; Ha, A.V.V.; Khac Chu, T.; Van Duong, D.; Thi Duong, H.; Binns, C.W. Prevalence and pregnancy outcomes of gestational diabetes mellitus by different international diagnostic criteria: A prospective cohort study in Vietnam. *J. Matern. Fetal Neonatal Med.* 2019, 1–7. [CrossRef]
- Ha, A.V.V.; Zhao, Y.; Pham, N.M.; Nguyen, C.L.; Nguyen, P.T.H.; Chu, T.K.; Tang, H.K.; Binns, C.W.; Lee, A.H. Postpartum weight retention in relation to gestational weight gain and pre-pregnancy body mass index: A prospective cohort study in Vietnam. *Obes. Res. Clin. Pract.* 2019, in press. [CrossRef]
- Nguyen, C.L.; Pham, N.M.; Binns, C.W.; Duong, D.V.; Lee, A.H. Prevalence of Gestational Diabetes Mellitus in Eastern and Southeastern Asia: A Systematic Review and Meta-Analysis. J. Diabetes Res. 2018, 2018, 6536974.
 [CrossRef]
- Nguyen, C.L.; Nguyen, P.T.H.; Chu, T.K.; Ha, A.V.V.; Pham, N.M.; Duong, D.V.; Do, D.V.; Tang, H.K.; Binns, C.W.; Lee, A.H. Cohort profile: Maternal lifestyle and diet in relation to pregnancy, postpartum and infant health outcomes in Vietnam: A multicentre prospective cohort study. *BMJ Open* 2017, 7, e016794. [CrossRef] [PubMed]
- Ota, E.; Haruna, M.; Yanai, H.; Suzuki, M.; Anh, D.D.; Matsuzaki, M.; Tho le, H.; Ariyoshi, K.; Yeo, S.A.; Murashima, S. Reliability and validity of the Vietnamese version of the Pregnancy Physical Activity Questionnaire (PPAQ). *Southeast. Asian J. Trop. Med. Public Health* 2008, *39*, 562–570. [PubMed]
- Chasan-Taber, L.; Schmidt, M.D.; Roberts, D.E.; Hosmer, D.; Markenson, G.; Freedson, P.S. Development and validation of a Pregnancy Physical Activity Questionnaire. *Med. Sci. Sports Exerc.* 2004, *36*, 1750–1760. [CrossRef] [PubMed]
- 41. Berntsen, S.; Richardsen, K.R.; Morkrid, K.; Sletner, L.; Birkeland, K.I.; Jenum, A.K. Objectively recorded physical activity in early pregnancy: A multiethnic population-based study. *Scand. J. Med. Sci. Sports* **2014**, 24, 594–601. [CrossRef]
- 42. American College of Obstetricians and Gynecologists. Committee Opinion No. 650: Physical Activity and Exercise During Pregnancy and the Postpartum Period. *Obstet. Gynecol.* **2015**, *126*, e135–e142. [CrossRef]
- World Health Organization. Indicators for Assessing Infant and Young Child Feeding Practices: Part 1—Definition: Conclusions of a Consensus Meeting Held 6–8 November 2007 in Washington D.C. Available online: http://apps.who.int/iris/bitstream/10665/43895/1/9789241596664_eng.pdf (accessed on 5 August 2018).
- Nguyen, P.T.H.; Binns, C.W.; Nguyen, C.L.; Ha, A.V.V.; Chu, T.K.; Duong, D.V.; Do, D.V.; Lee, A.H. Gestational Diabetes Mellitus Reduces Breastfeeding Duration: A Prospective Cohort Study. *Breastfeed. Med.* 2019, 14, 39–45. [CrossRef]
- 45. Duong, D.V.; Binns, C.W.; Lee, A.H. Breast-feeding initiation and exclusive breast-feeding in rural Vietnam. *Public Health Nutr.* **2004**, *7*, 795–799. [CrossRef]

- 46. Tang, L.; Lee, A.H.; Binns, C.W. Factors associated with breastfeeding duration: A prospective cohort study in Sichuan Province, China. *World J. Pediatr.* **2015**, *11*, 232–238. [CrossRef] [PubMed]
- 47. Zhao, J.; Zhao, Y.; Du, M.; Binns, C.W.; Lee, A.H. Does Caesarean Section Affect Breastfeeding Practices in China? A Systematic Review and Meta-Analysis. *Matern. Child. Health J.* **2017**. [CrossRef]
- 48. Inoue, M.; Binns, C.W.; Otsuka, K.; Jimba, M.; Matsubara, M. Infant feeding practices and breastfeeding duration in Japan: A review. *Int. Breastfeed. J.* **2012**, *7*, 15. [CrossRef]
- 49. International Association of Diabetes Pregnancy Study Groups Consensus Panel. International association of diabetes and pregnancy study groups recommendations on the diagnosis and classification of hyperglycemia in pregnancy. *Diabetes Care* **2010**, *33*, 676–682. [CrossRef] [PubMed]
- Victora, C.G.; Bahl, R.; Barros, A.J.; Franca, G.V.; Horton, S.; Krasevec, J.; Murch, S.; Sankar, M.J.; Walker, N.; Rollins, N.C.; et al. Breastfeeding in the 21st century: Epidemiology, mechanisms, and lifelong effect. *Lancet* 2016, 387, 475–490. [CrossRef]
- Liu, P.; Qiao, L.; Xu, F.; Zhang, M.; Wang, Y.; Binns, C.W. Factors associated with breastfeeding duration: A 30-month cohort study in northwest China. *J. Hum. Lact. Off. J. Int. Lact. Consult. Assoc.* 2013, 29, 253–259. [CrossRef] [PubMed]
- 52. Xu, F.; Binns, C.; Wu, J.; Yihan, R.; Zhao, Y.; Lee, A. Infant feeding practices in Xinjiang Uygur Autonomous Region, People's Republic of China. *Public Health Nutr.* **2007**, *10*, 198–202. [CrossRef] [PubMed]
- 53. Xu, F.; Qiu, L.; Binns, C.W.; Liu, X. Breastfeeding in China: A review. Int. Breastfeed. J. 2009, 4, 6. [CrossRef]
- 54. Gewurtz, R.E.; Moll, S.E.; Letts, L.J.; Lariviere, N.; Levasseur, M.; Krupa, T.M. What you do every day matters: A new direction for health promotion. *Can. J. Public Health* **2016**, *107*, e205–e208. [CrossRef]
- Choi, S.H.; Duffy, S.A. Analysis of Health Behavior Theories for Clustering of Health Behaviors. J. Addict. Nurs. 2017, 28, 203–209. [CrossRef]
- Gai Tobe, R.; Islam, M.T.; Yoshimura, Y.; Hossain, J. Strengthening the community support group to improve maternal and neonatal health seeking behaviors: A cluster-randomized controlled trial in Satkhira District, Bangladesh. *PLoS ONE* 2019, 14, e0212847. [CrossRef]
- 57. Killen, J.D.; Robinson, T.N.; Telch, M.J.; Saylor, K.E.; Maron, D.J.; Rich, T.; Bryson, S. The Stanford Adolescent Heart Health Program. *Health Educ. Q.* **1989**, *16*, 263–283. [CrossRef] [PubMed]
- Harrison, C.L.; Brown, W.J.; Hayman, M.; Moran, L.J.; Redman, L.M. The Role of Physical Activity in Preconception, Pregnancy and Postpartum Health. *Semin. Reprod. Med.* 2016, 34, e28–e37. [CrossRef] [PubMed]



© 2019 by the authors. Licensee MDPI, Basel, Switzerland. This article is an open access article distributed under the terms and conditions of the Creative Commons Attribution (CC BY) license (http://creativecommons.org/licenses/by/4.0/).

4.3. Association between caesarean section and breastfeeding

This is the first study that aimed to examine the relationship between caesarean section and breastfeeding outcomes in Vietnam, using a large multi-centre prospective cohort design. The study found that the rates of breastfeeding from discharge to six months were lower in the caesarean delivery group when compared to the mothers who deliver vaginally. We recommend the provision of extra support to mothers with caesarean section to increase their breastfeeding rates and breastfeeding duration.

The content of this section is covered by the published paper below, which addresses the **Objective 4**, to determine the association between caesarean section and breastfeeding outcomes include early breastfeeding, prelacteal feeds, 'any', 'predominant' and 'exclusive' breastfeeding at different time points following childbirth to twelve months postpartum.

Citation:

Hoang Nguyen, P. T., C. W. Binns, A. Vo Van Ha, C. L. Nguyen, T. Khac Chu, D.
V. Duong, D. V. Do, and A. H. Lee. "Caesarean Delivery Associated with Adverse Breastfeeding Practices: A Prospective Cohort Study." *J Obstet Gynaecol* (Sep 4 2019): 1-5. <u>http://dx.doi.org/10.1080/01443615.2019.1647519</u>. [Impact factor: 0.588]



The Journal of
Obstetrics and
Gynaecology

Journal of Obstetrics and Gynaecology

ISSN: 0144-3615 (Print) 1364-6893 (Online) Journal homepage: https://www.tandfonline.com/loi/ijog20

Caesarean delivery associated with adverse breastfeeding practices: a prospective cohort study

Phung Thi Hoang Nguyen, Colin W. Binns, Anh Vo Van Ha, Cong Luat Nguyen, Tan Khac Chu, Dat Van Duong, Dung Van Do & Andy H. Lee

To cite this article: Phung Thi Hoang Nguyen, Colin W. Binns, Anh Vo Van Ha, Cong Luat Nguyen, Tan Khac Chu, Dat Van Duong, Dung Van Do & Andy H. Lee (2019): Caesarean delivery associated with adverse breastfeeding practices: a prospective cohort study, Journal of Obstetrics and Gynaecology, DOI: <u>10.1080/01443615.2019.1647519</u>

To link to this article: https://doi.org/10.1080/01443615.2019.1647519



Published online: 04 Sep 2019.

4

Submit your article to this journal 🗹

Article views: 28



💽 View related articles 🗹

🤳 View Crossmark data 🗹

ORIGINAL ARTICLE

Check for updates

Taylor & Francis

Taylor & Francis Group

Caesarean delivery associated with adverse breastfeeding practices: a prospective cohort study

Phung Thi Hoang Nguyen^{a,b}, Colin W. Binns^b, Anh Vo Van Ha^{b,c}, Cong Luat Nguyen^{b,d}, Tan Khac Chu^{b,e}, Dat Van Duong^b, Dung Van Do^a and Andy H. Lee^b

^aFaculty of Public Health, University of Medicine and Pharmacy at Ho Chi Minh City, Ho Chi Minh City, Vietnam; ^bSchool of Public Health, Curtin University, Perth, Australia; ^cFaculty of Public Health, Pham Ngoc Thach University of Medicine, Ho Chi Minh City, Vietnam; ^dNational Immunization Program, National Institute of Hygiene and Epidemiology, Ha Noi, Vietnam; ^eFaculty of Public Health, Hai Phong University of Medicine and Pharmacy, Hai Phong, Vietnam

ABSTRACT

Caesarean delivery rates are increasing in many Asian countries. This study investigated the effects of caesarean section on breastfeeding practices from delivery to twelve months postpartum. A prospect-ive cohort study was conducted on 2030 pregnant women recruited from three cities in Vietnam during 2015–2017. The overall caesarean rate was 38.1%. Mothers who underwent caesarean section were more likely to give prelacteal feeds to their infants (adjusted odds ratio (OR) 13.91, 95% confidence interval (Cl) 10.52–18.39) and as a result have lower rates of early initiation of breastfeeding (adjusted OR 0.04, 95%CI 0.02–0.05). Having a caesarean section reduced the likelihood of (any, predominant and exclusive) breastfeeding from discharge to 6 months postpartum. After 1 year, the any breastfeeding rate was still lower in the caesarean delivery (70.2%) compared with the vaginal delivery group (72.9%), p = .232. Vietnamese women who give birth by caesarean section need extra support to initiate and maintain breastfeeding.

IMPACT STATEMENT

- What is already known on this subject? Early initiation of breastfeeding, and 'exclusive' or 'predominant' breastfeeding rates at discharge are lower in mothers delivering by caesarean section compared to vaginal delivery. Prelacteal feeding rates are higher following caesarean section. However, the association between 'any' breastfeeding duration and caesarean delivery has not been established.
- What the results of this study add? This study showed that caesarean delivery reduced all breastfeeding rates from discharge to six months and any breastfeeding rate at 12 months postpartum in Vietnamese women.
- What the implications are of these findings for clinical practice and/or further research? Further breastfeeding interventions are needed during the postpartum period for mothers who deliver by caesarean section.

Introduction

The steady increase in caesarean deliveries worldwide has raised public health concerns (Betran et al. 2016; Boatin et al. 2018). The World Health Organisation (WHO) has historically suggested a caesarean section rate of 10–15%, although 20% may be optimum according to the latest findings (Robson and de Costa 2017). Global surveys showed that the overall caesarean section rate in nine Asian countries was 27.3% during 2007–2008, and Vietnam had the second highest in the region at 35.6% (Lumbiganon et al. 2010). National statistics on Vietnamese women also reported the increasing rate from 14% in 2009 to 30% in 2015 (United Nations Population Fund 2017). The caesarean delivery rate in Vietnam is

continuing to increase and had risen to 58.5% in 2018 in the Da Nang Province (Giang et al. 2018).

The negative impacts of caesarean section on maternal and child health, as well as the increased costs of healthcare, have been widely documented (Hyde et al. 2012; American College of et al. 2014; Ellwood and Oats 2016; United Nations Population Fund 2017). Moreover, it may lead to adverse breastfeeding outcomes (Rowe-Murray and Fisher 2002; Qiu et al. 2008; Regan et al. 2013). A systematic review of data from 30 countries indicated a negative association between caesarean delivery and early breastfeeding (Prior et al. 2012). Results from a recent meta-analysis of Chinese studies showed that after caesarean section, the odds of 'exclusive'

KEYWORDS

Caesarean delivery; breastfeeding; prelacteal feeding; Vietnam; prospective cohort breastfeeding at discharge (pooled odds ratio (OR) 0.53, 95% confidence interval (CI) 0.41–0.68) and breastfeeding at four months postpartum (pooled OR 0.61, 95% CI 0.53–0.71) were lower when compared to vaginal delivery (Zhao et al. 2017). However, the effect of caesarean section on breastfeeding at 6 months postpartum was still inconclusive, while evidence is lacking beyond 6 months.

Long-term breastfeeding can protect infants against infections and dental malocclusion, reduce overweight and enhance their intelligence, while preventing certain chronic diseases such as diabetes, breast cancer and ovarian cancer for the mothers (Victora et al. 2016). In Vietnam, although lower early breastfeeding rates after caesarean section have been observed (Thu et al. 2012; Nguyen et al. 2013; Bui et al. 2016), published details are lacking concerning infant feeding practices in both short and long term. The aim of the present prospective cohort study was to determine the effects of caesarean section on breastfeeding outcomes for Vietnamese women from discharge to 12 months postpartum.

Materials and methods

This study utilised data from a multi-centre prospective cohort study in Vietnam (Nguyen et al. 2017). A total of 2030 pregnant women were recruited from six hospitals across three cities during their antenatal examination at 24–28 weeks of gestation commencing in August 2015. After delivery these mothers were followed up before hospital discharge, then at 1, 3, 6, and 12 months postpartum until December 2017. Ethics approval was obtained from both Curtin University (HR32/2015) and Hai Phong University (No. 05/PHUMPRB) Human Research Ethics Committees, and the study protocol was approved by all six hospitals.

Participants were pregnant women who (1) were permanent residents at the respective study locations; (2) aged 18 years or older; (3) had a singleton pregnancy; (4) not having any serious pre-existing health conditions (as indicated in medical records); and (5) able to read the information sheet and sign the consent form. Based on our selection criteria, 19 women were removed from subsequent analysis due to (1) serious maternal health problems and/or did not allow their babies to be breastfeed (n = 2 with human immunodeficiency virus, n = 1 baby transferred to an orphanage); (2) termination of pregnancy due to intrauterine growth restriction (n = 1), enduring a stillbirth (n = 8), or infant death within 12 months (n = 7).

Mode of delivery (vaginal or caesarean section) was confirmed using hospital medical records. Breastfeeding practices were classified according to WHO definitions (World Health Organization 2008a), as follows.

Early initiation of breastfeeding: putting newborns to the breast within one hour of birth.

Exclusive breastfeeding: babies receiving breastmilk only (including milk expressed or from a wet nurse) while giving no other food or liquid, not even water, with the exception of drops or syrups consisting of vitamins, mineral supplements or medicines.

Predominant breastfeeding: babies receiving breastmilk as the predominant source of nourishment with some types of liquids (water and water-based drinks, fruit juice), ritual fluids and oral rehydration salts, drops or syrups (supplements or medicine), but nothing else.

Any breastfeeding: when a child was receiving breastmilk with or without other drinks, formula or other infant food.

Prelacteal feeding: any foods given before the onset of lactogenesis II, which is the onset of copious breastmilk secretion occurring within four days of birth (Neville and Morton 2001).

Feeding practices were repeatedly assessed via five faceto-face interviews before hospital discharge, then at 1, 3, 6, and 12 months postpartum during home visits. Information on early breastfeeding initiation and prelacteal feeding was obtained using the respective question 'How long after birth before you put your baby to the breast?' and 'What was your baby's first feed?', whereas methods of exclusive, predominant or any breastfeeding were classified through the question 'How are you feeding your baby?'

Other variables to be considered as plausible confounding factors were determined from the literature (Hobbs et al. 2016; Wallenborn and Masho 2016; Zhao et al. 2017; Doughty et al. 2018). These included maternal socio-demographic characteristics collected at the baseline interview, namely, age (years), education, occupation, parity, passive smoking, and gestational diabetes status. Passive smoking at home and workplace was obtained using the WHO STEPS questions (World Health Organization 2008b). The diagnosis of gestational diabetes followed the criteria from the International Association of Diabetes and Pregnancy Study Group (International Association of Diabetes Pregnancy Study Groups Consensus Panel et al. 2010). Further information on birth outcomes was retrieved from medical records, such as birthweight (g), admission to neonatal intensive care unit (yes/ no), and preterm birth (defined as babies born alive before 37 weeks of gestation) (World Health Organization 2018b).

Comparisons between caesarean and vaginal delivery groups were made using Chi-square or Fisher exact tests. Multivariable logistic regression models were fitted to ascertain the association between mode of delivery and breastfeeding outcomes, accounting for the effects of the aforementioned covariates, with results reported in terms of OR and their corresponding 95% CI. All statistical analyses were performed using the SPSS package version 22 (IBM, Armonk, NY).

Results

During the 12 months postnatal period, 296 women were either lost to follow-up or withdrew from the study, resulting in n = 1715 participants (84.5%) remaining in the cohort. No differences in demographic characteristics were found between final participants and non-completers, except occupation and education (p < .05). The caesarean section rate was 38.1%. Table 1 compares the characteristics of participants by mode of delivery. Significant differences between caesarean and vaginal delivery groups were evident in age,

Table 1. Characteristics of participants by mode of delivery (n = 1715)

Characteristics	Total N (%)	Caesarean delivery	Vaginal delivery	p^{a}
	1715 (100)	654 (38.1)	1061 (61.9)	
Maternal age (years)				<.001
<25	548 (32.0)	170 (26.0)	378 (35.6)	
25–35	1029 (60.0)	407 (62.2)	622 (58.6)	
>35	138 (8.0)	77 (11.8)	61 (5.8)	
Occupation				.020
Farmers	257 (15.0)	103 (15.8)	154 (14.5)	
Workers	685 (39.9)	231 (35.3)	454 (42.8)	
Office/technical staff	401 (23.4)	172 (26.3)	229 (21.6)	
Sales worker	278 (16.2)	106 (16.2)	172 (16.2)	
Housewife/unemployed	94 (5.5)	42 (6.4)	52 (4.9)	
Educational level				.002
Less than high school	576 (33.6)	214 (32.7)	362 (34.1)	
High school graduate	447 (26.1)	145 (22.2)	302 (28.5)	
College/University	692 (40.3)	295 (45.1)	397 (37.4)	
Parity				.620
0	658 (38.4)	255 (39.0)	403 (38.0)	
1	638 (37.2)	234 (35.8)	404 (38.1)	
>2	419 (24.4)	165 (25.2)	254 (23.9)	
Passive smoking	1132 (66.0)	432 (66.1)	700 (66.0)	.973
Gestational diabetes	373 (21.8)	165 (25.3)	208 (19.7)	.007
Birthweight (g)				.023
<2500	64 (3.7)	26 (4.0)	38 (3.6)	
2500-4000	1630 (95.1)	614 (93.9)	1016 (95.8)	
>4000	21 (1.2)	14 (2.1)	7 (0.6)	
Admission to neonatal intensive care unit	44 (2.6)	21 (3.2)	23 (2.2)	.184
Preterm birth (<37 weeks)	72 (4.2)	29 (4.4)	43 (4.1)	.702

^aFrom Chi-square tests.

Table 2. Comparison of breastfeeding practices between caesarean and vaginal delivery groups (n = 1715).

	Total (<i>n</i> = 1715)	Caesarean delivery (n = 654)	Vaginal delivery (n = 1061)			
Feeding practices	n (%)	n (%)	n (%)	p^{a}	Crude OR (95% CI)	Adjusted OR ^b (95% CI)
Early BF (within 1 hour)	607 (35.4)	29 (4.4)	578 (54.5)	<.001	0.04 (0.03-0.06)	0.04 (0.02-0.05)
Prelacteal feeding	967 (56.4)	578 (88.4)	389 (36.7)	<.001	13.14 (10.03–17.21)	13.91 (10.52–18.39)
Exclusive BF at discharge	324 (18.9)	44 (6.7)	280 (26.4)	<.001	0.20 (0.14-0.28)	0.20 (0.15-0.29)
Exclusive BF at 1 month	270 (15.7)	39 (6.0)	231 (21.8)	<.001	0.23 (0.16-0.32)	0.23 (0.16-0.33)
Exclusive BF at 3 months	225 (13.1)	32 (4.9)	193 (18.2)	<.001	0.23 (0.16-0.34)	0.23 (0.16-0.34)
Exclusive BF at 6 months	34 (2.0)	3 (0.5)	31 (2.9)	<.001	0.15 (0.05-0.50)	0.13 (0.04-0.44)
Predominant BF at discharge	358 (20.9)	47 (7.2)	311 (29.3)	<.001	0.19 (0.13-0.26)	0.19 (0.14–0.27)
Predominant BF at 1 month	310 (18.1)	43 (6.6)	267 (25.2)	<.001	0.21 (0.15-0.29)	0.21 (0.15-0.30)
Predominant BF at 3 months	261 (15.2)	37 (5.7)	224 (21.1)	<.001	0.22 (0.16-0.32)	0.23 (0.16-0.33)
Predominant BF at 6 months	42 (2.5)	3 (0.5)	39 (3.7)	<.001	0.12 (0.04-0.39)	0.11 (0.03-0.35)
Any BF at discharge	1568 (91.4)	557 (85.2)	1011 (95.3)	<.001	0.28 (0.20-0.41)	0.28 (0.19-0.40)
Any BF at 1 month	1686 (98.3)	638 (97.6)	1048 (98.8)	.057	0.49 (0.24-1.04)	0.43 (0.19-0.93)
Any BF at 3 months	1601 (93.4)	601 (91.9)	1000 (94.3)	.057	0.69 (0.47-1.01)	0.63 (0.42-0.94)
Any BF at 6 months	1492 (87.0)	553 (84.6)	939 (88.5)	.018	0.71 (0.54-0.94)	0.66 (0.49-0.89)
Any BF at 12 months	1232 (71.8)	459 (70.2)	773 (72.9)	.232	0.88 (0.71–1.09)	0.81 (0.65–1.01)

^aFrom Chi-square tests or Fisher exact test.

^bAdjusted for maternal age, occupation, education, parity, passive smoking, gestational diabetes, birthweight, admission to neonatal intensive care unit, and preterm birth.

BF: breastfeeding; CI: confidence interval; OR: odds ratio.

occupation, education, gestational diabetes, and birthweight. In particular, mothers who delivered by caesarean section appeared to be older (mean age 26.9 versus 28.5 years), more highly educated and had a higher prevalence of gestational diabetes than their vaginal delivery counterparts.

Although the great majority (> 90%) of the cohort had been breastfeeding their newborns before hospital discharge, the caesarean mothers experienced a significantly lower prevalence (85% versus 95%). Table 2 shows that only 4.4% of babies born by caesarean section received breastmilk within 1 hour after birth, compared to over half (54.5%) among those delivered vaginally. Their likelihood of early breastfeeding initiation was low, the adjusted OR being 0.04 (95% Cl 0.02–0.05). Furthermore, these caesarean born infants were more likely to be given prelacteal foods (88.4% versus 36.7%; adjusted OR 13.91 (95% CI 10.52–18.39)), with formula milk commonly fed to them (92.8% versus 70.5%; p < .001) before hospital discharge.

The results in Table 2 also indicate that 'exclusive' and 'predominant' breastfeeding rates from discharge to 6 months were significantly lower in the caesarean section group than the vaginal delivery group. Similarly, 'any' breastfeeding rates were lower, especially at discharge (p < .001) and at 6 months postpartum (p = .018). After 1 year, the 'any' breastfeeding rate remained lower among mothers who delivered by caesarean section (70.2%) than those with vaginal delivery (72.9%), though the difference was not statistically significant (p = .232).

Discussion

The findings of this large prospective cohort study showed that caesarean delivery is associated with adverse breastfeeding outcomes, especially during the first 6 months postpartum. The rate of 'any' breastfeeding in the long term (12 months) was also lower among mothers who underwent caesarean section, albeit the difference of 2.7% did not attain statistically significance (p = .232).

The caesarean section rate of 38.1% was higher than the national average of 27.5% in 2010–2014 (Boatin et al. 2018) but lower than the 58.5% previously reported in the Da Nang province (Giang et al. 2018). It should be noted that the national rate in the 2018 WHO report was derived from the Demographic and Health Surveys and Multiple Indicator Cluster Surveys 2000-04 and 2010-14, while the annual increase in prevalence was expected to be 1.6% (Boatin et al. 2018).

Our findings are consistent with a meta-analyses of 42 studies, in which early-to-6-month breastfeeding rates were lower after caesarean section (Prior et al. 2012). The high prevalence of caesarean section was a main cause for delaying early breastfeeding initiation and giving prelacteal foods to the newborns. Similarly, the odds of prelacteal feeding increased three times for caesarean section infants according to a previous study in Vietnam (OR 2.94, 95% CI 2.39–3.61) (Nguyen et al. 2013). Due to the high rate of prelacteal feeding (56.4%) with mainly formula milk, the exclusive and predominant breastfeeding rates were low in Vietnamese infants.

Consequently, managing post-caesarean infant feeding has become a growing concern for maternal and child health professionals particularly in the early recovery period (Rowe-Murray and Fisher 2002; Spear 2006). Findings from a recent systematic review on interventions on breastfeeding after caesarean section suggested very few studies (seven control trials) have focussed on components such as early skin-toskin contact, breastfeeding education and support, sidecar bassinets and breast pump provision (Beake et al. 2017), even though current breastfeeding policy of baby friendly hospitals specifically addresses post-caesarean delivery and promotes early skin-to-skin contact (Singh et al. 2017; World Health Organization 2018a).

It is a common practice to administer antibiotics after caesarean section, with two reports of 63% and 100% prescription rates in United States and Scotland, respectively (Denison et al. 2003; Brubaker et al. 2014). The use of prophylactic antibiotics is now above 90% in Vietnam (Morisaki et al. 2014). Following recent studies it may increase further (Knight et al. 2019). Mothers may delay breastfeeding to avoid transmission of antibiotics to their newborns (Duong et al. 2004). Such challenges to establish appropriate infant feeding practices have been documented for caesarean mothers residing in Da Nang province (Nguyen et al. 2018). In Vietnam, mothers are often separated from their babies after caesarean delivery (United Nations Population Fund 2017), and may experience more pain which result in lower rates of early initiation and exclusive breastfeeding at discharge (Duong et al. 2004; Bui et al. 2016). Limited milk volume for the first 5 days after caesarean

section is also a barrier for exclusive breastfeeding (Evans et al. 2003; Cohen et al. 2018).

Strengths of this study include the following: a multicentre prospective cohort study design with a large sample size; longitudinal repeated measures of breastfeeding outcomes with five times data collection up to 12 months postpartum; application of WHO standard definitions of breastfeeding indicators; confirmation (particularly for mode of delivery) with medical records whenever feasible; and appropriate statistical methods to account for the effects of confounding factors. The findings are applicable to the general Vietnam population. However, several limitations should be considered. First, residual confounding may still persist, especially social, parental or professional factors, which may affect breastfeeding behaviour but such information was not collected in our study. Second, the majority of the participants (72%) were still breastfeeding at 12 months postpartum, making it difficult to determine the exact duration of 'any' breastfeeding for assessing the long-term effect of caesarean section. Third, information on elective or unplanned caesarean section was not available, which might also affect the mother's breastfeeding decision.

In conclusion, caesarean delivery was associated with adverse breastfeeding practices, from early stage after delivery to 6 months postpartum. Interventions are needed to encourage Vietnamese mothers to initiate and maintain breastfeeding and inhibit prelateal feeds soon after the operation. Assistance and support from community nurses are also important to further educate mothers before and after caesarean section given the established benefits of breastfeeding to both maternal and child health.

Acknowledgements

The authors are grateful to all women who participated in this study, the hospitals, and data enumerators for their support in data collection.

Disclosure statement

No potential conflict of interest was reported by the authors.

Funding

This study was partially supported by Curtin University, Perth, Western Australia.

References

- American College Of, O., Gynecologists, Society For Maternal-Fetal, M, Caughey AB, Cahill AG, Guise JM, Rouse DJ. 2014. Safe prevention of the primary cesarean delivery. American Journal of Obstetrics and Gynecology 210:179–193.
- Beake S, Bick D, Narracott C, Chang Y-S. 2017. Interventions for women who have a caesarean birth to increase uptake and duration of breastfeeding: a systematic review. Maternal and Child Nutrition 13:12390.
- Betran AP, Ye J, Moller AB, Zhang J, Gulmezoglu AM, Torloni MR. 2016. The increasing trend in caesarean section rates: global, regional and national estimates: 1990–2014. PLoS One 11:E0148343.
- Boatin AA, Schlotheuber A, Betran AP, Moller AB, Barros AJD, Boerma T, et al. 2018. Within country inequalities in caesarean section rates:

observational study of 72 low and middle income countries. BMJ 360: K55.

- Brubaker SG, Friedman AM, Cleary KL, Prendergast E, D'Alton ME, Ananth CV, Wright JD. 2014. Patterns of use and predictors of receipt of antibiotics in women undergoing cesarean delivery. Obstetrics & Gynecology 124:338–344.
- Bui QT, Lee HY, Le AT, Van Dung D, Vu LT. 2016. Trends and determinants for early initiation of and exclusive breastfeeding under six months in Vietnam: results from the multiple indicator cluster surveys, 2000–2011. Global Health Action 9:29433.
- Cohen SS, Alexander DD, Krebs NF, Young BE, Cabana MD, Erdmann P, et al. 2018. Factors associated with breastfeeding initiation and continuation: a meta-analysis. The Journal of Pediatrics 203:190–196 E21.
- Denison FC, Hughes RG, Sargent L, Calder AA. 2003. Caesarean section audit. Journal of Obstetrics and Gynaecology 23:S54.
- Doughty KN, Ronnenberg AG, Reeves KW, Qian J, Sibeko L. 2018. Barriers to exclusive breastfeeding among women with gestational diabetes mellitus in the United States. Journal of Obstetric, Gynecologic, and Neonatal Nursing 47:301–315.
- Duong DV, Binns CW, Lee AH. 2004. Breast-feeding initiation and exclusive breast-feeding in rural Vietnam. Public Health Nutrition 7: 795–799.
- Ellwood D, Oats J. 2016. Every caesarean section must count. The Australian and New Zealand Journal of Obstetrics and Gynaecology 56:450–452.
- Evans KC, Evans RG, Royal R, Esterman AJ, James SL. 2003. Effect of caesarean section on breast milk transfer to the normal term newborn over the first week of life. Archives of Disease in Childhood. Fetal and Neonatal Edition 88:F380–F382.
- Giang HTN, Ulrich S, Tran HT, Bechtold-Dalla Pozza S. 2018. Monitoring and interventions are needed to reduce the very high caesarean section rates in Vietnam. Acta Paediatrica 107:2109.
- Hobbs AJ, Mannion CA, Mcdonald SW, Brockway M, Tough SC. 2016. The impact of caesarean section on breastfeeding initiation, duration and difficulties in the first four months postpartum. BMC Pregnancy and Childbirth 16:90.
- Hyde MJ, Mostyn A, Modi N, Kemp PR. 2012. The health implications of birth by caesarean section. Biological Reviews 87:229-243.
- International Association Of Diabetes Pregnancy Study Groups Consensus Panel, Metzger BE, Gabbe SG, Persson B, Buchanan TA, Catalano PA, Damm P, et al. 2010. International association of diabetes and pregnancy study groups recommendations on the diagnosis and classification of hyperglycemia in pregnancy. Diabetes Care 33:e98–82.
- Knight M, Chiocchia V, Partlett C, Rivero-Arias O, Hua X, Hinshaw K, et al. 2019. Prophylactic antibiotics in the prevention of infection after operative vaginal delivery (Anode): a multicentre randomised controlled trial. Lancet 393:2361–2362.
- Lumbiganon P, Laopaiboon M, Gulmezoglu AM, Souza JP, Taneepanichskul S, Ruyan P, World Health Organization Global Survey On, M. & Perinatal Health Research, G, et al. 2010. Method of delivery and pregnancy outcomes in Asia: the who global survey on maternal and perinatal health 2007–08. The Lancet 375:490–499.
- Morisaki N, Ganchimeg T, Ota E, Vogel JP, Souza JP, Mori R, Newborn Health Research, N, et al. 2014. Maternal and institutional characteristics associated with the administration of prophylactic antibiotics for caesarean section: a secondary analysis of the world health organization multicountry survey on maternal and newborn health. BJOG: An International Journal of Obstetrics and Gynaecology 121:66–75.
- Neville MC, Morton J. 2011. Physiology And Endocrine Changes Underlying Human Lactogenesis Ii. Journal of Nutrition 131:3005s–8s.
- Nguyen CL, Nguyen PTH, Chu TK, Ha AVV, Pham NM, Duong DV, et al. 2017. Cohort Profile: maternal lifestyle and diet in relation to

pregnancy, postpartum and infant health outcomes in Vietnam: a multicentre prospective cohort study. BMJ Open 7:E016794.

- Nguyen PH, Keithly SC, Nguyen NT, Nguyen TT, Tran LM, Hajeebhoy N. 2013. Prelacteal feeding practices in Vietnam: challenges and associated factors. Bmc Public Health 13:932.
- Nguyen PTK, Tran HT, Thai TTT, Foster K, Roberts CL, Marais BJ. 2018. Factors associated with breastfeeding intent among mothers of newborn babies in Da Nang, Viet Nam. International Breastfeeding Journal 13:2–7.
- Prior E, Santhakumaran S, Gale C, Philipps LH, Modi N, Hyde MJ. 2012. Breastfeeding after cesarean delivery: a systematic review and metaanalysis of world literature. The American Journal of Clinical Nutrition 95:1113–1135.
- Qiu L, Binns C, Zhao Y, Lee A, Xie X. 2008. Breastfeeding following caesarean section in Zhejiang Province: public health implications. Asia-Pacific Journal of Public Health 20:220–227.
- Regan J, Thompson A, Defranco E. 2013. The influence of mode of delivery on breastfeeding initiation in women with a prior cesarean delivery: a population-based study. Breastfeeding Medicine 8:181–186.
- Robson SJ, De Costa CM. 2017. Thirty years of the World Health Organization's target caesarean section rate: time to move on. The Medical Journal of Australia 206:181–185.
- Rowe-Murray HJ, Fisher JRW. 2002. Baby friendly hospital practices: cesarean section is a persistent barrier to early initiation of breastfeeding. Birth 29:124–131.
- Singh K, Khan SM, Carvajal-Aguirre L, Brodish P, Amouzou A, Moran A. 2017. The importance of skin-to-skin contact for early initiation of breastfeeding in Nigeria and Bangladesh. Journal of Global Health 7: 020505.
- Spear HJ. 2006. Policies and practices for maternal support options during childbirth and breastfeeding initiation after cesarean in southeastern hospitals. Journal of Obstetric, Gynecologic, and Neonatal Nursing 35:634–643.
- Thu HN, Eriksson B, Khanh TT, Petzold M, Bondjers G, Kim CN, et al. 2012. Breastfeeding practices in urban and rural Vietnam. Bmc Public Health 12:964.
- United Nations Population Fund. 2017. Viet Nam Midwifery Report
- Victora CG, Bahl R, Barros AJ, Franca GV, Horton S, Krasevec J, Lancet Breastfeeding Series, G, et al. 2016. Breastfeeding in the 21st century: epidemiology, mechanisms, and lifelong effect. The Lancet 387: 475–490.
- Wallenborn JT, Masho SW. 2016. The interrelationship between repeat cesarean section, smoking status, and breastfeeding duration. Breastfeeding Medicine 11:440–447.
- World Health Organization. 2008a. Indicators for assessing infant and young child feeding practices: part 1-definition: conclusions of a consensus meeting held 6–8 November 2007 In Washington D.C [accessed 2018 Apr 5]. Available from: http://Apps.Who.Int/Iris/Bitstream/10665/43895/1/9789241596664_Eng.Pdf
- World Health Organization. 2008b. Who steps instrument (Core and expanded), [accessed 2017 Jul 1]. Available from: http://www.Who.Int/ Chp/Steps/Instrument/Steps_Instrument_V3.1.Pdf?Ua=1
- World Health Organization. 2018a. Implementary guidance: protecting, promoting and supporting breastfeeding in facilities providing maternity and newborn services: the revised baby friendly hospital initiative.
- World Health Organization. 2018b. Preterm birth [accessed 2018 Aug 5]. Available from: http://www.Who.Int/News-Room/Fact-Sheets/Detail/ Preterm-Birth.
- Zhao J, Zhao Y, Du M, Binns CW, Lee AH. 2017. Does caesarean section affect breastfeeding practices in China? A systematic review and meta-analysis. Maternal and Child Health Journal 21:2008.

4.4. Association between feeding practices and infant health outcomes

This is the first study that aimed to examine the relation between early formula feeding, together with prelacteal feed, and infant hospitalisation, lower respiratory tract infection and diarrheal illness, using a large multicentre prospective cohort design. The study found that the rates of hospitalisation, lower respiratory tract infection and diarrheal illness of infants from discharge to twelve months postpartum were lower in prelacteal-fed and early formula-fed groups when compared to the infants without prelacteal and early formula feeds. However, the association between early formula feeds and diarrhoea was not significant after adjustment of covariates or confounders (maternal socio-demographic characteristics and birth related factors). We recommend increasing awareness about these risks to nurses and midwives, who directly give breastfeeding counselling to mothers. Extra supports for mothers who having difficulties in initiating breastfeeding in hospital should be provided, to maintain 'full or exclusive' breastfeeding and to prevent infants from future illness and hospital admission.

The content of this section is covered by the published paper below, which addresses the **Objective 5**, to determine the prevalence of prelacteal feeds and early formula feeding, and their associations with infant hospitalisation, diarrhoea and lower respiratory tract infection within twelve months postpartum.

Citation:

Nguyen, **P**., C. W. Binns, A. V. V. Ha, T. K. Chu, L. C. Nguyen, D. V. Duong, D. V. Do, and A. H. Lee. "Prelacteal and Early Formula Feeding Increase Risk of Infant

Hospitalisation: A Prospective Cohort Study." *Arch Dis Child* (Sep 15 2019). <u>http://dx.doi.org/10.1136/archdischild-2019-316937</u>. [Impact factor: 3.158]

Prelacteal and early formula feeding increase risk of infant hospitalisation: a prospective cohort study

Phung Nguyen ^(D), ^{1,2} Colin W Binns, ² Anh Vo Van Ha, ^{2,3} Tan Khac Chu, ^{2,4} Luat Cong Nguyen, ^{2,5} Dat Van Duong, ² Dung Van Do, ¹ Andy H Lee²

► Additional material is published online only. To view, please visit the journal online (http://dx.doi.org/10.1136/ archdischild-2019-316937)

¹Faculty of Public Health, University of Medicine and Pharmacy at Ho Chi Minh, Ho Chi Minh City, Vietnam ²School of Public Health, Curtin University Bentley Campus, Perth, Western Australia, Australia ³Faculty of Public Health. Pham Ngoc Thach University of Medicine, Ho Chi Minh City, Vietnam ⁴Faculty of Public Health, Hai Phong Medical University, Hai Phong, Vietnam ⁵National Immunization Program, National Institute of Hygiene and Epidemiology, Hanoi, Vietnam

Correspondence to

Ms Phung Nguyen, Faculty of Public Health, University of Medicine and Pharmacy at Ho Chi Minh, Ho Chi Minh City 700000, Vietnam; nthphungytcc@ump.edu.vn

Received 29 January 2019 Revised 5 August 2019 Accepted 6 August 2019

Check for updates

© Author(s) (or their employer(s)) 2019. No commercial re-use. See rights and permissions. Published by BMJ.

To cite: Nguyen P, Binns CW, Ha AVV, et al. Arch Dis Child Epub ahead of print: [please include Day Month Year]. doi:10.1136/ archdischild-2019-316937

ABSTRACT

Objective To ascertain the relationship between prelacteal feeding, early formula feeding and adverse health outcomes, especially hospitalisation during the first year of life.

Design Multicentre prospective cohort study. **Setting** Six hospitals across three cities in Vietnam. **Patients** A total of 2030 pregnant women were recruited at 24–28 weeks of gestation and followed up at hospital discharge, 1, 3, 6 and 12 months post partum.

Main outcome measures Rates of infant hospitalisation, diarrhoea and lower respiratory tract infection during the first 12 months.

Results For the final complete sample (n=1709, 84%), about one-quarter of the infants experienced diarrhoea (25.5%) or were admitted to hospital with at least one episode (24.8%), and almost half (47.6%) the cohort contracted lower respiratory tract infection by 12 months. The prevalence of prelacteal feeding was high (56.5%) while formula feeding was common (79.5%) before hospital discharge, both of which increased the risks of adverse health outcomes particularly hospitalisation by approximately 1.5-fold, with adjusted OR (95% CI) 1.43 (1.09 to 1.88) and 1.48 (1.07 to 2.05), respectively for these infants by 12 months, when compared with others who were exclusively breast fed.

Conclusions Prelacteal feeding and early formula feeding before hospital discharge are associated with higher risks of infection and hospital admission in Vietnamese infants. Support for exclusive breast feeding should be provided to mothers to avoid the adverse consequences of giving formula milk and prelateal foods.

INTRODUCTION

Respiratory infections and diarrhoea are the most common causes of death in children under 5 years of age, especially in low-income and middle-income countries.^{1–3} In Vietnam, the proportion of deaths among children under 5 years attributable to pneumonia is 10%-14% and diarrhoea is 5%-9%.14 Current evidence has shown a link between infant feeding types and hospitalisation for infectious diseases including respiratory infections and diarrhoea.⁵⁻¹¹ For example, a cross-sectional study of Vietnamese infants <5 months in 2011 reported that early initiation and exclusive breast feeding were inversely associated with the prevalence of diarrhoea and acute respiratory infections.¹² Another prospective cohort study of 1049 infants in 2015 concluded that exclusive breast feeding at 6 weeks of age reduced the odds of inpatient

What is already known on this topic?

- Giving prelacteal foods and formula milk to infants soon after birth is a common practice in Vietnam.
- The effects of early feeding method on infant illnesses have been documented in crosssectional surveys and birth cohort studies, but were mostly limited to 6 months after birth.

What this study adds?

- Prelacteal feeding and formula feeding before hospital discharge are associated with higher risks of infection and hospital admission during the first 12 months of life.
- Interventions to support exclusive breast feeding and to curtail the use of formula milk and prelacteal foods are needed to protect infants against infectious diseases.

admission for suspected pneumonia and diarrhoeal illness.¹³

In Vietnam, high prevalence of prelacteal feeding and formula feeding has been reported in several studies.^{12 14 15} However, the relationships between prelacteal and early formula feeding, infant illness and hospitalisation have not been investigated in detail. Therefore, the present prospective cohort study aimed to ascertain specifically the risk of hospitalisation within 1 year of birth for infants who were given prelacteal or early formula feeds. We hypothesise that infants fed with prelacteal foods or infant formula soon after birth experience higher rates of hospitalisation and childhood illnesses than their exclusively breastfed counterparts.

MATERIALS AND METHODS Design

A multicentre prospective cohort study was undertaken between August 2015 and December 2017 at six hospitals across three cities of Vietnam.¹⁶ A total of 2030 pregnant women were recruited during their antenatal care visits between 24 and 28 weeks of gestation. After childbirth, participants were followed up at hospital discharge, then at 1, 3, 6 and 12 months post partum.



Participants

We recruited pregnant women who (1) were permanent residents in the study locations; (2) ≥ 18 years of age; (3) at 24–28 weeks of gestation; (4) had a singleton pregnancy; (5) did not have any serious pre-existing health conditions according to medical records and (6) were able to read the information sheet and sign the consent form.

Main exposures

Breastfeeding practices were defined according to the WHO criteria.¹⁷ Prelacteal feeds are any foods (such as water, honey, formula milk and fruit juice) given before the onset of lactogenesis II, that is, the onset of copious breastmilk secretion occurring within 4 days of birth.¹⁸ Early formula feeding refers to a baby receiving any amount of any kind of reconstituted milk products or replacer after birth and before hospital discharge. In this study, prelacteal and early formula feeding were not mutually exclusive and recorded as binary variables (yes; no) at hospital discharge using the question "What was your baby's first feed after birth?" and "How are you feeding your baby?", respectively.

Outcome measures

The main outcomes were the presence (yes; no) of hospitalisation, diarrhoea and lower respiratory tract infection during the first 6 months and the first year of life. Hospitalisation refers to any inpatient admission of the infant due to illness or medical problems. Information on hospital admission (for any reason such as fever, jaundice, ear infection, diarrhoea and lower respiratory tract infection) was collected at the 1, 3, 6 and 12 months follow-up interviews using the question "Has your baby had any inpatient admission since the last interview?" Medical records were used to confirm such illness outcomes and hospital admission whenever feasible. All mothers were able to provide documentary evidence of admission to hospital and/or diagnosis from their medical invoices and infant health record books. A diarrhoea was defined as 'the passage of three or more loose or liquid stools per day, or more frequently than is normal for the individual'.¹⁹ Symptoms for a lower respiratory tract infection were 'at least one specific lower respiratory tract sign (fast or difficulty breathing, chest wall indrawing) and/or abnormal auscultatory findings (crackles/crepitations or bronchial breath sounds)'.²⁰ Although these two outcomes might overlap with the hospitalisation outcome for some cases, specific information on each admission episode was not collected, so that subcategorisation of the hospitalisation outcome was not feasible.

Other variables

Information on confounding factors such as maternal and sociodemographic characteristics, as suggested in the literature,^{8 9 11 21} was collected at the baseline interview. Gestational diabetes was diagnosed following the criteria from the International Association of the Diabetes and Pregnancy Study Groups, with at least one glucose value above the threshold: fasting plasma glucose \geq 5.1 mmol/L, 1 hour plasma glucose \geq 10.0 mmol/L, 2 hours plasma glucose $\geq 8.5 \text{ mmol/L}^{22}$. Variables related to birth were retrieved from medical records at hospital discharge, which included gestational age, gestational weight gain, caesarean section, infant gender, birth weight and admission to neonatal intensive care unit. Infant feeding methods after discharge were assessed through the question "How are you feeding your baby?" at the postpartum interviews. Any breastfeeding duration (weeks) was recorded at the interviews by asking "How old was your baby when you stopped breast feeding?"

Statistical analysis

In addition to descriptive statistics, group comparisons were made between infants with and without hospital admission during the first year, using χ^2 test for categorical variables and t-test for continuous variables. Cumulative prevalence of the outcomes were computed at the four follow-up time points. Separate logistic regression analyses were then performed to determine the associations between prelacteal feeding, early formula feeding and the risks of hospitalisation, diarrhoea and lower respiratory tract infection during the first 6 months and the first year of life, with adjusted OR (AOR) and associated 95% CIs to account for the effects of plausible confounding factors. Covariates included in the 12 logistic regression models were maternal age (years), occupation (working; not working), education level (secondary school or lower; high school graduate; college, university or above), parity (0; 1; \geq 2), prepregnancy body mass index (kg/m²), gestational diabetes status (yes; no), gestational age (preterm <37 weeks; not preterm ≥ 37 weeks), gestational weight gain (kg), caesarean section (yes; no), birth weight (g), infant gender (boy; girl) and newborn admission to neonatal intensive care unit (yes; no). To accommodate the potential effect of feeding practice after discharge, an additional covariate 'any breast feeding at 6 months (yes; no)' was included in the models for 6 months, whereas adjustment for the continuous 'any breastfeeding duration (weeks)' was made in the models for 12 months. All statistical analyses were undertaken using the SPSS package V.22 (IBM, Armonk, New York, USA).

RESULTS

Of the total 2030 pregnant women recruited at baseline,¹⁶ 297 were lost-to-follow up and 24 mothers who experienced serious medical problems (HIV positive, n=2; prepregnancy diabetes, n=6; stillbirth, n=8; termination of pregnancy, n=1; infant death, n=7) were subsequently excluded, leaving n=1709 for data analysis (retention rate 84%). No differences were found in maternal and sociodemographic characteristics between the final participants and the dropouts, except for maternal education (p<0.05).

Table 1 presents the characteristics of our cohort. Preterm births occurred in 4.2% of the sample, while over one-third (38.2%) experienced caesarean section, and only 44 newborns (2.6%) had been admitted to the neonatal intensive care unit. When comparing infants with and without hospitalisation during the first 12 months, the two groups were significantly different in terms of maternal education, infant gender and early feeding methods. In particular, the hospitalised infants had significantly higher rates of prelacteal feeding and formula feeding than their healthy counterparts (61% and 83% vs 55% and 78%, respectively) before hospital discharge. Overall, formula feeding was common (40% at 1 month, 43% at 3 months and 66% at 6 months), but usually in conjunction with breast feeding, even though very few mothers exclusively breast fed their infants (18.8% at discharge and <2% at 6 months).

Table 2 summarises the cumulative prevalence of hospitalisation, diarrhoea and lower respiratory tract infection from the four follow-ups of the cohort. About one-quarter of the infants experienced diarrhoea or were admitted to hospital with at least one episode during the first 12 months, while 14.6% of infants had admission(s) during their second 6 months of life. The prevalence of lower respiratory tract infection was very high, with almost half the cohort contracted the disease by 12 months.

Tables 3 and 4 present the associations between prelacteal feeding, early formula feeding and the adverse health outcomes

	Overall	Hospitalisation during	P value*	
Variables		Yes	No	
Total, n (%)	1709 (100)	423 (24.8)	1286 (75.2)	
Maternal age (years), mean±SD	27.5±5.3	27.1±5.1	27.6±5.3	0.072
Occupation, n (%)				0.816
Currently not working	533 (31.2)	130 (30.7)	403 (31.3)	
Currently working	1176 (68.8)	293 (69.3)	883 (68.7)	
Education level, n (%)				0.031
Secondary school or lower	574 (33.6)	146 (34.5)	428 (33.3)	
High school graduate	445 (26.0)	127 (30.0)	318 (24.7)	
College/university or above	690 (40.4)	150 (35.5)	540 (42.0)	
Parity, n (%)				0.720
0	655 (38.3)	160 (37.8)	495 (38.5)	
1	636 (37.2)	164 (38.8)	472 (36.7)	
≥2	418 (24.5)	99 (23.4)	319 (24.8)	
Pre pregnancy BMI (kg/m ²), mean±SD	20.1±2.4	20.1±2.5	20.1±2.4	0.945
Gestational diabetes†, n (%)				0.391
Yes	373 (21.8)	86 (20.3)	287 (22.3)	
No	1336 (78.2)	337 (79.7)	999 (77.7)	
Gestational age (weeks), n (%)				0.214
Preterm: <37	71 (4.2)	22 (5.2)	49 (3.8)	
Not preterm: ≥37	1638 (95.8)	401 (94.8)	1237 (96.2)	
Gestational weight gain (kg), mean±SD	13.0±4.0	13.3±3.8	13.0±4.0	0.112
Caesarean section, n (%)				0.784
Yes	653 (38.2)	164 (38.8)	489 (38.0)	
No	1056 (61.8)	259 (61.2)	797 (62.0)	
Infant gender, n (%)				<0.001
Воу	875 (51.2)	249 (58.9)	626 (48.7)	
Girl	834 (48.8)	174 (41.1)	660 (51.3)	
Birth weight (g), mean±SD	3146.2±395.0	3120.3±427.7	3154.7±383.4	0.143
Admission to NICU, n (%)				0.078
Yes	44 (2.6)	16 (3.8)	28 (2.2)	
No	1665 (97.4)	407 (96.2)	1258 (97.8)	
Prelacteal feeding, n (%)	966 (56.5)	258 (61.0)	708 (55.0)	0.033
Early formula feeding, n (%)	1352 (79.1)	350 (82.7)	1002 (77.9)	0.034

*From χ^2 and t-tests.

†Based on International Association of the Diabetes and Pregnancy Study Groups criteria (2010).

BMI, body mass index; NICU, neonatal intensive care unit; SD, Standard deviation.

during the first 6 and 12 months, respectively, after adjusting for plausible confounding factors. The observed rates for all outcomes were higher among prelacteal-fed and early formula-fed infants. Both prelacteal and early formula feeding were apparently associated with hospitalisation and diarrhoea but not lower respiratory tract infection during the first 6 months of life (table 3). By 12 months, their risks of adverse health outcomes were almost 1.5 times higher than the exclusively breastfed infants, particularly for hospitalisation, with AOR (95% CI) 1.43

Table 2	Cumulative prevalence of infant hospitalisation, diarrhoea
and lowe	r respiratory tract infection at 1, 3, 6 and 12 months

	Prevalence (one or more episodes)					
Adverse health outcome	≤1 month	≤3 months	≤6 months	≤12 months		
Hospital admission, n (%)	55 (3.2)	125 (7.3)	241 (14.1)	423 (24.8)		
Diarrhoea, n (%)	45 (2.6)	120 (7.0)	256 (15.0)	435 (25.5)		
Lower respiratory tract infection, n (%)	92 (5.4)	242 (14.2)	434 (25.4)	814 (47.6)		

Nguyen P, et al. Arch Dis Child 2019;0:1-5. doi:10.1136/archdischild-2019-316937

(1.09 to 1.88) and 1.48 (1.07 to 2.05), respectively (table 4). The online supplementary table shows the detailed results from fitting the 12 multivariable logistic regression models, each with a different set of significant factors and covariates.

DISCUSSION

This large prospective cohort study confirmed that both prelacteal feeds and early formula feeding before hospital discharge are associated with adverse infant health outcomes during their first year of life. The observed high prevalence of prelacteal feeding and early formula feeding before hospital discharge were consistent with previous cross-sectional studies in Vietnam which reported rates above 50%.¹² ¹⁴ ²³ A recent quasi-experimental study indicated over half the infants received prelacteal feeds, and formula milk was used as the first feed by 65.5% of the control group and 50% overall.²⁴

In Vietnam, respiratory diseases, bacterial and parasitic infections accounted for most hospital admissions in children.²⁵ Compared with the our observed hospitalisation rate of 14.8% for all causes during the first 6 months, a previous cohort study

Feeding method	Hospitalisation (0–6 months)			Diarrhoea (0–6 months)			Lower respiratory tract infection (0–6 months)		
before hospital discharge	Yes n (%)	No n (%)	AOR* (95% CI)	Yes n (%)	No n (%)	AOR* (95% CI)	Yes n (%)	No n (%)	AOR* (95% CI)
Prelacteal feeding									
Yes	148 (15.3)	818 (84.7)	1.44 (1.02 to 2.03)	166 (17.2)	800 (82.8)	1.73 (1.25 to 2.41)	246 (25.5)	720 (74.5)	0.85 (0.65 to 1.12)
No	93 (12.5)	650 (87.5)	1	90 (12.1)	653 (87.9)	1	188 (25.3)	555 (74.7)	1
Formula feeding									
Yes	197 (14.6)	1155 (85.4)	1.39 (0.92 to 2.10)	215 (15.9)	1137 (84.1)	1.50 (1.02 to 2.21)	350 (25.9)	1002 (74.1)	1.00 (0.74 to 1.37)
No	44 (12.3)	313 (87.7)	1	41 (11.5)	316 (88.5)	1	84 (23.5)	273 (76.5)	1

*Adjusted for maternal age (years), occupation (currently not working; currently working), education level (secondary school or lower; high school graduate; college/university or above), parity (0; 1; \geq 2), prepregnancy body mass index (kg/m²), gestational diabetes (yes; no), gestational age (preterm; not preterm), gestational weight gain (kg), caesarean section (yes; no), infant gender (boy; girl), birth weight (g), admission to neonatal intensive care unit (yes; no) and any breast feeding at 6 months (yes; no). The models only included those with complete follow-up data for 12 months (n=1709).

AOR, adjusted OR; CI, confidence interval.

with 6 months follow-up found 8.8% and 4% of infants required inpatient admission for suspected pneumonia and diarrhoeal illness, respectively.¹³ The prevalence of diarrhoea and acute respiratory infection among infants 0–5 months (during the last 2 weeks) was 5.3% and 24.5%, respectively, from another cross-sectional study in Vietnam.¹² These rates appeared to be comparable to our cumulative data at the 6-month follow-up (15% and 25.4%; table 2). Finding from a cohort study in Maldives also showed a large proportion of infants (35.5%) had diarrhoea and acute respiratory tract infection (30.2%) 6 months after birth.⁹

The present study found prelacteal and early formula feeding before hospital discharge are associated with adverse infant health outcomes, especially hospitalisation and lower respiratory tract infection. Data from a cross-sectional study in Vietnam similarly suggested that babies fed with prelacteal foods are more susceptible to acute respiratory illness.¹² The observed marginal association between early formula feeding and diarrhoea was also consistent with the result from a nationwide longitudinal survey of Japanese children.¹¹ Moreover, formula feeding during the first 3 days after birth was found to be associated with increased infant formula feeding and early breastfeeding cessation.²³ Another study from Brazil concluded that hospitalisation contributed to the interruption of exclusive breast feeding and the introduction of infant formula during hospitalisation.²⁶ Breastmilk is known to have immunological protection against infection. On the other hand, provision of prelacteal

foods and formula milk during the first few days of life can increase the infant's exposure to environmental contaminants from non-breastmilk supplements and change the microbiome as a result,^{27 28} thereby increasing their risk of childhood illnesses.

A major strength of this study was the multicentre prospective cohort study design with a large sample size, which enabled the longitudinal repeated measures of infant health outcomes with follow-up interviews at 1, 3, 6 and 12 months after birth; unlike previous cross-sectional surveys or birth cohort studies in Vietnam with limited follow ups (typically 6 months). Moreover, the final retention rate was high at 84%, and data were collected from six hospitals in both north and south of the country, thus representative of the urban population in Vietnam. To overcome the limitation concerning the self-reported nature of the outcome variables, all reported illness symptoms by the mothers were confirmed with medical records whenever feasible, otherwise the diagnoses were reviewed and assigned by a paediatrician following the standard protocol. Consequently, the observed hospitalisation rates might likely overestimate the actual prevalence of childhood illnesses attributable to the adverse feeding methods, but the same magnitude of bias would also apply to the exclusively breastfed infants. Therefore, additional analyses were undertaken for diarrhoea and lower respiratory tract infection to confirm the effects of prelacteal and early formula feeding. The infant health outcomes were classified as binary variables which did not distinguish infants with single and multiple episodes of illness. The data were analysed using

Table 4 Association between prelacteal feeding, early formula feeding and adverse health outcomes during the first year of life									
Feeding method	Hospitalisation (0–12 months)			Diarrhoea (0–12 months)			Lower respiratory tract infection (0–12 months)		
before hospital discharge	Yes n (%)	No n (%)	AOR* (95% CI)	Yes n (%)	No n (%)	AOR* (95% CI)	Yes n (%)	No n (%)	AOR* (95% CI)
Prelacteal feeding									
Yes	258 (26.7)	708 (73.3)	1.43 (1.09 to 1.88)	271 (28.0)	695 (71.9)	1.56 (1.19 to 2.05)	504 (52.2)	462 (47.8)	1.50 (1.18 to 1.90)
No	165 (22.2)	578 (77.8)	1	164 (22.1)	579 (77.9)	1	310 (41.7)	433 (58.3)	1
Formula feeding									
Yes	350 (25.9)	1002 (74.1)	1.48 (1.07 to 2.05)	357 (26.4)	995 (73.6)	1.37 (1.00 to 1.87)	672 (49.7)	680 (50.3)	1.41 (1.08 to 1.83)
No	73 (20.4)	284 (79.6)	1	78 (21.9)	279 (78.1)	1	142 (39.8)	215 (60.2)	1

*Adjusted for maternal age (years), occupation (currently not working; currently working), education level (secondary school or lower; high school graduate; college/university or above), parity (0; 1; \geq 2), prepregnancy body mass index (kg/m²), gestational diabetes (yes; no), gestational age (preterm; not preterm), gestational weight gain (kg), caesarean section (yes; no), infant gender (boy; girl), birth weight (g), admission to neonatal intensive care unit (yes; no) and any breastfeeding duration (weeks). The models only included those with complete follow-up data for 12 months (n=1709). AOR, adjusted OR; CI, confidence Interval.

ahl R, Frost C, Kirkwood BR, *et al*. Infant feeding patt

information from participants who completed the 12-month postpartum interview, instead of adjustment of follow-up time for the entire cohort. Information on non-inpatient admission was not recorded, even though it might be a confounding factor for a subsequent inpatient admission. Finally, details of formula milk feeding such as intensity and duration before hospital discharge were not collected to avoid subject burden, which posed as another limitation of our study.

In conclusion, prelacteal feeding and early formula feeding are associated with elevated risks of hospitalisation, diarrhoea and lower respiratory tract infection. Given that relationships have been identified between paediatricians and formula milk companies,²⁹ it is important to promote exclusive breast feeding and to educate women during their pregnancy about the adverse consequences of giving prelateal foods. Extra support should be available to mothers who have difficulties to initiate breast feeding, and to overcome their reliance on infant formula as a substitute for breastmilk.

Acknowledgements The authors would like to thank all participants of this study, the hospitals and data enumerators for their support in data collection.

Contributors PN: recruited patients, analysed and interpreted data, drafted the manuscript. CWB and AHL: conceptualised and designed the study, supervised the overall study conduct and analysis. AVVH, TKC, LCN: enrolled patients and interpreted data. DaVD and DuVD: provided technical support, supervised the overall study conduct and analysis. All authors critically revised and approved the final manuscript.

Funding This study was partially supported by Curtin University, Perth, Western Australia.

Competing interests None declared.

Patient consent for publication Not required.

Ethics approval This study was approved by the Hai Phong University of Medicine and Pharmacy Human Research Ethics Committee (approval no. 05/PHUMPRB), and the Curtin University Human Research Ethics Committee (approval no. HR32/2015).

Provenance and peer review Not commissioned; externally peer reviewed.

Data availability statement No data are available.

ORCID iD

Phung Nguyen http://orcid.org/0000-0001-8590-7637

REFERENCES

- United Nations Children's Fund. One is too many: ending child deaths from pneumonia and diarrhoea, 2016. Available: https://www.unicef.de/blob/127260/728c 481d8b323fe15e58244179f11087/one-is-too-many-report-data.pdf [Accessed on 1 Aug 2018].
- 2 GBD 2016 Mortality Collaborators. Global, regional, and national under-5 mortality, adult mortality, age-specific mortality, and life expectancy, 1970-2016: a systematic analysis for the global burden of disease study 2016. *Lancet* 2017;390:1084–150.
- 3 Kyu HH, Pinho C, Wagner JA, et al. Global and national burden of diseases and injuries among children and adolescents between 1990 and 2013: findings from the global burden of disease 2013 study. JAMA Pediatr 2016;170:267–87.
- 4 Nhung NTT, Long TK, Linh BN, et al. Estimation of Vietnam national burden of disease 2008. Asia Pac J Public Health 2014;26:527–35.
- 5 Hengstermann S, Mantaring JBV, Sobel HL, et al. Formula feeding is associated with increased hospital admissions due to infections among infants younger than 6 months in Manila, Philippines. J Hum Lact 2010;26:19–25.

6 Bahl R, Frost C, Kirkwood BR, et al. Infant feeding patterns and risks of death and hospitalization in the first half of infancy: multicentre cohort study. Bull World Health Organ 2005;83:418–26.

Original article

- 7 Oddy WH, Kickett-Tucker C, De Maio J, *et al*. The association of infant feeding with parent-reported infections and hospitalisations in the West Australian Aboriginal child health survey. *Aust N Z J Public Health* 2008;32:207–15.
- 8 Fisk CM, Crozier SR, Inskip HM, et al. Breastfeeding and reported morbidity during infancy: findings from the Southampton women's survey. *Matern Child Nutr* 2011;7:61–70.
- 9 Raheem RA, Binns CW, Chih HJ. Protective effects of breastfeeding against acute respiratory tract infections and diarrhoea: findings of a cohort study. J Paediatr Child Health 2017;53:271–6.
- 10 Payne S, Quigley MA. Breastfeeding and infant hospitalisation: analysis of the UK 2010 infant feeding survey. *Matern Child Nutr* 2017;13. doi:10.1111/mcn.12263. [Epub ahead of print: 24 Mar 2016].
- 11 Yamakawa M, Yorifuji T, Kato T, et al. Long-Term effects of breastfeeding on children's hospitalization for respiratory tract infections and diarrhea in early childhood in Japan. Matern Child Health J 2015;19:1956–65.
- 12 Hajeebhoy N, Nguyen PH, Mannava P, et al. Suboptimal breastfeeding practices are associated with infant illness in Vietnam. Int Breastfeed J 2014;9:12.
- 13 Hanieh S, Ha TT, Simpson JA, et al. Exclusive breast feeding in early infancy reduces the risk of inpatient admission for diarrhea and suspected pneumonia in rural Vietnam: a prospective cohort study. BMC Public Health 2015;15:1166.
- 14 Nguyen PH, Keithly SC, Nguyen NT, et al. Prelacteal feeding practices in Vietnam: challenges and associated factors. BMC Public Health 2013;13:932.
- 15 United Nations Population Fund. *Viet Nam midwifery report*, 2017.
- 16 Nguyen CL, Nguyen PTH, Chu TK, et al. Cohort profile: maternal lifestyle and diet in relation to pregnancy, postpartum and infant health outcomes in Vietnam: a multicentre prospective cohort study. BMJ Open 2017;7:e016794.
- 17 World Health Organization. Indicators for assessing infant and young child feeding practices: part 1-Definition: conclusions of a consensus meeting held 6–8 November 2007 in Washington D.C, 2008. Available: http://apps.who.int/iris/bitstream/10665/ 43895/1/9789241596664_eng.pdf [Accessed on 5 Apr 2018].
- Neville MC, Morton J. Physiology and endocrine changes underlying human lactogenesis II. J Nutr 2001;131:30055–8.
- 19 World Heatlh Organization. Diarrhoea. Available: http://www.who.int/topics/ diarrhoea/en/ [Accessed on 5 August 2015].
- 20 Roth DE, Caulfield LE, Ezzati M, et al. Acute lower respiratory infections in childhood: opportunities for reducing the global burden through nutritional interventions. Bull World Health Organ 2008;86:356–64.
- 21 Duijts L, Jaddoe VWV, Hofman A, et al. Prolonged and exclusive breastfeeding reduces the risk of infectious diseases in infancy. *Pediatrics* 2010;126:e18–25.
- 22 Metzger BE, Gabbe SG, Persson B, et al. International association of diabetes and pregnancy study groups recommendations on the diagnosis and classification of hyperglycemia in pregnancy: response to Weinert. *Diabetes Care* 2010;33:e98–82.
- 23 Nguyen TT, Withers M, Hajeebhoy N, et al. Infant formula feeding at birth is common and inversely associated with subsequent breastfeeding behavior in Vietnam. J Nutr 2016;146:2102–8.
- 24 Bich TH, Hoa DTP, Ha NT, et al. Father's involvement and its effect on early breastfeeding practices in Viet Nam. Matern Child Nutr 2016;12:768–77.
- 25 Nguyen NTT, Dien TM, Schindler C, *et al*. Childhood hospitalisation and related deaths in Hanoi, Vietnam: a tertiary hospital database analysis from 2007 to 2014. *BMJ Open* 2017;7:e015260.
- 26 Souza EL, Silva LR, Sá ACS, *et al.* [Impact of hospitalization on breastfeeding practices in a pediatric hospital in Salvador, Bahia State, Brazil]. *Cad Saude Publica* 2008;24:1062–70.
- 27 Gribble KD. Mechanisms behind breastmilk's protection against, and artificial baby milk's facilitation of, diarrhoeal illness. *Breastfeed Rev* 2011;19:19–26.
- 28 Gribble KD, Hausman BL. Milk sharing and formula feeding: infant feeding risks in comparative perspective? *Australas Med J* 2012;5:275–83.
- 29 Wright CM, Waterston AJR. Relationships between paediatricians and infant formula milk companies. Arch Dis Child 2006;91:383–5.

Chapter 5: Conclusion

This chapter provides a summary of the main findings from the study, together with the discussion of the strengths and limitations. Implications for future breastfeeding research are also presented in this chapter.

5.1. Key findings of the study

The present cohort study found that most Vietnamese mothers (91.4%) initiated breastfeeding in hospital then continued 'any' breastfeeding until six months (87%) and twelve months (72.9%) postpartum. However, only about one fifth of newborns were breastfed 'exclusively' or 'predominantly' from birth; and most infants were no longer 'exclusively' or 'predominantly' breastfed at six months postpartum (2.0% and 2.5% respectively). About one third of newborns received breastmilk within one hour after birth, while more than half were fed with prelacteal food (infant formula, water, honey, etc.) as their first feed. Formula milk was given to four out of five newborns before hospital discharge.

The GDM prevalence (21.8%) was high in Vietnamese pregnant women. Approximately four out of ten participants delivered by caesarean section. Only one in five pregnant women met the exercise recommendation for pregnancy (7.5 METhours or more per week in sport/exercise activities of moderate-intensity). Low birth weight (<2500gram) and preterm birth (<37 weeks) were not common as the rates were 3.7% and 4.2%, respectively. Our systematic review of 'GDM and breastfeeding outcomes' indicated that the likelihood of 'exclusive' breastfeeding was lower and the duration shorter among mothers who experienced GDM during pregnancy, when compared to others without GDM. The association between GDM and 'any' breastfeeding rates and duration were not different between the two groups of mothers as there were related issues in terms of key variables' definitions and measurements.

This cohort study found that the rate of 'any breastfeeding' at twelve months was lower, and the breastfeeding duration was shorter among GDM women. Their rates of 'exclusive' and 'predominant' breastfeeding also appeared lower from hospital discharge to six months, but were not significantly different compared to that of non-GDM women, due to the small numbers of Vietnamese women practicing 'exclusive' and 'predominant' breastfeeding. In our study, caesarean section was a significant risk factor for giving prelacteal feeds (aOR 13.91; 95% CI 10.52-18.39) and delaying early breastfeeding initiation (aOR 0.04; 95% CI 0.02-0.05). Having a caesarean section also reduced 'any, predominant and exclusive' breastfeeding rates from birth to six months postpartum. By twelve months, the 'any' breastfeeding rate was still lower in the caesarean delivery group than the vaginal delivery group, though not statistically different.

Physical activity during pregnancy was found to be positively associated with breastfeeding duration. At twelve months postpartum, the rate of 'any' breastfeeding was higher in active pregnant women than others who were not active. Breastfeeding outcomes were not affected by vigorous intensity of physical activity or occupational activities during pregnancy.

During the twelve-month follow up period, one out of four infants were admitted to hospital with at least one episode of illness. Almost half of infants contracted lower respiratory tract infection, while one-quarter of infants experienced diarrhoea by twelve months. We found that the rates of these adverse health outcomes were higher among the prelacteal-fed and early formula-fed infants, when compared to infants who were exclusively breastfed before hospital discharge. In specific, both the prelacteal feeds and in-hospital formula use increased the risk of infants' hospitalisation by almost 1.5 folds during the first year of life.

5.2. Strengths and limitations of the study

A major strength of the study was its multi-centre prospective cohort design with a relatively large sample size of over 2000 participants from six hospitals in Northern and Southern Vietnam. The long follow-up period from 24 to 28 weeks of pregnancy to one year postpartum with six face-to-face interviews was another strength of the study. Previously, few prospective cohort studies had been conducted in Vietnam, either with smaller sample size, shorter following up duration, or the sample was collected only in one region of Vietnam. This study also had high response (90%) at baseline and high retention rates during the follow up period (85%).

Our study represented the first cohort study in Vietnam focusing on the association between breastfeeding outcomes and maternal factors, especially factors related to lifestyles during pregnancy such as GDM and physical activity. The participants were also interviewed for a variety of characteristics including social demographic factors, pregnancy outcomes and postpartum maternal and child health to adjust for plausible confounding variables. Investigation of the effects of infant feeding practice (prelacteal feeds and early formula feeds) on infant health was another strength to add into this study. Importantly, breastfeeding data and infant health were recorded prospectively at frequent time points to avoid bias. Standard definitions were adopted to define both exposures and outcome variables.

Although the study has a number of strengths, there are several weaknesses, which need to be considered when interpreting the results. Firstly, participants were recruited from hospitals only, which might introduce some degree of selection bias. There are other mountainous or remote areas with different backgrounds in Vietnam. Therefore, caution should be taken before generalizing our findings to the entire population, due to variations in GDM prevalence, rate of caesarean section, levels of physical activity during pregnancy, rates of hospitalisation and infant diseases. However, for the study objectives focusing on the relationships between maternal risk factors and infant feeding outcomes, such selection bias should be deemed negligible.

Secondly, the self-reporting of physical activities might lead to recall error, but for large sample epidemiological studies such as the present study, self-report questionnaire is still the best approach to assess the habitual physical activity levels during pregnancy. Moreover, the pregnancy physical activity questionnaire is widely used in the literature and had been validated for Vietnamese women. The instrument was also administered by experienced data enumerators to reduce potential estimation errors.

Data collections were conducted postpartum before hospital discharge at one, three, six and twelve months. Nevertheless, it was not feasible to interview mothers between six and twelve months due to budget constraint, limited resources and the mothers returning to work after six-month maternity leave. Infant health outcomes were reported as "at least one episode since the last interview" (rather than the actual number of episodes), and breastfeeding cessation was the main outcome monitored during this six month period, in order to minimize recall bias.

Lastly, although the follow up period was long when compared to previous studies in the literature, 72% of women still breastfed their baby at twelve months postpartum. The outcome breastfeeding cessation was thus censored for most women. Moreover, due to the low 'exclusive/predominant' breastfeeding rates, the study might lack sufficient power to ascertain the association between maternal factors and the breastfeeding outcomes. However, within the scope of the doctoral study, a longer timeframe in conjunction with a large sample survey was not feasible.

5.3. Implications for future research and health practice

As Vietnam has 54 ethnic groups with more than 90 different dialects, breastfeeding practices might differ from one place to another. To determine the relationship between maternal factors and infant feeding practices, future studies should be conducted in different parts of Vietnam. Comparisons between rural and urban areas should also be made to clarify the role of maternal factors on breastfeeding practices among different ethnic groups. A longer follow up period and more frequent interviews are required to accurately measure the breastfeeding cessation. To ensure sufficient statistical power for analysing 'exclusive/predominant' breastfeeding data, prospective cohort studies with a larger sample size are recommended.

Interventions on mothers who underwent caesarean section, who were physically inactive or experienced GDM during pregnancy should also be considered in future research. Evaluations of 'exclusive/predominant' breastfeeding education programs should be conducted at regular intervals to increase their prevalence. Finally, more research on GDM and physical activity during pregnancy are recommended as limited information has been available in developing countries. Such studies should adopt standard definitions and measurements for both exposure and outcome variables.

It should be noted that breastfeeding is still an important part of Vietnamese culture and its role in improving maternal and child health has been a focus of the health care system. Therefore, the breastfeeding initiation rate has been high and 'any' breastfeeding duration has been relatively long in Vietnam. However, the increase in early use of infant formula and prelacteal feed remain the causes of low 'exclusive' and 'predominant' breastfeeding rates at discharge. Following the WHO's strict definitions of 'exclusive' and 'predominant' breastfeeding, these rates at later stages could not be improved, even though many Vietnamese families prefer to breastfeed their baby 'exclusively' or 'predominantly' after hospital discharge. More importantly, the study findings suggested the negative impacts of prelacteal feed and early formula use on longer term infant health and hospitalisation. Since formula milk advertisements are still widespread in the community, health professionals and expecting mothers should be educated concerning the adverse effects of these products. The traditional belief of giving prelacteal foods for newborn as the ritual food should be explained and its practice should be discouraged. Such information should also be a part of the breastfeeding education program. Infant formula should only be administered to newborns if clinically justified.

In addition, mothers usually experience difficulties initiating breastfeeding soon after delivery. Expecting mothers, especially first time mothers, should be encouraged and supported by midwives to establish a breastfeeding bond to the newborn. Low-milk-supply is the common reason for introducing infant formula. Therefore, further supports are important immediately after delivery, in terms of early skin-to-skin contact, breastfeeding initiation, no prelacteal feeds and formula milk, and rooming-in for mother and child. Such interventions might increase the likelihood of 'exclusively' or 'predominantly' breastfeeding since birth. Consequently, the rates of 'exclusively' or 'predominantly' breastfeeding after hospital discharge could be prolonged.

Lastly, given the notably high rates of GDM and caesarean section in Vietnam, policy makers and health professionals should be aware of GDM and caesarean section's implications. Lifestyle change during pregnancy, especially increasing physical activity levels, could be one primary intervention to prevent GDM, which might also improve the breastfeeding outcomes. The present study revealed the association between sedentary lifestyle during pregnancy and shorter breastfeeding duration, whereas vigorous intensity or occupational activities have little impacts on the lactating outcomes. This is an important finding for Vietnam where the Asian culture of staying inactive during the gestational period still presides. Physical activity recommendations should be a part of the health education for pregnant women, especially those at high risk of developing adverse metabolic conditions such as GDM.

References

- Abt, Arthur F., and Fielding H. Garrison. 1965. *Abt-Garrison history of pediatrics* (Saunders: Philadelphia,).
- Ahmed, F. U., M. E. Rahman, and M. S. Alam. 1996. 'Prelacteal feeding: influencing factors and relation to establishment of lactation', *Bangladesh Med Res Counc Bull*, 22: 60-4.
- Ainsworth, B. E., W. L. Haskell, S. D. Herrmann, N. Meckes, D. R. Bassett, Jr., C. Tudor-Locke, J. L. Greer, J. Vezina, M. C. Whitt-Glover, and A. S. Leon. 2011. '2011 Compendium of Physical Activities: a second update of codes and MET values', *Med Sci Sports Exerc*, 43: 1575-81.
- Ainsworth, B. E., W. L. Haskell, M. C. Whitt, M. L. Irwin, A. M. Swartz, S. J. Strath, W. L. O'Brien, D. R. Bassett, Jr., K. H. Schmitz, P. O. Emplaincourt, D. R. Jacobs, Jr., and A. S. Leon. 2000. 'Compendium of physical activities: an update of activity codes and MET intensities', *Med Sci Sports Exerc*, 32: S498-504.
- Ainsworth, B. E., B. Sternfeld, M. T. Richardson, and K. Jackson. 2000. 'Evaluation of the kaiser physical activity survey in women', *Med Sci Sports Exerc*, 32: 1327-38.
- Ajmera, V. H., N. A. Terrault, L. B. VanWagner, M. Sarkar, C. E. Lewis, J. J. Carr, and E. P. Gunderson. 2019. 'Longer lactation duration is associated with decreased prevalence of non-alcoholic fatty liver disease in women', *J Hepatol*, 70: 126-32.
- Ali, A. T. 2018. 'Towards Prevention of Ovarian Cancer', *Curr Cancer Drug Targets*, 18: 522-37.
- Almroth, S., M. Arts, N. D. Quang, P. T. Hoa, and C. Williams. 2008. 'Exclusive breastfeeding in Vietnam: an attainable goal', *Acta Paediatr*, 97: 1066-9.
- American College of Obstetricians and Gynecologists. 2011. "Committee opinion no. 504: Screening and diagnosis of gestational diabetes mellitus." In *Obstet Gynecol*, 751-3.
- ----. 2015. 'Committee Opinion No. 650: Physical Activity and Exercise During Pregnancy and the Postpartum Period', *Obstet Gynecol*, 126: e135-42.
- ———. 2018. 'Cesarean Birth <u>https://www.acog.org/Patients/FAQs/Cesarean-</u> <u>Birth?lsMobileSet=false</u> Accessed on 7 Sep 2019'.
- American College of Obstetricians Gynecologists, Society for Maternal-Fetal Medicine, A. B. Caughey, A. G. Cahill, J. M. Guise, and D. J. Rouse. 2014. 'Safe prevention of the primary cesarean delivery', Am J Obstet Gynecol, 210: 179-93.
- American Diabetes Association. 2004. 'Gestational diabetes mellitus', *Diabetes Care*, 27 Suppl 1: S88-90.
- ———. 2010. 'Diagnosis and classification of diabetes mellitus', *Diabetes Care*, 33 Suppl 1: S62-9.
- Amezcua-Prieto, C., R. Olmedo-Requena, E. Jimenez-Mejias, J. Mozas-Moreno, P. Lardelli-Claret, and J. J. Jimenez-Moleon. 2013. 'Factors associated with changes in leisure time physical activity during early pregnancy', *Int J Gynaecol Obstet*, 121: 127-31.
- Anjana, R. M., V. Sudha, N. Lakshmipriya, C. Anitha, R. Unnikrishnan, B. Bhavadharini, M. M. Mahalakshmi, K. Maheswari, A. Kayal, U. Ram, H. Ranjani, L. Ninov, M. Deepa, R. Pradeepa, S. D. Pastakia, B. Malanda, A. Belton, and V. Mohan. 2016. 'Physical activity patterns and gestational diabetes outcomes The wings project', *Diabetes Res Clin Pract*, 116: 253-62.
- Anttila-Hughes, Jesse K., Lia Fernald, Paul Gertler, Patrick Krause, and Bruce Wydick. 2018. "Mortality from Nestlé's Marketing of Infant Formula in Low and Middle-Income Countries." In. Cambridge, Mass., USA.
- Aparicio, V. A., O. Ocon, J. Diaz-Castro, P. Acosta-Manzano, I. Coll-Risco, M. Borges-Cosic, L. Romero-Gallardo, J. Moreno-Fernandez, and J. J. Ochoa-Herrera. 2018. 'Influence of

a Concurrent Exercise Training Program During Pregnancy on Colostrum and Mature Human Milk Inflammatory Markers: Findings From the GESTAFIT Project', *J Hum Lact*, 34: 789-98.

- Aref-Adib, M., E. Vlachodimitropoulou, R. Khasriya, B. W. Lamb, and D. Selo-Ojeme. 2018. 'UK O&G trainees' attitudes to caesarean delivery for maternal request', *J Obstet Gynaecol*, 38: 367-71.
- Aris, I. M., S. E. Soh, M. T. Tint, S. M. Saw, V. S. Rajadurai, K. M. Godfrey, P. D. Gluckman, F. Yap, Y. S. Chong, and Y. S. Lee. 2015. 'Associations of infant milk feed type on early postnatal growth of offspring exposed and unexposed to gestational diabetes in utero', *Eur J Nutr*.
- Aune, D. L. 2003. 'Exercising during pregnancy', J Obstet Gynecol Neonatal Nurs, 32: 435.
- Aune, D., T. Norat, P. Romundstad, and L. J. Vatten. 2014. 'Breastfeeding and the maternal risk of type 2 diabetes: a systematic review and dose-response meta-analysis of cohort studies', Nutr Metab Cardiovasc Dis, 24: 107-15.
- Bahl, R., C. Frost, B. R. Kirkwood, K. Edmond, J. Martines, N. Bhandari, and P. Arthur. 2005.
 'Infant feeding patterns and risks of death and hospitalization in the first half of infancy: multicentre cohort study', *Bull World Health Organ*, 83: 418-26.
- Baker, P., J. Smith, L. Salmon, S. Friel, G. Kent, A. Iellamo, J. P. Dadhich, and M. J. Renfrew. 2016. 'Global trends and patterns of commercial milk-based formula sales: is an unprecedented infant and young child feeding transition underway?', *Public Health Nutr*, 19: 2540-50.
- Bao, Y. H., C. Wu, R. P. Zhao, F. M. Zhou, L. Q. Yang, Y. Wang, D. Liu, X. Lan, Y. Q. Zhang, and G. Zeng. 2018. 'Moderate-to-vigorous physical activities and gestational weight gains during the second and last trimesters of pregnancy', *Journal of Sichuan University* (*Medical Science Edition*), 49: 938-43.
- Bartick, M. C., E. B. Schwarz, B. D. Green, B. J. Jegier, A. G. Reinhold, T. T. Colaizy, D. L. Bogen,
 A. J. Schaefer, and A. M. Stuebe. 2017. 'Suboptimal breastfeeding in the United States: Maternal and pediatric health outcomes and costs', *Matern Child Nutr*, 13.
- Bartick, M., and A. Reinhold. 2010. 'The burden of suboptimal breastfeeding in the United States: a pediatric cost analysis', *Pediatrics*, 125: e1048-56.
- Beake, Sarah, Debra Bick, Cath Narracott, and Yan-Shing Chang. 2017. 'Interventions for women who have a caesarean birth to increase uptake and duration of breastfeeding: A systematic review', *Matern Child Nutr*, 13.
- Berde, A. S., and H. Ozcebe. 2017. 'Risk factors for prelacteal feeding in sub-Saharan Africa: a multilevel analysis of population data from twenty-two countries', *Public Health Nutr*, 20: 1953-62.
- Berntsen, S., K. R. Richardsen, K. Morkrid, L. Sletner, K. I. Birkeland, and A. K. Jenum. 2014. 'Objectively recorded physical activity in early pregnancy: a multiethnic populationbased study', *Scand J Med Sci Sports*, 24: 594-601.
- Betran, A. P., J. Ye, A. B. Moller, J. Zhang, A. M. Gulmezoglu, and M. R. Torloni. 2016. 'The Increasing Trend in Caesarean Section Rates: Global, Regional and National Estimates: 1990-2014', PLoS One, 11: e0148343.
- Bich, T. H., T. K. Long, and D. P. Hoa. 2019. 'Community-based father education intervention on breastfeeding practice-Results of a quasi-experimental study', *Matern Child Nutr*, 15 Suppl 1: e12705.
- Binns, C., M. Lee, and W. Y. Low. 2016. 'The Long-Term Public Health Benefits of Breastfeeding', *Asia Pac J Public Health*, 28: 7-14.
- Binns, C. W., A.H. Lee, and M. K. Lee. 2014. "Ovarian Cancer and Breastfeeding: The Public Health Costs of Low Rates of Breastfeeding in Korea. ." In *Asia Pacific Public Health Conference* Seoul Korea.
- Binns, C. W., and M. K. Lee. 2014. 'Exclusive breastfeeding for six months: the WHO six months recommendation in the Asia Pacific Region', *Asia Pac J Clin Nutr*, 23: 344-50.

- Binns, C.W., A.H. Lee, K. Sauer, and K. Hewitt. 2012. 'Reported breastfeeding rates in the Asia Pacific region', *Current Pediatric Reviews*, 8: 339-45.
- Black, R. E., C. G. Victora, S. P. Walker, Z. A. Bhutta, P. Christian, M. de Onis, M. Ezzati, S. Grantham-McGregor, J. Katz, R. Martorell, R. Uauy, Maternal, and Group Child Nutrition Study. 2013. 'Maternal and child undernutrition and overweight in low-income and middle-income countries', *Lancet*, 382: 427-51.
- Boatin, A. A., A. Schlotheuber, A. P. Betran, A. B. Moller, A. J. D. Barros, T. Boerma, M. R. Torloni, C. G. Victora, and A. R. Hosseinpoor. 2018. 'Within country inequalities in caesarean section rates: observational study of 72 low and middle income countries', *BMJ*, 360: k55.
- Boccolini, C. S., R. Perez-Escamilla, E. R. Giugliani, and M. Boccolini Pde. 2015. 'Inequities in milk-based prelacteal feedings in Latin America and the Caribbean: the role of cesarean section delivery', *J Hum Lact*, 31: 89-98.
- Boerma, T., C. Ronsmans, D. Y. Melesse, A. J. D. Barros, F. C. Barros, L. Juan, A. B. Moller, L. Say, A. R. Hosseinpoor, M. Yi, D. de Lyra Rabello Neto, and M. Temmerman. 2018.
 'Global epidemiology of use of and disparities in caesarean sections', *Lancet*, 392: 1341-48.
- Bonifacino, E., E. B. Schwartz, H. Jun, C. B. Wessel, and J. A. Corbelli. 2018. 'Effect of Lactation on Maternal Hypertension: A Systematic Review', *Breastfeed Med*, 13: 578-88.
- Borkhoff, C. M., D. W. H. Dai, J. A. Jairam, P. D. Wong, K. A. Cox, J. L. Maguire, C. S. Birken, C. Macarthur, P. C. Parkin, and T. ARGet Kids! Collaboration. 2018. 'Breastfeeding to 12 mo and beyond: nutrition outcomes at 3 to 5 y of age', *Am J Clin Nutr*, 108: 354-62.
- Bui, Q. T., H. Y. Lee, A. T. Le, D. Van Dung, and L. T. Vu. 2016. 'Trends and determinants for early initiation of and exclusive breastfeeding under six months in Vietnam: results from the Multiple Indicator Cluster Surveys, 2000-2011', *Glob Health Action*, 9: 29433.
- Cai, X., T. Wardlaw, and D. W. Brown. 2012. 'Global trends in exclusive breastfeeding', *Int Breastfeed J*, 7: 12.
- Cakmak, H., and S. Kuguoglu. 2007. 'Comparison of the breastfeeding patterns of mothers who delivered their babies per vagina and via cesarean section: an observational study using the LATCH breastfeeding charting system', *Int J Nurs Stud*, 44: 1128-37.
- Chamberlain, C. R., A. N. Wilson, L. H. Amir, K. O'Dea, S. Campbell, D. Leonard, R. Ritte, M. Mulcahy, S. Eades, and R. Wolfe. 2017. 'Low rates of predominant breastfeeding in hospital after gestational diabetes, particularly among Indigenous women in Australia', *Aust N Z J Public Health*.
- Chasan-Taber, L., J. B. Erickson, P. C. Nasca, S. Chasan-Taber, and P. S. Freedson. 2002. 'Validity and reproducibility of a physical activity questionnaire in women', *Med Sci Sports Exerc*, 34: 987-92.
- Chasan-Taber, L., and K. R. Evenson. 2019. 'Next Steps for Measures of Physical Activity During Pregnancy', *Matern Child Health J*.
- Chasan-Taber, L., M. D. Schmidt, P. Pekow, B. Sternfeld, J. Manson, and G. Markenson. 2007. 'Correlates of physical activity in pregnancy among Latina women', *Matern Child Health J*, 11: 353-63.
- Chasan-Taber, L., M. D. Schmidt, D. E. Roberts, D. Hosmer, G. Markenson, and P. S. Freedson. 2004. 'Development and validation of a Pregnancy Physical Activity Questionnaire', *Med Sci Sports Exerc*, 36: 1750-60.
- Chen, C., Y. Yan, X. Gao, S. Xiang, Q. He, G. Zeng, S. Liu, T. Sha, and L. Li. 2018. 'Influences of Cesarean Delivery on Breastfeeding Practices and Duration: A Prospective Cohort Study', *J Hum Lact*, 34: 526-34.
- Chong, C. Y. L., F. H. Bloomfield, and J. M. O'Sullivan. 2018. 'Factors Affecting Gastrointestinal Microbiome Development in Neonates', *Nutrients*, 10.

- Chowdhury, R., B. Sinha, M. J. Sankar, S. Taneja, N. Bhandari, N. Rollins, R. Bahl, and J. Martines. 2015. 'Breastfeeding and maternal health outcomes: a systematic review and meta-analysis', *Acta Paediatr*, 104: 96-113.
- Cirak, Y., G. D. Yilmaz, Y. P. Demir, M. Dalkilinc, and S. Yaman. 2015. 'Pregnancy physical activity questionnaire (PPAQ): reliability and validity of Turkish version', *J Phys Ther Sci*, 27: 3703-9.
- Clapp, J. F., 3rd. 2000. 'Exercise during pregnancy. A clinical update', *Clin Sports Med*, 19: 273-86.
- ———. 2008. 'Long-term outcome after exercising throughout pregnancy: fitness and cardiovascular risk', *Am J Obstet Gynecol*, 199: 489 e1-6.
- Clapp, J. F., 3rd, H. Kim, B. Burciu, and B. Lopez. 2000. 'Beginning regular exercise in early pregnancy: effect on fetoplacental growth', *Am J Obstet Gynecol*, 183: 1484-8.
- Cohen, S. S., D. D. Alexander, N. F. Krebs, B. E. Young, M. D. Cabana, P. Erdmann, N. P. Hays,
 C. P. Bezold, E. Levin-Sparenberg, M. Turini, and J. M. Saavedra. 2018. 'Factors Associated with Breastfeeding Initiation and Continuation: A Meta-Analysis', J Pediatr, 203: 190-96 e21.
- Collaboration for breast cancer. 2002. 'Breast cancer and breastfeeding: collaborative reanalysis of individual data from 47 epidemiological studies in 30 countries, including 50302 women with breast cancer and 96973 women without the disease', *Lancet*, 360: 187-95.
- Committee on Obstetric, Practice. 2002. 'ACOG committee opinion. Exercise during pregnancy and the postpartum period. Number 267, January 2002. American College of Obstetricians and Gynecologists', *Int J Gynaecol Obstet*, 77: 79-81.
- Connolly, C. P., D. P. Coe, J. M. Kendrick, D. R. Bassett, Jr., and D. L. Thompson. 2011. 'Accuracy of physical activity monitors in pregnant women', *Med Sci Sports Exerc*, 43: 1100-5.
- Cordero, L., S. Ramesh, K. Hillier, P. J. Giannone, and C. A. Nankervis. 2013. 'Early feeding and neonatal hypoglycemia in infants of diabetic mothers', *SAGE Open Med*, 1: 2050312113516613.
- Corrado, F., L. Giunta, R. Granese, S. Corrado, M. Micali, A. Santamaria, R. D'Anna, and A. Di Benedetto. 2017. 'Metabolic effects of breastfeeding in women with previous gestational diabetes diagnosed according to the IADPSG criteria', J Matern Fetal Neonatal Med: 1-4.
- da Silva, S. G., K. R. Evenson, U. Ekelund, I. C. M. da Silva, M. R. Domingues, B. G. C. da Silva, M. A. Mendes, G. I. N. Cruz, and P. C. Hallal. 2019. 'How many days are needed to estimate wrist-worn accelerometry-assessed physical activity during the second trimester in pregnancy?', *PLoS One*, 14: e0211442.
- Daley, A. J., A. Thomas, H. Cooper, H. Fitzpatrick, C. McDonald, H. Moore, R. Rooney, and J. J. Deeks. 2012. 'Maternal exercise and growth in breastfed infants: a meta-analysis of randomized controlled trials', *Pediatrics*, 130: 108-14.
- Das, A., G. Sai Mala, R. S. Singh, A. Majumdar, R. Chatterjee, I. Chaudhuri, and T. Mahapatra.
 2019. 'Prelacteal feeding practice and maintenance of exclusive breast feeding in Bihar, India identifying key demographic sections for childhood nutrition interventions: a cross-sectional study', *Gates Open Res*, 3: 1.
- Davies, G. A. L., L. A. Wolfe, M. F. Mottola, and C. MacKinnon. 2018. 'No. 129-Exercise in Pregnancy and the Postpartum Period', *J Obstet Gynaecol Can*, 40: e58-e65.
- Davies, G. A., L. A. Wolfe, M. F. Mottola, C. MacKinnon, M. Y. Arsenault, E. Bartellas, Y. Cargill, T. Gleason, S. Iglesias, M. Klein, M. J. Martel, A. Roggensack, K. Wilson, P. Gardiner, T. Graham, R. Haennel, R. Hughson, D. MacDougall, J. McDermott, R. Ross, P. Tiidus, F. Trudeau, and Canadian Society for Exercise Physiology Board of Directors Sogc Clinical Practice Obstetrics Committee. 2003. 'Exercise in pregnancy and the postpartum period', J Obstet Gynaecol Can, 25: 516-29.

- Davies, G., and R. Artal. 2019. 'It's time to treat exercise in pregnancy as therapy', *Br J Sports Med*, 53: 81.
- De Bortoli, J., and L. H. Amir. 2016. 'Is onset of lactation delayed in women with diabetes in pregnancy? A systematic review', *Diabet Med*, 33: 17-24.
- Department of Health. 2017. 'Caesarean. <u>https://www.pregnancybirthbaby.org.au/caesarean</u>. Accessed on May 2018.'.
- Dewey, K. G., C. A. Lovelady, L. A. Nommsen-Rivers, M. A. McCrory, and B. Lonnerdal. 1994.
 'A randomized study of the effects of aerobic exercise by lactating women on breastmilk volume and composition', *N Engl J Med*, 330: 449-53.
- Di Biase, N., S. Balducci, C. Lencioni, A. Bertolotto, A. Tumminia, A. R. Dodesini, B. Pintaudi, T. Marcone, E. Vitacolonna, and A. Napoli. 2019. 'Review of general suggestions on physical activity to prevent and treat gestational and pre-existing diabetes during pregnancy and in postpartum', *Nutr Metab Cardiovasc Dis*, 29: 115-26.
- Dibley, M. J., U. Senarath, and K. E. Agho. 2010. 'Infant and young child feeding indicators across nine East and Southeast Asian countries: an analysis of National Survey Data 2000-2005', *Public Health Nutr*, 13: 1296-303.
- Downs, D. S., L. Chasan-Taber, K. R. Evenson, J. Leiferman, and S. Yeo. 2012. 'Physical activity and pregnancy: past and present evidence and future recommendations', *Res Q Exerc Sport*, 83: 485-502.
- Duan, X., J. Wang, and X. Jiang. 2017. 'A meta-analysis of breastfeeding and osteoporotic fracture risk in the females', *Osteoporos Int*, 28: 495-503.
- Duong, D. V. 2012. 'Breastfeeding, Sexuality and Contraception During the Postpartum Period', *Current Pediatric Reviews*, 8: 332 38.
- Duong, D. V., C. W. Binns, and A. H. Lee. 2004. 'Breast-feeding initiation and exclusive breast-feeding in rural Vietnam', *Public Health Nutr*, 7: 795-9.
- ———. 2005. 'Introduction of complementary food to infants within the first six months postpartum in rural Vietnam', *Acta Paediatr*, 94: 1714-20.
- Duong, D. V., A. H. Lee, and C. W. Binns. 2005. 'Determinants of breast-feeding within the first 6 months post-partum in rural Vietnam', *J Paediatr Child Health*, 41: 338-43.
- Egata, G., Y. Berhane, and A. Worku. 2013. 'Predictors of non-exclusive breastfeeding at 6 months among rural mothers in east Ethiopia: a community-based analytical cross-sectional study', *Int Breastfeed J*, 8: 8.
- El-Gilany, A. H., and D. M. Abdel-Hady. 2014. 'Newborn first feed and prelacteal feeds in Mansoura, Egypt', *Biomed Res Int*, 2014: 258470.
- Ellwood, D., and J. Oats. 2016. 'Every caesarean section must count', Aust N Z J Obstet Gynaecol, 56: 450-52.
- Eskenazi, B., and K. Pearson. 1988. 'Validation of a self-administered questionnaire for assessing occupational and environmental exposures of pregnant women', *Am J Epidemiol*, 128: 1117-29.
- Evans, K. C., R. G. Evans, R. Royal, A. J. Esterman, and S. L. James. 2003. 'Effect of caesarean section on breast milk transfer to the normal term newborn over the first week of life', *Arch Dis Child Fetal Neonatal Ed*, 88: F380-2.
- Evenson, K. R., R. Barakat, W. J. Brown, P. Dargent-Molina, M. Haruna, E. M. Mikkelsen, M. F. Mottola, K. M. Owe, E. K. Rousham, and S. Yeo. 2014. 'Guidelines for Physical Activity during Pregnancy: Comparisons From Around the World', *Am J Lifestyle Med*, 8: 102-21.
- Evenson, K. R., and F. Wen. 2010. 'Measuring physical activity among pregnant women using a structured one-week recall questionnaire: evidence for validity and reliability', *Int J Behav Nutr Phys Act*, 7: 21.
- Ezmerli, N. M. 2000. 'Exercise in pregnancy', Prim Care Update Ob Gyns, 7: 260-65.

- Faintuch, J., and S. Faintuch. 2018. 'Prolonged Baby-Nursing-Related Sphygmomanometric Protection: Breast, Brain, Blood Biomolecules, or Bacteria?', American Journal of Hypertension, 31: 534-36.
- Feng, L. J., Q. L. Xu, Z. F. Hu, and H. Y. Pan. 2018. 'Lactation and progression to type 2 diabetes in patients with gestational diabetes mellitus: A systematic review and meta-analysis of cohort studies', *Journal of Diabetes Investigation*, 9: 1360-69.
- Fenwick, J., L. Staff, J. Gamble, D. K. Creedy, and S. Bayes. 2010. 'Why do women request caesarean section in a normal, healthy first pregnancy?', *Midwifery*, 26: 394-400.
- Ferraro, Z. M., L. Gaudet, and K. B. Adamo. 2012. 'The potential impact of physical activity during pregnancy on maternal and neonatal outcomes', *Obstet Gynecol Surv*, 67: 99-110.
- Finkelstein, S. A., E. Keely, D. S. Feig, X. Tu, A. S. Yasseen, 3rd, and M. Walker. 2013. 'Breastfeeding in women with diabetes: lower rates despite greater rewards. A population-based study', *Diabet Med*, 30: 1094-101.
- Fisk, C. M., S. R. Crozier, H. M. Inskip, K. M. Godfrey, C. Cooper, G. C. Roberts, S. M. Robinson, and Group Southampton Women's Survey Study. 2011. 'Breastfeeding and reported morbidity during infancy: findings from the Southampton Women's Survey', *Matern Child Nutr*, 7: 61-70.
- Flores, T. R., G. I. Mielke, A. Wendt, B. P. Nunes, and A. D. Bertoldi. 2018. 'Prepregnancy weight excess and cessation of exclusive breastfeeding: a systematic review and meta-analysis', *Eur J Clin Nutr*, 72: 480-88.
- Fok, D., I. M. Aris, J. H. Ho, Y. H. Chan, M. Rauff, J. K. Lui, M. D. Cregan, P. Hartmann, Y. S. Chong, and C. N. Mattar. 2019. 'Early initiation and regular breast milk expression reduces risk of lactogenesis II delay in at-risk Singaporean mothers in a randomised trial', *Singapore Med J*, 60: 80-88.
- Fomon, Samuel J. 1993. Nutrition of normal infants (Mosby: St. Louis).
- G. B. D. Mortality Collaborators. 2017. 'Global, regional, and national under-5 mortality, adult mortality, age-specific mortality, and life expectancy, 1970-2016: a systematic analysis for the Global Burden of Disease Study 2016', *Lancet*, 390: 1084-150.
- Garmendia, M. L., C. Corvalan, M. Araya, P. Casanello, J. P. Kusanovic, and R. Uauy. 2015. 'Effectiveness of a normative nutrition intervention (diet, physical activity and breastfeeding) on maternal nutrition and offspring growth: the Chilean maternal and infant nutrition cohort study (CHiMINCs)', *BMC Pregnancy Childbirth*, 15: 175.
- Gaston, A., and A. Cramp. 2011. 'Exercise during pregnancy: a review of patterns and determinants', *J Sci Med Sport*, 14: 299-305.
- Gaufin, T., N. H. Tobin, and G. M. Aldrovandi. 2018. 'The importance of the microbiome in pediatrics and pediatric infectious diseases', *Curr Opin Pediatr*, 30: 117-24.
- General Statistics Office. 2009. Socio-economic Statistical Data of 63 Provinces and Cities, Vietnam. (Statistical Publishing House: Hanoi).
- 2015. "Statistical Handbook of Vietnam http://gso.gov.vn/default.aspx?tabid=512&idmid=5&ItemID=16051 Accessed on 30 June 2017." In. Hanoi: Statistical publishing house.
- General Statistics Office, and United Nations Children's Fund. 2015. "Viet Nam Multiple Indicator Cluster Survey 2014, Final Report." In. Ha Noi, Vietnam.
- Giang, H. T. N., S. Ulrich, H. T. Tran, and S. Bechtold-Dalla Pozza. 2018. 'Monitoring and interventions are needed to reduce the very high Caesarean section rates in Vietnam', *Acta Paediatr*.
- Gilbert, J. A., M. J. Blaser, J. G. Caporaso, J. K. Jansson, S. V. Lynch, and R. Knight. 2018. 'Current understanding of the human microbiome', *Nat Med*, 24: 392-400.
- Giles, A. R., B. Phillipps, F. E. Darroch, and R. McGettigan-Dumas. 2016. 'Elite Distance Runners and Breastfeeding', *J Hum Lact*, 32: 627-32.

- Granger, K. 2018. 'Improving Early Initiation of Breastfeeding in Southeast Asia: The Alive & Thrive Experience', *Breastfeed Med*, 13: 535-36.
- Gunderson, E. P. 2007. 'Breastfeeding after gestational diabetes pregnancy', *Diabetes Care*, 30: S161-S68.
- ———. 2014. 'Impact of breastfeeding on maternal metabolism: implications for women with gestational diabetes', *Curr Diab Rep*, 14: 460.
- Guo, M., and S. Ahmad. 2014. 'Formulation guidelines for infant formula.' in, *Human Milk* Biochemistry and Infant Formula Manufacturing Technology.
- Haider, M. R., M. M. Rahman, M. Moinuddin, A. E. Rahman, S. Ahmed, and M. M. Khan. 2018.
 'Ever-increasing Caesarean section and its economic burden in Bangladesh', *PLoS One*, 13.
- Haile, Z. T., R. Oza-Frank, I. R. Azulay Chertok, and N. Passen. 2016. 'Association between History of Gestational Diabetes and Exclusive Breastfeeding at Hospital Discharge', J Hum Lact, 32: NP36-43.
- Hajeebhoy, N., P. H. Nguyen, P. Mannava, T. T. Nguyen, and L. T. Mai. 2014. 'Suboptimal breastfeeding practices are associated with infant illness in Vietnam', *Int Breastfeed J*, 9: 12.
- Hajeebhoy, N., P. H. Nguyen, T. Tran do, and M. de Onis. 2013. 'Introducing infant and young child feeding indicators into national nutrition surveillance systems: lessons from Vietnam', *Matern Child Nutr*, 9 Suppl 2: 131-49.
- Haku, M. 2007. 'Breastfeeding: factors associated with the continuation of breastfeeding, the current situation in Japan, and recommendations for further research', *J Med Invest*, 54: 224-34.
- Hallowell, S. G., J. A. Rogowski, D. L. Spatz, A. L. Hanlon, M. Kenny, and E. T. Lake. 2016. 'Factors associated with infant feeding of human milk at discharge from neonatal intensive care: Cross-sectional analysis of nurse survey and infant outcomes data', *Int J Nurs Stud*, 53: 190-203.
- Hanieh, S., T. T. Ha, J. A. Simpson, T. T. Thuy, N. C. Khuong, D. D. Thoang, T. D. Tran, T. Tuan, J. Fisher, and B. A. Biggs. 2015. 'Exclusive breast feeding in early infancy reduces the risk of inpatient admission for diarrhea and suspected pneumonia in rural Vietnam: a prospective cohort study', *BMC Public Health*, 15: 1166.
- Harrison, C. L., W. J. Brown, M. Hayman, L. J. Moran, and L. M. Redman. 2016. 'The Role of Physical Activity in Preconception, Pregnancy and Postpartum Health', *Semin Reprod Med*, 34: e28-37.
- Hengstermann, S., J. B. Mantaring, 3rd, H. L. Sobel, V. E. Borja, J. Basilio, A. D. Iellamo, and U.
 S. Nyunt. 2010. 'Formula feeding is associated with increased hospital admissions due to infections among infants younger than 6 months in Manila, Philippines', *J Hum Lact*, 26: 19-25.
- Heshmati, J., M. Sepidarkish, F. Shidfar, F. Shokri, S. Vesali, M. Akbari, and R. Omani-Samani.
 2018. 'Effect of Breastfeeding in Early Life on Cardiorespiratory and Physical Fitness: A Systematic Review and Meta-Analysis', *Breastfeed Med*, 13: 248-58.
- Hestenes, S., S. C. Hoymork, B. F. Loland, G. Nylander, H. Breivik, and L. A. Rosseland. 2008. "[Do women with Caesarean section have to choose between pain relief and breastfeeding?]", *Tidsskr Nor Laegeforen*, 128: 2190-2.
- Hirst, J. E., T. S. Tran, M. A. Do, J. M. Morris, and H. E. Jeffery. 2012. 'Consequences of gestational diabetes in an urban hospital in Viet Nam: a prospective cohort study', *PLoS Med*, 9: e1001272.
- Ho Chi Minh City Statistical Office. 2016. "2015 Statistical Yearbook of Ho Chi Minh City " In. Ho Chi Minh City.
- Horta, B. L., F. P. Hartwig, and C. G. Victora. 2018. 'Breastfeeding and intelligence in adulthood: due to genetic confounding?', *Lancet Glob Health*, 6: e1276-e77.

- Horta, B. L., C. Loret de Mola, and C. G. Victora. 2015. 'Long-term consequences of breastfeeding on cholesterol, obesity, systolic blood pressure and type 2 diabetes: a systematic review and meta-analysis', *Acta Paediatr*, 104: 30-7.
- Hossain, M. M., M. M. Radwan, S. A. Arafa, M. Habib, and H. L. DuPont. 1992. 'Prelacteal infant feeding practices in rural Egypt', *J Trop Pediatr*, 38: 317-22.
- Huang, Y., Y. Q. Ouyang, and S. R. Redding. 2019. 'Maternal Prepregnancy Body Mass Index, Gestational Weight Gain, and Cessation of Breastfeeding: A Systematic Review and Meta-Analysis', *Breastfeed Med*, 14: 366-74.
- Hummel, S., M. Hummel, A. Knopff, E. Bonifacio, and A. G. Ziegler. 2008. 'Breastfeeding in women with gestational diabetes', *Dtsch Med Wochenschr*, 133: 180-4.
- Hummel, S., K. Vehik, U. Uusitalo, W. McLeod, C. A. Aronsson, N. Frank, P. Gesualdo, J. Yang, J. M. Norris, S. M. Virtanen, and Teddy Study Group. 2014. 'Infant feeding patterns in families with a diabetes history observations from The Environmental Determinants of Diabetes in the Young (TEDDY) birth cohort study', *Public Health Nutr*, 17: 2853-62.
- Hyde, M. J., A. Mostyn, N. Modi, and P. R. Kemp. 2012. 'The health implications of birth by Caesarean section', *Biol Rev Camb Philos Soc*, 87: 229-43.
- IBM Corp. 2013. "IBM SPSS Statistics for Windows, Version 22.0." In, edited by IBM Corp. Armonk, NY.
- Inoue, M., and C. W. Binns. 2014. 'Introducing solid foods to infants in the Asia Pacific region', *Nutrients*, 6: 276-88.
- Inoue, M., C. W. Binns, K. Otsuka, M. Jimba, and M. Matsubara. 2012. 'Infant feeding practices and breastfeeding duration in Japan: A review', *Int Breastfeed J*, 7: 15.
- International Association of Diabetes Pregnancy Study Groups Consensus Panel, B. E. Metzger, S. G. Gabbe, B. Persson, T. A. Buchanan, P. A. Catalano, P. Damm, A. R. Dyer, Ad Leiva, M. Hod, J. L. Kitzmiler, L. P. Lowe, H. D. McIntyre, J. J. Oats, Y. Omori, and M. I. Schmidt. 2010. 'International association of diabetes and pregnancy study groups recommendations on the diagnosis and classification of hyperglycemia in pregnancy', *Diabetes Care*, 33: 676-82.
- Iozzo, P., and E. Sanguinetti. 2018. 'Early Dietary Patterns and Microbiota Development: Still a Way to Go from Descriptive Interactions to Health-Relevant Solutions', *Front Nutr*, 5: 5.
- Ip, S., M. Chung, G. Raman, P. Chew, N. Magula, D. DeVine, T. Trikalinos, and J. Lau. 2007.
 'Breastfeeding and maternal and infant health outcomes in developed countries', *Evid Rep Technol Assess (Full Rep)*: 1-186.
- Ip, S., M. Chung, G. Raman, T. A. Trikalinos, and J. Lau. 2009. 'A summary of the Agency for Healthcare Research and Quality's evidence report on breastfeeding in developed countries', *Breastfeed Med*, 4 Suppl 1: S17-30.
- Isenalumhe, A. E., and O. Oviawe. 1987. 'Prelacteal feeds and breast-feeding problems', *Indian J Pediatr*, 54: 89-96.
- Jacobson, L. T., E. M. Hade, T. C. Collins, K. L. Margolis, M. E. Waring, L. V. Van Horn, B. Silver, M. Sattari, C. E. Bird, K. Kimminau, K. Wambach, and M. L. Stefanick. 2018.
 'Breastfeeding History and Risk of Stroke Among Parous Postmenopausal Women in the Women's Health Initiative', J Am Heart Assoc, 7: e008739.
- Jones, L., M. Othman, T. Dowswell, Z. Alfirevic, S. Gates, M. Newburn, S. Jordan, T. Lavender, and J. P. Neilson. 2012. 'Pain management for women in labour: an overview of systematic reviews', *Cochrane Database Syst Rev*: CD009234.
- Joshi, P. C., M. R. Angdembe, S. K. Das, S. Ahmed, A. S. G. Faruque, and T. Ahmed. 2014. 'Prevalence of exclusive breastfeeding and associated factors among mothers in rural Bangladesh: a cross-sectional study', *Int Breastfeed J*, 9: 7.

- Karlstrom, A., A. Nystedt, M. Johansson, and I. Hildingsson. 2011. 'Behind the myth--few women prefer caesarean section in the absence of medical or obstetrical factors', *Midwifery*, 27: 620-7.
- Kelsey JL, Whittemore AS, Evans AS, and Thompson WD. 1996. *Methods in Observational Epidemiology* (Oxford University Press New York).
- Khanal, V., A. H. Lee, R. Karkee, and C. W. Binns. 2016. 'Prevalence and factors associated with prelacteal feeding in Western Nepal', *Women Birth*, 29: 12-7.
- Khanal, V., A. H. Lee, J. A. Scott, R. Karkee, and C. W. Binns. 2016. 'Implications of methodological differences in measuring the rates of exclusive breastfeeding in Nepal: findings from literature review and cohort study', *BMC Pregnancy Childbirth*, 16: 389.
- Kim, C., K. M. Newton, and R. H. Knopp. 2002. 'Gestational diabetes and the incidence of type 2 diabetes: a systematic review', *Diabetes Care*, 25: 1862-8.
- Knights, S., W. S. Davis, K. J. Coleman, and R. G. Moses. 1999. 'Are women with gestational diabetes more likely to have been bottle-fed?', *Diabetes Care*, 22: 1747.
- Koletzko, B., K. M. Godfrey, L. Poston, H. Szajewska, J. B. van Goudoever, M. de Waard, B. Brands, R. M. Grivell, A. R. Deussen, J. M. Dodd, B. Patro-Golab, B. M. Zalewski, and Group EarlyNutrition Project Systematic Review. 2019. 'Nutrition During Pregnancy, Lactation and Early Childhood and its Implications for Maternal and Long-Term Child Health: The Early Nutrition Project Recommendations', Ann Nutr Metab, 74: 93-106.
- Krzepota, J., D. Sadowska, and E. Biernat. 2018. 'Relationships between Physical Activity and Quality of Life in Pregnant Women in the Second and Third Trimester', *Int J Environ Res Public Health*, 15.
- Krzepota, J., D. Sadowska, K. Sempolska, and M. Pelczar. 2017. 'Measuring physical activity during pregnancy - Cultural adaptation of the Pregnancy Physical Activity Questionnaire (PPAQ) and assessment of its reliability in Polish conditions', Ann Agric Environ Med, 24: 640-43.
- Kyu, H. H., C. Pinho, J. A. Wagner, J. C. Brown, A. Bertozzi-Villa, F. J. Charlson, L. E. Coffeng, L. Dandona, H. E. Erskine, A. J. Ferrari, C. Fitzmaurice, T. D. Fleming, M. H. Forouzanfar, N. Graetz, C. Guinovart, J. Haagsma, H. Higashi, N. J. Kassebaum, H. J. Larson, S. S. Lim, A. H. Mokdad, M. Moradi-Lakeh, S. V. Odell, G. A. Roth, P. T. Serina, J. D. Stanaway, A. Misganaw, H. A. Whiteford, T. M. Wolock, S. W. Hanson, F. Abd-Allah, S. F. Abera, L. J. Abu-Raddad, F. S. AlBuhairan, A. T. Amare, C. A. T. Antonio, A. Artaman, S. L. Barker-Collo, L. H. Barrero, C. Benjet, I. M. Bensenor, Z. A. Bhutta, B. Bikbov, A. Brazinova, I. Campos-Nonato, C. A. Castaneda-Orjuela, F. Catala-Lopez, R. Chowdhury, C. Cooper, J. A. Crump, R. Dandona, L. Degenhardt, R. P. Dellavalle, S. D. Dharmaratne, E. J. A. Faraon, V. L. Feigin, T. Furst, J. M. Geleijnse, B. D. Gessner, K. B. Gibney, A. Goto, D. Gunnell, G. J. Hankey, R. J. Hay, J. C. Hornberger, H. D. Hosgood, G. Q. Hu, K. H. Jacobsen, S. P. Jayaraman, P. Jeemon, J. B. Jonas, A. Karch, D. Kim, S. Kim, Y. Kokubo, B. K. Defo, B. K. Bicer, G. A. Kumar, A. Larsson, J. L. Leasher, R. Leung, Y. M. Li, S. E. Lipshultz, A. D. Lopez, P. A. Lotufo, R. Lunevicius, R. A. Lyons, M. Majdan, R. Malekzadeh, T. Mashal, A. J. Mason-Jones, Y. A. Melaku, Z. A. Memish, W. Mendoza, T. R. Miller, C. N. Mock, J. Murray, S. Nolte, I. H. Oh, B. O. Olusanya, K. F. Ortblad, E. K. Park, A. J. P. Caicedo, S. B. Patten, G. C. Patton, D. M. Pereira, N. Perico, F. B. Piel, S. Polinder, S. Popova, F. Pourmalek, D. A. Quistberg, G. Remuzzi, A. Rodriguez, D. Rojas-Rueda, D. Rothenbacher, D. H. Rothstein, J. Sanabria, I. S. Santos, D. C. Schwebel, S. G. Sepanlou, A. Shaheen, R. Shiri, I. Shiue, V. Skirbekk, K. Sliwa, C. T. Sreeramareddy, D. J. Stein, T. J. Steiner, L. J. Stovner, B. L. Sykes, K. M. Tabb, A. S. Terkawi, A. J. Thomson, A. L. Thorne-Lyman, J. A. Towbin, K. N. Ukwaja, T. Vasankari, N. Venketasubramanian, V. V. Vlassov, S. E. Vollset, E. Weiderpass, R. G. Weintraub, A. Werdecker, J. D. Wilkinson, S. M. Woldeyohannes, C. D. A. Wolfe, Y. Yano, P. Yip, N. Yonemoto, S. J. Yoon, M. Z. Younis, C. H. Yu, M. E. Zaki, M. Naghavi, C. J. L. Murray,

T. Vos, and Collabora Global Burden Dis Pediat. 2016. 'Global and National Burden of Diseases and Injuries Among Children and Adolescents Between 1990 and 2013 Findings From the Global Burden of Disease 2013 Study', *Jama Pediatrics*, 170: 267-87.

- Le, Q. T., K. L. Phung, V. T. Nguyen, K. L. Anders, M. N. Nguyen, D. T. Hoang, T. T. Bui, V. V. Nguyen, G. E. Thwaites, C. Simmons, and S. Baker. 2018. 'Factors associated with a low prevalence of exclusive breastfeeding during hospital stay in urban and semirural areas of southern Vietnam', *Int Breastfeed J*, 13: 46.
- Lee, M. K., and C. Binns. 2019. 'Breastfeeding and the Risk of Infant Illness in Asia: A Review', Int J Environ Res Public Health, 17.
- Lemmens, P. M. C., F. Sartor, L. G. E. Cox, S. V. den Boer, and Jhdm Westerink. 2018. 'Evaluation of an activity monitor for use in pregnancy to help reduce excessive gestational weight gain', *BMC Pregnancy Childbirth*, 18: 312.
- Lessen, R., and K. Kavanagh. 2015. 'Position of the academy of nutrition and dietetics: promoting and supporting breastfeeding', *J Acad Nutr Diet*, 115: 444-9.
- Lim, G., F. L. Facco, N. Nathan, J. H. Waters, C. A. Wong, and H. K. Eltzschig. 2018. 'A Review of the Impact of Obstetric Anesthesia on Maternal and Neonatal Outcomes', *Anesthesiology*, 129: 192-215.
- Liu, P., L. Qiao, F. Xu, M. Zhang, Y. Wang, and C. W. Binns. 2013. 'Factors associated with breastfeeding duration: a 30-month cohort study in northwest China', *J Hum Lact*, 29: 253-9.
- Lokey, E. A., Z. V. Tran, C. L. Wells, B. C. Myers, and A. C. Tran. 1991. 'Effects of physical exercise on pregnancy outcomes: a meta-analytic review', *Med Sci Sports Exerc*, 23: 1234-9.
- Long, Q., R. Klemetti, Y. Wang, F. Tao, H. Yan, and E. Hemminki. 2012. 'High Caesarean section rate in rural China: is it related to health insurance (New Co-operative Medical Scheme)?', *Soc Sci Med*, 75: 733-7.
- Lopez-Olmedo, N., S. Hernandez-Cordero, L. M. Neufeld, A. Garcia-Guerra, F. Mejia-Rodriguez, and I. Mendez Gomez-Humaran. 2016. 'The Associations of Maternal Weight Change with Breastfeeding, Diet and Physical Activity During the Postpartum Period', *Matern Child Health J*, 20: 270-80.
- Lovelady, C. A., M. J. Bopp, H. L. Colleran, H. K. Mackie, and L. Wideman. 2009. 'Effect of exercise training on loss of bone mineral density during lactation', *Med Sci Sports Exerc*, 41: 1902-7.
- Lovelady, C. A., K. E. Garner, K. L. Moreno, and J. P. Williams. 2000. 'The effect of weight loss in overweight, lactating women on the growth of their infants', *N Engl J Med*, 342: 449-53.
- Lovelady, C. A., B. Lonnerdal, and K. G. Dewey. 1990. 'Lactation performance of exercising women', *Am J Clin Nutr*, 52: 103-9.
- Lovelady, C. A., L. A. Nommsen-Rivers, M. A. McCrory, and K. G. Dewey. 1995. 'Effects of exercise on plasma lipids and metabolism of lactating women', *Med Sci Sports Exerc*, 27: 22-8.
- Lumbiganon, P., M. Laopaiboon, A. M. Gulmezoglu, J. P. Souza, S. Taneepanichskul, P. Ruyan,
 D. E. Attygalle, N. Shrestha, R. Mori, D. H. Nguyen, T. B. Hoang, T. Rathavy, K. Chuyun,
 K. Cheang, M. Festin, V. Udomprasertgul, M. J. Germar, G. Yanqiu, M. Roy, G. Carroli,
 K. Ba-Thike, E. Filatova, J. Villar, Maternal World Health Organization Global Survey
 on, and Group Perinatal Health Research. 2010. 'Method of delivery and pregnancy
 outcomes in Asia: the WHO global survey on maternal and perinatal health 2007-08', *Lancet*, 375: 490-9.
- Lundberg, P. C., and T. T. Ngoc Thu. 2012. 'Breast-feeding attitudes and practices among Vietnamese mothers in Ho Chi Minh City', *Midwifery*, 28: 252-7.

- Lundberg, P. C., and T. N. Trieu. 2011. 'Vietnamese women's cultural beliefs and practices related to the postpartum period', *Midwifery*, 27: 731-6.
- Matsuzaki, M., M. Haruna, E. Ota, S. Yeo, R. Murayama, and S. Murashima. 2010. 'Translation and cross-cultural adaptation of the Pregnancy Physical Activity Questionnaire (PPAQ) to Japanese', *Biosci Trends*, 4: 170-7.
- Matvienko-Sikar, K., C. Griffin, N. McGrath, E. Toomey, M. Byrne, C. Kelly, C. Heary, D. Devane, and P. M. Kearney. 2018. 'Developing a core outcome set for childhood obesity prevention: A systematic review', *Matern Child Nutr*: e12680.
- McAllister, D. A., L. Liu, T. Shi, Y. Chu, C. Reed, J. Burrows, D. Adeloye, I. Rudan, R. E. Black, H. Campbell, and H. Nair. 2019. 'Global, regional, and national estimates of pneumonia morbidity and mortality in children younger than 5 years between 2000 and 2015: a systematic analysis', *Lancet Glob Health*, 7: e47-e57.
- McCallister, M., R. Medrano, and J. Wojcicki. 2018. 'Early life obesity increases the risk for asthma in San Francisco born Latina girls', *Allergy Asthma Proc*, 39: 273-80.
- McCormick, M. C., and J. Brooks-Gunn. 1999. 'Concurrent child health status and maternal recall of events in infancy', *Pediatrics*, 104: 1176-81.
- McCrory, M. A., L. A. Nommsen-Rivers, P. A. Mole, B. Lonnerdal, and K. G. Dewey. 1999. 'Randomized trial of the short-term effects of dieting compared with dieting plus aerobic exercise on lactation performance', *Am J Clin Nutr*, 69: 959-67.
- Mekuria, G., and M. Edris. 2015. 'Exclusive breastfeeding and associated factors among mothers in Debre Markos, Northwest Ethiopia: a cross-sectional study', *Int Breastfeed J*, 10: 1.
- Mi, J., and F. Liu. 2014. 'Rate of caesarean section is alarming in China', *Lancet*, 383: 1463-64.
- Mihrshahi, S., and L. A. Baur. 2018. 'What exposures in early life are risk factors for childhood obesity?', *J Paediatr Child Health*, 54: 1294-98.
- Ming, Y., M. Li, F. Dai, R. Huang, J. Zhang, L. Zhang, M. Qin, L. Zhu, H. Yu, and J. Zhang. 2019. 'Dissecting the current caesarean section rate in Shanghai, China', *Sci Rep*, 9: 2080.
- Mongensen, H., and W. Frida. 2009. 'Breastfeeding among Vietnamese women in Ho Chi Minh City: Attitudes and confidence', Uppsala University.
- Moon, R. Y., and F. R. Hauck. 2018. 'Risk Factors and Theories.' in J. R. Duncan and R. W. Byard (eds.), *SIDS Sudden Infant and Early Childhood Death: The Past, the Present and the Future* (Adelaide (AU)).
- Moossavi, S., K. Miliku, S. Sepehri, E. Khafipour, and M. B. Azad. 2018. 'The Prebiotic and Probiotic Properties of Human Milk: Implications for Infant Immune Development and Pediatric Asthma', *Front Pediatr*, 6: 197.
- Morris, S. N., S. A. Missmer, D. W. Cramer, R. D. Powers, P. M. McShane, and M. D. Hornstein. 2006. 'Effects of lifetime exercise on the outcome of in vitro fertilization', *Obstet Gynecol*, 108: 938-45.
- Morrow, M. 1996. 'Breastfeeding in Vietnam: poverty, tradition, and economic transition', *J Hum Lact*, 12: 97-103.
- Mortensen, E. L. 2015. 'Life course consequences of breastfeeding', *Lancet Glob Health*, 3: e179-80.
- Much, D., A. Beyerlein, M. Rossbauer, S. Hummel, and A. G. Ziegler. 2014. 'Beneficial effects of breastfeeding in women with gestational diabetes mellitus', *Mol Metab*, 3: 284-92.
- Musmar, S. G., and S. Qanadeelu. 2012. 'Breastfeeding patterns among Palestinian infants in the first 6 months in Nablus refugee camps: a cross-sectional study', *J Hum Lact*, 28: 196-202.
- National Health and Medical Research Council. 2012. Infant Feeding Guidelines for Health
WorkersEvidenceReview.

https://www.nhmrc.gov.au/sites/default/files/images/literature-review-infant-

feeding-guidelines.pdf. Accessed on 28 August 2015. (NHMRC: Canberra).

- Neville, M. C., and J. Morton. 2001. 'Physiology and endocrine changes underlying human lactogenesis II', *J Nutr*, 131: 3005S-8S.
- Nguyen, C. L., N. M. Pham, C. W. Binns, D. V. Duong, and A. H. Lee. 2018. 'Prevalence of Gestational Diabetes Mellitus in Eastern and Southeastern Asia: A Systematic Review and Meta-Analysis', *J Diabetes Res*, 2018: 6536974.
- Nguyen, C. L., N. M. Pham, A. H. Lee, P. T. H. Nguyen, T. K. Chu, A. V. V. Ha, D. V. Duong, T. H. Duong, and C. W. Binns. 2018. 'Physical activity during pregnancy is associated with a lower prevalence of gestational diabetes mellitus in Vietnam', *Acta Diabetol*, 55: 955-62.
- Nguyen, N. T. T., T. M. Dien, C. Schindler, N. T. B. Lien, N. Probst-Hensch, V. T. H. Lan, N. Kunzli, and L. Perez. 2017. 'Childhood hospitalisation and related deaths in Hanoi, Vietnam: a tertiary hospital database analysis from 2007 to 2014', *BMJ Open*, 7: e015260.
- Nguyen, P. H., S. C. Keithly, N. T. Nguyen, T. T. Nguyen, L. M. Tran, and N. Hajeebhoy. 2013. 'Prelacteal feeding practices in Vietnam: challenges and associated factors', *BMC Public Health*, 13: 932.
- Nguyen, P. H., P. Menon, M. Ruel, and N. Hajeebhoy. 2011. 'A situational review of infant and young child feeding practices and interventions in Viet Nam', *Asia Pac J Clin Nutr*, 20: 359-74.
- Nguyen, P. T. H., C. W. Binns, C. L. Nguyen, A. V. Van Ha, K. T. Chu, D. V. Duong, D. V. Do, and A. H. Lee. 2019. 'Physical Activity During Pregnancy is Associated with Improved Breastfeeding Outcomes: A Prospective Cohort Study', *Int J Environ Res Public Health*, 16.
- Nguyen, P. T. H., N. M. Pham, K. T. Chu, D. Van Duong, and D. Van Do. 2019. 'Gestational Diabetes and Breastfeeding Outcomes: A Systematic Review', *Asia Pac J Public Health*: 1010539519833497.
- Nguyen, P. T. K., H. T. Tran, T. T. T. Thai, K. Foster, C. L. Roberts, and B. J. Marais. 2018. 'Factors associated with breastfeeding intent among mothers of newborn babies in Da Nang, Viet Nam', *Int Breastfeed J*, 13: 2.
- Nguyen, T. T., M. Withers, N. Hajeebhoy, and E. A. Frongillo. 2016. 'Infant Formula Feeding at Birth Is Common and Inversely Associated with Subsequent Breastfeeding Behavior in Vietnam', *J Nutr*, 146: 2102-08.
- Nhung, N. T. T., T. K. Long, B. N. Linh, T. Vos, N. T. Huong, and N. D. Anh. 2014. 'Estimation of Vietnam National Burden of Disease 2008', *Asia-Pacific Journal of Public Health*, 26: 527-35.
- Nielsen. 2015. 'Oh, Baby! Trends in the baby food and diaper markets around the world. <u>https://www.nielsen.com/wp-content/uploads/sites/3/2019/04/nielsen-global-baby-care-report-august202015.pdf</u>. Accessed 9 Sep 2019'.
- O'Sullivan, J. B., and C. M. Mahan. 1964. 'Criteria for the Oral Glucose Tolerance Test in Pregnancy', *Diabetes*, 13: 278-85.
- Oddy, W. H., C. Kickett-Tucker, J. De Maio, D. Lawrence, A. Cox, S. R. Silburn, F. J. Stanley, and S. R. Zubrick. 2008. 'The association of infant feeding with parent-reported infections and hospitalisations in the West Australian Aboriginal Child Health Survey', *Aust N Z J Public Health*, 32: 207-15.
- Olson, D., R. S. Sikka, J. Hayman, M. Novak, and C. Stavig. 2009. 'Exercise in pregnancy', *Curr* Sports Med Rep, 8: 147-53.
- Oostdam, N., M. N. van Poppel, E. M. Eekhoff, M. G. Wouters, and W. van Mechelen. 2009. 'Design of FitFor2 study: the effects of an exercise program on insulin sensitivity and plasma glucose levels in pregnant women at high risk for gestational diabetes', *BMC Pregnancy Childbirth*, 9: 1.
- Ota, E., M. Haruna, H. Yanai, M. Suzuki, D. D. Anh, M. Matsuzaki, H. Tho le, K. Ariyoshi, S. A. Yeo, and S. Murashima. 2008. 'Reliability and validity of the Vietnamese version of

the Pregnancy Physical Activity Questionnaire (PPAQ)', *Southeast Asian J Trop Med Public Health*, 39: 562-70.

- Oza-Frank, R., I. Chertok, and A. Bartley. 2015. 'Differences in breast-feeding initiation and continuation by maternal diabetes status', *Public Health Nutr*, 18: 727-35.
- Palou, M., C. Pico, and A. Palou. 2018. 'Leptin as a breast milk component for the prevention of obesity', *Nutr Rev*, 76: 875-92.
- Pate, R. R., M. Pratt, S. N. Blair, W. L. Haskell, C. A. Macera, C. Bouchard, D. Buchner, W. Ettinger, G. W. Heath, A. C. King, and et al. 1995. 'Physical activity and public health. A recommendation from the Centers for Disease Control and Prevention and the American College of Sports Medicine', JAMA, 273: 402-7.
- Patel, A. L., and J. H. Kim. 2018. 'Human milk and necrotizing enterocolitis', *Semin Pediatr Surg*, 27: 34-38.
- Payne, S., and M. A. Quigley. 2017. 'Breastfeeding and infant hospitalisation: analysis of the UK 2010 Infant Feeding Survey', *Matern Child Nutr*, 13.
- People's committee of Dong Anh District. 2013. "General information on Dong Anh." In.
- People's committee of Vinh Bao District. 2008. "General information on Vinh Bao." In.
- Perez-Escamilla, R., S. Segura-Millan, J. Canahuati, and H. Allen. 1996. 'Prelacteal feeds are negatively associated with breast-feeding outcomes in Honduras', J Nutr, 126: 2765-73.
- Perret, J. L., C. J. Lodge, A. J. Lowe, D. P. Johns, B. R. Thompson, D. S. Bui, L. C. Gurrin, M. C. Matheson, C. F. McDonald, R. Wood-Baker, C. Svanes, P. S. Thomas, G. G. Giles, A. B. Chang, M. J. Abramson, E. H. Walters, S. C. Dharmage, and Tahs investigators. 2020.
 'Childhood pneumonia, pleurisy and lung function: a cohort study from the first to sixth decade of life', *Thorax*, 75: 28-37.
- Phukan, D., M. Ranjan, and L. K. Dwivedi. 2018. 'Impact of timing of breastfeeding initiation on neonatal mortality in India', *Int Breastfeed J*, 13: 27.
- Physical Activity Guidelines Advisory Committee 2018. '2018 Physical Activity Guidelines Advisory Committee Scientific Report <u>https://health.gov/paguidelines/second-</u> <u>edition/report/pdf/PAG Advisory Committee Report.pdf</u> Accessed on 4 Sep 2019'.
- Piercy, K. L., R. P. Troiano, R. M. Ballard, S. A. Carlson, J. E. Fulton, D. A. Galuska, S. M. George, and R. D. Olson. 2018. 'The Physical Activity Guidelines for Americans', JAMA, 320: 2020-28.
- Piwoz, E. G., and S. L. Huffman. 2015. 'The Impact of Marketing of Breast-Milk Substitutes on WHO-Recommended Breastfeeding Practices', *Food Nutr Bull*, 36: 373-86.
- Practice, Acog Committee Obstetric. 2002. 'ACOG Committee opinion. Number 267, January 2002: exercise during pregnancy and the postpartum period', *Obstet Gynecol*, 99: 171-3.
- Pries, A. M., S. L. Huffman, I. Adhikary, S. R. Upreti, S. Dhungel, M. Champeny, and E. Zehner.
 2016. 'Promotion and prelacteal feeding of breastmilk substitutes among mothers in Kathmandu Valley, Nepal', *Matern Child Nutr*, 12 Suppl 2: 8-21.
- Prior, E., S. Santhakumaran, C. Gale, L. H. Philipps, N. Modi, and M. J. Hyde. 2012. 'Breastfeeding after cesarean delivery: a systematic review and meta-analysis of world literature', *Am J Clin Nutr*, 95: 1113-35.
- Qu, G., L. Wang, X. Tang, W. Wu, and Y. Sun. 2018. 'Association Between Duration of Breastfeeding and Maternal Hypertension: A Systematic Review and Meta-Analysis', *Breastfeed Med*, 13: 318-26.
- Raheem, R. A., C. W. Binns, and H. J. Chih. 2017. 'Protective effects of breastfeeding against acute respiratory tract infections and diarrhoea: Findings of a cohort study', *J Paediatr Child Health*, 53: 271-76.
- Raheem, R. A., C. W. Binns, H. J. Chih, and K. Sauer. 2014. 'Determinants of the introduction of prelacteal feeds in the Maldives', *Breastfeed Med*, 9: 473-8.

- Raina, S. K., V. Mengi, and G. Singh. 2012. 'Determinants of Prelacteal Feeding Among Infants of RS Pura Block of Jammu and Kashmir, India', *J Family Med Prim Care*, 1: 27-9.
- Ramoo, S., T. A. Trinh, J. E. Hirst, and H. E. Jeffery. 2014. 'Breastfeeding practices in a hospitalbased study of Vietnamese women', *Breastfeed Med*, 9: 479-85.
- Rani, P. R., and J. Begum. 2016. 'Screening and Diagnosis of Gestational Diabetes Mellitus, Where Do We Stand', *J Clin Diagn Res*, 10: QE01-4.
- Robinson, H., G. Buccini, L. Curry, and R. Perez-Escamilla. 2018. 'The World Health Organization Code and exclusive breastfeeding in China, India, and Vietnam', *Matern Child Nutr*: e12685.
- Robson, S. J., and C. M. de Costa. 2017. 'Thirty years of the World Health Organization's target caesarean section rate: time to move on', *Med J Aust*, 206: 181-85.
- Rollins, N. C., N. Bhandari, N. Hajeebhoy, S. Horton, C. K. Lutter, J. C. Martines, E. G. Piwoz, L.
 M. Richter, C. G. Victora, and Group Lancet Breastfeeding Series. 2016. 'Why invest, and what it will take to improve breastfeeding practices?', *Lancet*, 387: 491-504.
- Roth, D. E., L. E. Caulfield, M. Ezzati, and R. E. Black. 2008. 'Acute lower respiratory infections in childhood: opportunities for reducing the global burden through nutritional interventions', *Bull World Health Organ*, 86: 356-64.
- Rowe-Murray, H. J., and J. R. W. Fisher. 2002. 'Baby friendly hospital practices: Cesarean section is a persistent barrier to early initiation of breastfeeding', *Birth-Issues in Perinatal Care*, 29: 124-31.
- Roy, M. P., U. Mohan, S. K. Singh, V. K. Singh, and A. K. Srivastava. 2014. 'Determinants of prelacteal feeding in rural northern India', *Int J Prev Med*, 5: 658-63.
- Royal College of Obstetricians and Gynaecologists. 2017. 'Exercise in Pregnancy (Statement No. 4): Physical activity in pregnancy infographic guidance. <u>https://assets.publishing.service.gov.uk/government/uploads/system/uploads/atta</u> <u>chment_data/file/622623/Physical_activity_pregnancy_infographic_guidance.pdf?</u> <u>ga=2.110015749.1234531057.1566776199-738907517.1566776199</u> Accessed on 5 Aug 2017'.
- Sandall, J., R. M. Tribe, L. Avery, G. Mola, G. H. Visser, C. S. Homer, D. Gibbons, N. M. Kelly, H. P. Kennedy, H. Kidanto, P. Taylor, and M. Temmerman. 2018. 'Short-term and longterm effects of caesarean section on the health of women and children', *Lancet*, 392: 1349-57.
- Sauter, E. R. 2018. 'Breast Cancer Prevention: Current Approaches and Future Directions', *Eur J Breast Health*, 14: 64-71.
- Save The Children. 2013. 'Surviving The First Day <u>http://www.savethechildren.org/atf/cf/%7B9def2ebe-10ae-432c-9bd0-</u> <u>df91d2eba74a%7D/SOWM-FULL-REPORT 2013.PDF</u> Accessed on 4 Aug 2015'.
- Schmidt, M. D., P. S. Freedson, P. Pekow, D. Roberts, B. Sternfeld, and L. Chasan-Taber. 2006.
 'Validation of the Kaiser Physical Activity Survey in pregnant women', *Med Sci Sports Exerc*, 38: 42-50.
- Schmidt, M. D., P. Pekow, P. S. Freedson, G. Markenson, and L. Chasan-Taber. 2006. 'Physical activity patterns during pregnancy in a diverse population of women', *J Womens Health (Larchmt)*, 15: 909-18.
- Scott, J. A., C. W. Binns, W. H. Oddy, and K. I. Graham. 2006. 'Predictors of breastfeeding duration: Evidence from a cohort study', *Pediatrics*, 117: E646-E55.
- Sharpe, A. N., G. J. Waring, J. Rees, K. McGarry, and K. Hinshaw. 2015. 'Caesarean section at maternal request--the differing views of patients and healthcare professionals: a questionnaire based study', *Eur J Obstet Gynecol Reprod Biol*, 192: 54-60.
- Singh, K., S. M. Khan, L. Carvajal-Aguirre, P. Brodish, A. Amouzou, and A. Moran. 2017. 'The importance of skin-to-skin contact for early initiation of breastfeeding in Nigeria and Bangladesh', *Journal of Global Health*, 7.

- Smith, K. M., R. C. Foster, and C. G. Campbell. 2011. 'Accuracy of physical activity assessment during pregnancy: an observational study', *BMC Pregnancy Childbirth*, 11: 86.
- Snyder, D. K., and B. R. Carruth. 1984. 'Current controversies: exercising during pregnancy', *J* Adolesc Health Care, 5: 34-6.
- Snyder, G. G., C. Holzman, T. Sun, B. Bullen, M. Bertolet, and J. M. Catov. 2019. 'Breastfeeding Greater Than 6 Months Is Associated with Smaller Maternal Waist Circumference Up to One Decade After Delivery', J Womens Health (Larchmt), 28: 462-72.
- Sönmezer, E. 2018. 'The comparison of physical activity, disability, and quality of life of pregnant women in different trimesters', *Turkiye Klinikleri Jinekoloji Obstetrik*, 28: 89-94.
- Spear, H. J. 2006. 'Policies and practices for maternal support options during childbirth and breastfeeding initiation after cesarean in southeastern hospitals', *J Obstet Gynecol Neonatal Nurs*, 35: 634-43.
- Steinl, G. K., C. M. Whisner, E. K. Pressman, E. M. Cooper, S. W. Groth, and K. O. O'Brien. 2019. 'Patterns and Correlates of Self-Reported Physical Activity in a Cohort of Racially Diverse Pregnant Adolescents', J Pediatr Adolesc Gynecol, 32: 51-56.
- Stiemsma, L. T., and K. B. Michels. 2018. 'The Role of the Microbiome in the Developmental Origins of Health and Disease', *Pediatrics*, 141.
- Su, D., M. Pasalich, A. H. Lee, and C. W. Binns. 2013. 'Ovarian cancer risk is reduced by prolonged lactation: a case-control study in southern China', Am J Clin Nutr, 97: 354-9.
- Su, D., Y. Zhao, C. Binns, J. Scott, and W. Oddy. 2007. 'Breast-feeding mothers can exercise: results of a cohort study', *Public Health Nutr*, 10: 1089-93.
- Sudasinghe, B. H., C. N. Wijeyaratne, and P. S. Ginige. 2018. 'Long and short-term outcomes of Gestational Diabetes Mellitus (GDM) among South Asian women - A communitybased study', *Diabetes Res Clin Pract*.
- Takito, M. Y., M. H. Benicio, and C. Neri Lde. 2009. 'Physical activity by pregnant women and outcomes for newborns: a systematic review', *Rev Saude Publica*, 43: 1059-69.
- Tambalis, K. D., S. Mourtakos, D. B. Panagiotakos, and L. S. Sidossis. 2018. 'Association of Exclusive Breastfeeding with Risk of Obesity in Childhood and Early Adulthood', *Breastfeed Med*.
- Tang, L., C. W. Binns, A. H. Lee, X. Pan, S. Chen, and C. Yu. 2013. 'Low prevalence of breastfeeding initiation within the first hour of life in a rural area of Sichuan Province, China', *Birth*, 40: 134-42.
- Tang, L., A. H. Lee, and C. W. Binns. 2015a. 'Factors associated with breastfeeding duration: a prospective cohort study in Sichuan Province, China', *World J Pediatr*, 11: 232-8.
- Tang, L., A. H. Lee, L. Qiu, and C. W. Binns. 2014. 'Mastitis in Chinese breastfeeding mothers: a prospective cohort study', *Breastfeed Med*, 9: 35-8.
- Taylor, J. S., J. E. Kacmar, M. Nothnagle, and R. A. Lawrence. 2005. 'A systematic review of the literature associating breastfeeding with type 2 diabetes and gestational diabetes', *J Am Coll Nutr*, 24: 320-6.
- Temesgen, H., A. Negesse, W. Woyraw, T. Getaneh, and M. Yigizaw. 2018. 'Prelacteal feeding and associated factors in Ethiopia: systematic review and meta-analysis', *Int Breastfeed J*, 13: 49.
- Thu, H. N., B. Eriksson, T. T. Khanh, M. Petzold, G. Bondjers, C. N. Kim, L. N. Thanh, and H. Ascher. 2012. 'Breastfeeding practices in urban and rural Vietnam', *BMC Public Health*, 12: 964.
- Tollanes, M. C. 2009. '[Increased rate of Caesarean sections--causes and consequences]', *Tidsskr Nor Laegeforen*, 129: 1329-31.

- Tosun, O. C., U. Solmaz, A. Ekin, G. Tosun, E. K. Mutlu, E. Okyay, M. Adiyeke, C. Gezer, E. Mat, and M. Malkoc. 2015. 'The Turkish version of the pregnancy physical activity questionnaire: cross-cultural adaptation, reliability, and validity', *J Phys Ther Sci*, 27: 3215-21.
- Trout, K. K., T. Averbuch, and M. Barowski. 2011. 'Promoting breastfeeding among obese women and women with gestational diabetes mellitus', *Curr Diab Rep*, 11: 7-12.
- Tuan, N. T., P. H. Nguyen, N. Hajeebhoy, and E. A. Frongillo. 2014. 'Gaps between breastfeeding awareness and practices in Vietnamese mothers result from inadequate support in health facilities and social norms', *J Nutr*, 144: 1811-7.
- Tucker, E. A., and H. N. Fouts. 2017. 'Connections Between Prenatal Physical Activity and Breastfeeding Decisions', *Qual Health Res*, 27: 700-13.
- U.S. Department of Health & Human Services. 2018. 'Contraindications to Breastfeeding or Feeding Expressed Breast Milk to Infants. <u>https://www.cdc.gov/breastfeeding/breastfeeding-special-</u> circumstances/contraindications-to-breastfeeding.html. Accessed 9 Sep 2019'.
- U.S. Department of Health and Human Services. 2011. *The Surgeon General's Call to Action to Support Breastfeeding* (Department of Health and Human Services Office of the Surgeon General;: Washington, DC).
- U.S. National Library of Medicine. 2019. *Cesarean Section A Brief History Part 1* <u>https://www.nlm.nih.gov/exhibition/cesarean/part1.html</u> (Accessed 30 Dec 2019) (NIH: Washington DC).
- Unar-Munguia, M., G. Torres-Mejia, M. A. Colchero, and T. Gonzalez de Cosio. 2017. 'Breastfeeding Mode and Risk of Breast Cancer: A Dose-Response Meta-Analysis', *J Hum Lact*, 33: 422-34.
- United Nations. 2019. 'Vietnam <u>http://data.un.org/en/iso/vn.html</u> Accessed on 1 August 2019'.
- United Nations Children's Fund. 2015. 'Who you are today was shaped in your first 1,000 days. <u>http://1000days.unicef.ph/</u> Accessed 9 Sep 2019'.
- ———. 2016. "One is too many: Ending child deaths from pneumonia and diarrhoea <u>https://www.unicef.de/blob/127260/728c481d8b323fe15e58244179f11087/one-</u> is-too-many-report-data.pdf. Accessed on 1 Aug 2018." In.
- ———. 2019. 'Infant and young child feeding. <u>https://data.unicef.org/topic/nutrition/infant-and-young-child-feeding/</u>. Accessed on 1 Nov 2019'.
- United Nations Development Programme. 2018. "Human Development Indices and Indicators: 2018 Statistical Update. <u>http://hdr.undp.org/sites/default/files/2018_human_development_statistical_upd</u> <u>ate.pdf</u> Accessed on 2 Aug 2019." In.
- United Nations Population Fund. 2017. "Vietnam Midwifery Report " In.
- United Nations System Standing Committee on Nutrition. 2017. 'By 2030, end all forms of malnutrition and leave no one behind. <u>https://www.unscn.org/uploads/web/news/NutritionPaper-EN-14apr.pdf</u> Accessed on 9 Sep 2019'.
- US Department of Health and Human Services. 2008. 'Physical activity guidelines for Americans', *Okla Nurse*, 53: 25.
- US Institute of Medicine. 2004. '3 Comparing Infant Formulas with Human Milk.' in, *Infant Formula: Evaluating the Safety of New Ingredients* (Washington (DC)).
- Van der Wijden, C., J. Kleijnen, and T. Van den Berk. 2003. 'Lactational amenorrhea for family planning', *Cochrane Database Syst Rev*: CD001329.
- Verd, S., D. de Sotto, C. Fernandez, and A. Gutierrez. 2016. 'The Effects of Mild Gestational Hyperglycemia on Exclusive Breastfeeding Cessation', *Nutrients*, 8.
- Victora, C. G., R. Bahl, A. J. Barros, G. V. Franca, S. Horton, J. Krasevec, S. Murch, M. J. Sankar, N. Walker, N. C. Rollins, and Group Lancet Breastfeeding Series. 2016. 'Breastfeeding

in the 21st century: epidemiology, mechanisms, and lifelong effect', *Lancet*, 387: 475-90.

- Von Rutte, U. 1951. '[Effect of exercise during pregnancy on labor]', *Gynaecologia*, 132: 274-6.
- Walters, D., S. Horton, A. Y. Siregar, P. Pitriyan, N. Hajeebhoy, R. Mathisen, L. T. Phan, and C. Rudert. 2016. 'The cost of not breastfeeding in Southeast Asia', *Health Policy Plan*, 31: 1107-16.
- Wang, B. S., L. F. Zhou, L. P. Zhu, X. L. Gao, and E. S. Gao. 2006. '[Prospective observational study on the effects of caesarean section on breastfeeding]', *Zhonghua Fu Chan Ke Za Zhi*, 41: 246-8.
- Wasserbauer, Z., and J. Kratochvila. 1953. '[Exercise and psychoprophylactic preparation in pregnancy and their effect on the childbirth]', *Prakt Lek*, 33: 249-52.
- WHO Collaborative Group. 2000. 'Effect of breastfeeding on infant and child mortality due to infectious diseases in less developed countries: a pooled analysis. WHO Collaborative Study Team on the Role of Breastfeeding on the Prevention of Infant Mortality', *Lancet*, 355: 451-5.
- Wisnieski, L., J. Kerver, C. Holzman, D. Todem, and C. Margerison-Zilko. 2018. 'Breastfeeding and Risk of Metabolic Syndrome in Children and Adolescents: A Systematic Review', *J Hum Lact*, 34: 515-25.
- Wolfe, L. A., G. A. Davies, Physical School of, Department of Obstetrics Health Education, Gynaecology, and Queen's University Kingston Ontario Canada Physiology. 2003.
 'Canadian guidelines for exercise in pregnancy', *Clin Obstet Gynecol*, 46: 488-95.

Woodman, S., J. Reina-Fernandez, and J. Goldberg. 2014. 'Exercising in pregnancy: what advice should be given to patients?', *Womens Health (Lond)*, 10: 547-8.

- World Bank. 2019a. 'GNI per capita, Atlas method (current US\$) <u>http://data.worldbank.org/indicator/NY.GNP.PCAP.CD/countries</u> Accessed on 9 Aug 2019'.
- ———. 2019b. 'Population 2018 <u>http://databank.worldbank.org/data/download/POP.pdf</u> Accessed on 9 Nov 2019'.
- ----. 2019c. 'The World Bank In Vietnam. https://www.worldbank.org/en/country/vietnam. Accessed on 1 Nov 2019.'.

World Health Organization. 'Children's environmental health. <u>https://www.who.int/health-topics/children's-environmental-health#tab=tab_1</u>. Accessed on 20 Sep 2019.'.

- ———. 'Physical Activity. <u>https://www.who.int/dietphysicalactivity/pa/en/</u> Accessed on 5 April 2018'.
- ———. 1965. 'Diabetes mellitus. Report of a WHO expert committee', *World Health Organ Tech Rep Ser*, 310: 1-44.
- ———. 1981. 'International code on marketing of breastmilk substitutes adopted by W.H.O. Assembly', Aust Nurses J, 11: 20-2.
- ----. 1985. 'Appropriate technology for birth', *Lancet*, 2: 436-7.
- ———. 1999. "Definition, diagnosis and classification of diabetes mellitus and its complications. Part 1: Diagnosis and classification of diabetes mellitus. Report of a WHO consulation http://apps.who.int/iris/bitstream/10665/66040/1/WHO NCD NCS 99.2.pdf

Accessed on 1 Aug 2016." In.

- ———. 2006. "Definition and diagnosis of diabetes mellitus and intermediate hyperglycemia." In.
- 2008a. 'Indicators for assessing infant and young child feeding practices: Part 1-Definition: Conclusions of a consensus meeting held 6–8 November 2007 in Washington
 D.C.

http://apps.who.int/iris/bitstream/10665/43895/1/9789241596664_eng.pdf Accessed on 5 Aug 2018 '.

- ———. 2008b. 'WHO STEPS Instrument (Core and Expanded), <u>http://www.who.int/chp/steps/instrument/STEPS_Instrument_V3.1.pdf?ua=1</u>. Accessed on 1 July 2017'.
- ———. 2009. 'Baby-Friendly Hospital Initiative: Revised, Updated and Expanded for Integrated Care: Session 5 BIRTH PRACTICES AND BREASTFEEDING - STEP 4. <u>https://www.ncbi.nlm.nih.gov/books/NBK153492/</u> Accessed on 19 Sep 2019'.
- 2010a. 'Indicators for assessing infant and young child feeding practices: Part 3 Country profiles <u>http://apps.who.int/iris/bitstream/10665/44368/1/9789241599757 eng.pdf?ua=1</u> Accessed on 5 April 2018'.
- ----. 2010b. 'Nutrition Challenge <u>http://www.who.int/nutrition/challenges/en/</u> Accessed on 5 Aug 2017'.
- ———. 2013a. "Diagnostic Criteria and Classification of Hyperglycaemia First Detected in Pregnancy.

http://www.who.int/diabetes/publications/Hyperglycaemia_In_Pregnancy/en/. Accessed on 1 May 2017." In.

- ———. 2015. 'WHO Statement on Caesarean Section Rates <u>https://apps.who.int/iris/bitstream/handle/10665/161442/WHO_RHR_15.02_eng.</u> <u>pdf;jsessionid=082E30C0336FD9A5FB56BC8B811CE187?sequence=1</u> Accessed on 7 Sep 2019'.
- ----. 2017. '10 facts on breastfeeding http://www.who.int/features/factfiles/breastfeeding/en/ Accessed on 5 Aug 2017'.
- ———. 2018a. "Implementary guidance: Protecting, promoting and supporting breastfeeding in facilities providing maternity and newborn services: The revised Baby Friendly Hospital Initiative." In.
- ----. 2018b. 'Infant and young child feeding. <u>https://www.who.int/en/news-room/fact-sheets/detail/infant-and-young-child-feeding</u> Accessed on 9 Sep 2019'.
- ----. 2018c. 'Physical activity. <u>https://www.who.int/news-room/fact-sheets/detail/physical-activity</u>. Accessed on 5 Aug 2019 '.
- ----. 2018d. 'The top 10 causes of death. <u>https://www.who.int/news-room/fact-sheets/detail/the-top-10-causes-of-death</u>. Accessed on 20 Sep 2019'.
- ----. 2019. 'Pneumonia. <u>https://www.who.int/en/news-room/fact-</u> <u>sheets/detail/pneumonia</u>. Accessed on 20 Sep 2019.'.
- World Health Organization, and Food and Agriculture Organization. 2007a. 'How to Prepare Formula for Bottle-Feeding at Home. <u>https://www.who.int/foodsafety/publications/micro/PIF_Bottle_en.pdf</u>. Accessed on 9 Sep 2019'.
- World Health Organization, and Food and Agriculture Organization 2007b. 'Safe preparation, storage and handling of powdered infant formula: guidelines. <u>https://www.who.int/foodsafety/publications/micro/pif_guidelines.pdf</u> Accessed on 20 Sep 2019'.
- World Health Organization, and United Nations Children's Fund. 2003. 'Global Strategy for Infant and Young Child Feeding <u>http://apps.who.int/iris/bitstream/10665/42590/1/9241562218.pdf</u> Accessed on 5 Aug 2017'.

- ———. 2014. 'Global Nutrition Targets 2025: Breastfeeding policy brief. <u>https://www.who.int/nutrition/publications/globaltargets2025_policybrief_breastf</u> <u>eeding/en/</u> Accessed on 9 Sep 2019'.
- ———. 2018. 'Capture the moment Early initiation of breastfeeding: The best start for every newborn.

https://www.unicef.org/publications/files/UNICEF_WHO_Capture_the_moment_EI BF_2018.pdf. Accessed on 20 Jan 2020'.

- World Health Organization, United Nations Children's Fund, and International Baby Food Action network. 2018. 'Marketing Of Breast-Milk Substitutes: National Implementation Of The International Code Status Report 2018 <u>https://apps.who.int/iris/bitstream/handle/10665/272649/9789241565592-</u> eng.pdf. Accessed 9 Sep 2019'.
- World Health Organization European Regional Office. 2019. The new European policy for health Health 2020 Policy framework (Draft).
- World Heatlh Organization. 2017. 'Diarrhoeal disease. <u>https://www.who.int/en/news-</u> <u>room/fact-sheets/detail/diarrhoeal-disease</u> Accessed on 5 August 2019'.
- Wu, X., X. Gao, T. Sha, G. Zeng, S. Liu, L. Li, C. Chen, and Y. Yan. 2019. 'Modifiable Individual Factors Associated with Breastfeeding: A Cohort Study in China', *Int J Environ Res Public Health*, 16.
- Xiang, M., M. Konishi, H. Hu, M. Takahashi, W. Fan, M. Nishimaki, K. Ando, H. K. Kim, H. Tabata, T. Arao, and S. Sakamoto. 2016. 'Reliability and Validity of a Chinese-Translated Version of a Pregnancy Physical Activity Questionnaire', *Matern Child Health J*, 20: 1940-7.
- Xiang, M., J. Zhang, H. Liang, Z. Zhang, M. Konishi, H. Hu, M. Nishimaki, H. K. Kim, H. Tabata, H. Shimizu, T. Arao, and S. Sakamoto. 2019. 'Physical activity and dietary intake among Chinese pregnant women: an observational study', *BMC Pregnancy Childbirth*, 19: 295.
- Yamakawa, M., T. Yorifuji, T. Kato, S. Inoue, A. Tokinobu, T. Tsuda, and H. Doi. 2015. 'Long-Term Effects of Breastfeeding on Children's Hospitalization for Respiratory Tract Infections and Diarrhea in Early Childhood in Japan', *Matern Child Health J*, 19: 1956-65.
- Yan, J., L. Liu, Y. Zhu, G. Huang, and P. P. Wang. 2014. 'The association between breastfeeding and childhood obesity: a meta-analysis', *BMC Public Health*, 14: 1267.
- Yasuhi, I., T. Soda, H. Yamashita, A. Urakawa, M. Izumi, Y. Kugishima, and Y. Umezaki. 2017.
 'The effect of high-intensity breastfeeding on postpartum glucose tolerance in women with recent gestational diabetes', *Int Breastfeed J*, 12: 32.
- Young, J., and R. Shipstone. 2018. 'Shared Sleeping Surfaces and Dangerous Sleeping Environments.' in J. R. Duncan and R. W. Byard (eds.), *SIDS Sudden Infant and Early Childhood Death: The Past, the Present and the Future* (Adelaide (AU)).
- Yu, C., C. W. Binns, and A. H. Lee. 2016. 'Comparison of breastfeeding rates and health outcomes for infants receiving care from hospital outpatient clinic and community health centres in China', *J Child Health Care*, 20: 286-93.
- Zarshenas, M., Y. Zhao, C. W. Binns, and J. A. Scott. 2019. 'Determinants of in-hospital feeding practices in Shiraz, Iran: Results of a prospective cohort study', *Birth*, 46: 137-45.
- Zhang, M., X. Xie, A. H. Lee, and C. W. Binns. 2004. 'Prolonged lactation reduces ovarian cancer risk in Chinese women', *European Journal of Cancer Prevention*, 13: 499-502.
- Zhang, Y., S. Dong, J. Zuo, X. Hu, H. Zhang, and Y. Zhao. 2014. 'Physical activity level of urban pregnant women in Tianjin, China: a cross-sectional study', *PLoS One*, 9: e109624.
- Zhao, J., Y. Zhao, M. Du, C. W. Binns, and A. H. Lee. 2017. 'Does Caesarean Section Affect Breastfeeding Practices in China? A Systematic Review and Meta-Analysis', *Matern Child Health J.*

- Zhu, Y., and C. Zhang. 2016. 'Prevalence of Gestational Diabetes and Risk of Progression to Type 2 Diabetes: a Global Perspective', *Curr Diab Rep*, 16: 7.
- Ziegler, A. G., M. Wallner, I. Kaiser, M. Rossbauer, M. H. Harsunen, L. Lachmann, J. Maier, C. Winkler, and S. Hummel. 2012. 'Long-term protective effect of lactation on the development of type 2 diabetes in women with recent gestational diabetes mellitus', *Diabetes*, 61: 3167-71.

Every reasonable effort has been made to acknowledge the owners of copyright

material. I would be pleased to hear from any copyright owner who has been omitted

or incorrectly acknowledged.

APPENDICES

Appendix A: Statement of contribution

Statement of Contribution

To Whom It May Concern

This study was part of the large project *"Maternal lifestyle and nutritional status in relation to pregnancy and child health outcomes: A multicenter prospective cohort study in Vietnam"*.

I, **Phung Thi Hoang Nguyen**, contributed to the design of the study and was primarily responsible for managing recruitment and data collection in Ho Chi Minh City as well as cleaning data, entering data and analysing data related to the objectives of this thesis. Major tasks undertaken included:

- Planning the study, including study design, sampling strategy/techniques, data collection instruments
- Translating English version of the data collection instruments into Vietnamese, and validating the questionnaires;
- Pilot testing the instruments i.e. questionnaires, information sheets, measurement instruments, and data collection administrative process;
- Choosing four recruitment sites in Ho Chi Minh City for data collection;
- Obtaining permissions and accompanying documents from the four sites in Ho Chi Minh City for Vietnamese ethics application;
- Providing training to help local staff and research assistants in Ho Chi Minh City develop/improve skills on conducting interviews, recording data, performing measurements, and taking blood tests;
- Conducting interviews with mothers, ensuring the quality of the data and the timeliness of its collection process;
- Answering questions and concerns raised by participants in Ho Chi Minh City via phone or email;
- Entering and primarily cleaning data of Ho Chi Minh City to statistical software;
- Cleaning, double checking, and analysing data of the thesis

By signing below, other contributors endorse that the level of contribution by the candidate indicated above is appropriate.

Yun Zhao	Signature:	Date: 20/09/2020
Andy H. Lee	Signature:	Date: 20/09/2020
Colin W. Binns	Signature:	Date: 20/09/2020
Dat Van Duong	Signature:	Date: 20/09/2020
Dung Van Do	Signature:	Date: 20/09/2020
Cong Luat Nguyen	Signature:	Date: 20/09/2020
Tan Khac Chu	Signature:	Date: 20/09/2020
Anh Vo Van Ha	Signature:	Date: 20/09/2020

To Whom It May Concern

I, **Phung Thi Hoang Nguyen**, am the primary contributor for the study design, data collection, data cleaning, and data analysis as well as drafting, writing, and editing of the papers below which are parts of the thesis. The details of my publications are as follows:

- Nguyen, P. T. H., C. W. Binns, C. L. Nguyen, A. V. V. Ha, T. K. Chu, D. V. Duong, D. V. Do, and A. H. Lee. "Gestational Diabetes Mellitus Reduces Breastfeeding Duration: A Prospective Cohort Study." *Breastfeed Med* 14, no. 1 (Jan/Feb 2019): 39-45. http://dx.doi.org/10.1089/bfm.2018.0112.
- Nguyen, P. T. H., N. M. Pham, K. T. Chu, D. Van Duong, and D. Van Do. "Gestational Diabetes and Breastfeeding Outcomes: A Systematic Review." *Asia Pac J Public Health* (Mar 4 2019): 1010539519833497. http://dx.doi.org/10.1177/1010539519833497.
- Nguyen, P. T. H., C. W. Binns, C. L. Nguyen, A. V. Van Ha, K. T. Chu, D. V. Duong, D. V. Do, and A. H. Lee. "Physical Activity During Pregnancy Is Associated with Improved Breastfeeding Outcomes: A Prospective Cohort Study." *Int J Environ Res Public Health* 16, no. 10 (May 16 2019). http://dx.doi.org/10.3390/ijcrph16101740.
- Hoang Nguyen, P. T., C. W. Binns, A. Vo Van Ha, C. L. Nguyen, T. Khac Chu, D. V. Duong, D. V. Do, and A. H. Lee. "Caesarean Delivery Associated with Adverse Breastfeeding Practices: A Prospective Cohort Study." *J Obstet Gynaecol* (Sep 4 2019): 1-5. http://dx.doi.org/10.1080/01443615.2019.1647519.
- Nguyen, P., C. W. Binns, A. V. V. Ha, T. K. Chu, L. C. Nguyen, D. V. Duong, D. V. Do, and A. H. Lee. "Prelacteal and Early Formula Feeding Increase Risk of Infant Hospitalisation: A Prospective Cohort Study." *Arch Dis Child* (Sep 15 2019). http://dx.doi.org/10.1136/archdischild-2019-316937.

Phung Thi Hoang Nguyen Signature:

Date: 20/11/2019

By signing below, the co-authors give their permission to include the aforementioned publications in this thesis and endorse that this level of contribution by the candidate indicated above is appropriate.

Andy H. Lee	Signature:	Date: 20/11/2019
Colin W. Binns	Signature:	Date: 20/11/2019
Dat Van Duong	Signature:	Date: 20/11/2019
Dung Van Do	Signature:	Date: 20/11/2019
Cong Luat Nguyen	Signature:	Date: 20/11/2019
Tan Khac Chu	Signature:	Date: 20/11/2019
Anh Vo Van Ha	Signature:	Date: 20/11/2019
Ngoc Minh Pham	Signature:	Date: 20/11/2019

To Whom It May Concern

I, **Tan Khac Chu**, provided advice on the study design and instruments, implemented data collection, and commented on the manuscripts of the following publications. Phung was responsible for all decisions related to the design and implementation of research, collection and analysis of data, drafting of manuscripts, and interpretation of findings.

Nguyen, P. T. H., C. W. Binns, C. L. Nguyen, A. V. V. Ha, T. K. Chu, D. V. Duong, D. V. Do, and A. H. Lee. "Gestational Diabetes Mellitus Reduces Brcastfeeding Duration: A Prospective Cohort Study." *Breastfeed Med* 14, no. 1 (Jan/Feb 2019): 39-45. http://dx.doi.org/10.1089/bfm.2018.0112.

Nguyen, P. T. H., N. M. Pham, K. T. Chu, D. Van Duong, and D. Van Do. "Gestational Diabetes and Breastfeeding Outcomes: A Systematic Review." *Asia Pac J Public Health* (Mar 4 2019): 1010539519833497. http://dx.doi.org/10.1177/1010539519833497.

Nguyen, P. T. H., C. W. Binns, C. L. Nguyen, A. V. Van Ha, K. T. Chu, D. V. Duong, D. V. Do, and A. H. Lee. "Physical Activity During Pregnancy Is Associated with Improved Breastfeeding Outcomes: A Prospective Cohort Study." *Int J Environ Res Public Health* 16, no. 10 (May 16 2019). http://dx.doi.org/10.3390/ijcrph16101740.

Hoang Nguyen, P. T., C. W. Binns, A. Vo Van Ha, C. L. Nguyen, T. Khac Chu, D. V. Duong, D. V. Do, and A. H. Lee. "Caesarean Delivery Associated with Adverse Breastfeeding Practices: A Prospective Cohort Study." *J Obstet Gynaecol* (Sep 4 2019): 1-5. http://dx.doi.org/10.1080/01443615.2019.1647519.

Nguyen, P., C. W. Binns, A. V. V. Ha, T. K. Chu, L. C. Nguyen, D. V. Duong, D. V. Do, and A. H. Lee. "Prelacteal and Early Formula Feeding Increase Risk of Infant Hospitalisation: A Prospective Cohort Study." *Arch Dis Child* (Sep 15 2019). http://dx.doi.org/10.1136/archdischild-2019-316937.

Signature:

Date: 20/11/2019

Tan Khac Chu (Co-author)

Signature:

Date: 20/11/2019

Phung Thi Hoang Nguyen (PhD Candidate)

To Whom It May Concern

I, **Cong Luat Nguyen**, provided advice on the study design and instruments, implemented data collection, and commented on the manuscripts of the following publications. Phung was responsible for all decisions related to the design and implementation of research, collection and analysis of data, drafting of manuscripts, and interpretation of findings.

Nguyen, P. T. H., C. W. Binns, C. L. Nguyen, A. V. V. Ha, T. K. Chu, D. V. Duong, D. V. Do, and A. H. Lee. "Gestational Diabetes Mellitus Reduces Brcastfeeding Duration: A Prospective Cohort Study." *Breastfeed Med* 14, no. 1 (Jan/Feb 2019): 39-45. http://dx.doi.org/10.1089/bfm.2018.0112.

Nguyen, P. T. H., C. W. Binns, C. L. Nguyen, A. V. Van Ha, K. T. Chu, D. V. Duong, D. V. Do, and A. H. Lee. "Physical Activity During Pregnancy Is Associated with Improved Breastfeeding Outcomes: A Prospective Cohort Study." *Int J Environ Res Public Health* 16, no. 10 (May 16 2019). http://dx.doi.org/10.3390/ijcrph16101740.

Hoang Nguyen, P. T., C. W. Binns, A. Vo Van Ha, C. L. Nguyen, T. Khac Chu, D. V. Duong, D. V. Do, and A. H. Lee. "Caesarean Delivery Associated with Adverse Breastfeeding Practices: A Prospective Cohort Study." *J Obstet Gynaecol* (Sep 4 2019): 1-5. http://dx.doi.org/10.1080/01443615.2019.1647519.

Nguyen, P., C. W. Binns, A. V. V. Ha, T. K. Chu, L. C. Nguyen, D. V. Duong, D. V. Do, and A. H. Lee. "Prelacteal and Early Formula Feeding Increase Risk of Infant Hospitalisation: A Prospective Cohort Study." *Arch Dis Child* (Sep 15 2019). http://dx.doi.org/10.1136/archdischild-2019-316937.

Signature:

Date: 20/11/2019

Cong Luat Nguyen (Co-author)

Signature: ____ Date: 20/11/2019

Phung Thi Hoang Nguyen (PhD Candidate)

To Whom It May Concern

I, **Anh Vo Van Ha**, provided advice on the study design and instruments, implemented data collection, and commented on the manuscripts of the following publications. Phung was responsible for all decisions related to the design and implementation of research, collection and analysis of data, drafting of manuscripts, and interpretation of findings.

Nguyen, P. T. H., C. W. Binns, C. L. Nguyen, A. V. V. Ha, T. K. Chu, D. V. Duong, D. V. Do, and A. H. Lee. "Gestational Diabetes Mellitus Reduces Breastfeeding Duration: A Prospective Cohort Study." *Breastfeed Med* 14, no. 1 (Jan/Feb 2019): 39-45. http://dx.doi.org/10.1089/bfm.2018.0112.

Nguyen, P. T. H., C. W. Binns, C. L. Nguyen, A. V. Van Ha, K. T. Chu, D. V. Duong, D. V. Do, and A. H. Lee. "Physical Activity During Pregnancy Is Associated with Improved Breastfeeding Outcomes: A Prospective Cohort Study." *Int J Environ Res Public Health* 16, no. 10 (May 16 2019). http://dx.doi.org/10.3390/ijcrph16101740.

Hoang Nguyen, P. T., C. W. Binns, A. Vo Van Ha, C. L. Nguyen, T. Khac Chu, D. V. Duong, D. V. Do, and A. H. Lee. "Caesarean Delivery Associated with Adverse Breastfeeding Practices: A Prospective Cohort Study." *J Obstet Gynaecol* (Sep 4 2019): 1-5. http://dx.doi.org/10.1080/01443615.2019.1647519.

Nguyen, P., C. W. Binns, A. V. V. Ha, T. K. Chu, L. C. Nguyen, D. V. Duong, D. V. Do, and A. H. Lee. "Prelacteal and Early Formula Feeding Increase Risk of Infant Hospitalisation: A Prospective Cohort Study." *Arch Dis Child* (Sep 15 2019). http://dx.doi.org/10.1136/archdischild-2019-316937.

Signature: _	_ Date: 20/11/2019
Anh Vo Van Ha (Co-author)	

Signature Date: 20/11/2019 Phung Thi Hbang Nguyen (PhD Candidate)

To Whom It May Concern

I, **Ngoc Minh Pham**, provided advice on the study design and instruments, implemented data collection, and commented on the manuscripts of the following publications. Phung was responsible for all decisions related to the design and implementation of research, collection and analysis of data, drafting of manuscripts, and interpretation of findings.

Nguyen, P. T. H., N. M. Pham, K. T. Chu, D. Van Duong, and D. Van Do. "Gestational Diabetes and Breastfeeding Outcomes: A Systematic Review." *Asia Pac J Public Health* (Mar 4 2019): 1010539519833497. http://dx.doi.org/10.1177/1010539519833497.

1 Signature:

Date: 20/11/2019

Ngoc Minh Pham (Co-author)

Signature:

Date: 20/11/2019

Phung Thi Hoang Nguyen (PhD Candidate)

Appendix B: Copyright permissions

SAGE's Author Archiving and Re-Use Guidelines

These guidelines should be followed by authors of Contributions published in a SAGE subscription journal, including authors whose Contributions were published under a previous version of the author guidelines. For a list of exceptions to these guidelines, please see below.

Three versions of the Contribution are referenced in these guidelines:

- Original Submission: the version submitted by the author before peer review
- Accepted Manuscript: version updated to include the author's revisions after peer review, prior to any typesetting for the journal. This
 is often the version accepted by the editor
- Final Published PDF: copy-edited and typeset Publisher's PDF, the same version published on the journal's website

Green Open Access: SAGE's Archiving and Sharing Policy

You may share the Original Submission or Accepted Manuscript at any time and in any format. Your sharing of the Original Submission or Accepted Manuscript may include posting a downloadable copy on any website, saving a copy in any repository or network, sharing a copy through any social media channel, and distributing print or electronic copies.

For information on use of Institutional Repository (IR) copies by authors and IR users, see Posting to an Institutional Repository - Green Open Access.

You may use the Final Published PDF (or Original Submission or Accepted Manuscript, if preferred) in the following ways:

- in relation to your own teaching, provided that any electronic distribution maintains restricted access
- to share on an individual basis with research colleagues, provided that such sharing is not for commercial purposes
 in your dissertation or thesis, including where the dissertation or thesis will be posted in any electronic Institutional Repository or
- database
 in a book authored or edited by you, at any time after the Contribution's publication in the journal.

Provided that:

- Access to the Original Submission and Accepted Manuscript is provided at no charge.
- Any re-use terms for users of websites and repositories (where your Original Submission or Accepted Manuscript are posted) are
 restricted to non-commercial and no derivative uses.
- You may not post the Final Published PDF on any unrestricted website or repository without permission from SAGE.
- You may not republish or translate any version of your Contribution in another journal without prior permission from SAGE.
 The journal as the original publication of your Contribution is appropriately credited by including the full citation information each time
 - your Contribution, or excerpts, are further distributed or re-used:
 After your Contribution has been accepted for publication and until it is assigned a DOI, please include a statement that your
 - Contribution has been accepted for publication in the journal.

 Once full citation information for your Contribution is available, please include this with your posted Contribution, in a format
 - similar to the following: Author(s), Contribution Title, Journal Title (Journal Volume Number and Issue Number) pp. xx-xx. Copyright © [year] (Copyright Holder). DOI: [DOI number].

From: Ballen, Karen <<u>KBallen@liebertpub.com</u>> Sent: Wednesday, March 4, 2020 12:06:17 AM To: Nguyen Thi Hoang Phung <<u>nthphungvtcc@ump.edu.vn</u>> Subject: RE: LiebertPub Website Customer Question

Dear Phung:

Copyright permission is granted for the inclusion of bfm.2018.0112 in your PhD thesis.

Please give proper credit to the journal and to the publisher: Mary Ann Liebert, Inc.

Kind regards,

Karen Ballen

Manager, Reprints, Permissions, and Liebert Open Access

Mary Ann Liebert, Inc.

New Rochelle, NY



PUBLISHING AGREEMENT

This is an agreement under which you, the author, assign copyright in your article to Informa UK Limited registered in England under no. 1072954 trading as Taylor & Francis Group, Registered Office: 5 Howick Place, London, SW1P 1WG (hereinafter Taylor & Francis) to allow us to publish your article, including abstract, tables, figures, data, and supplemental material hosted by us, as the Version of Record (VoR) in the Journal for the full period of copyright throughout the world, in all forms and all media, subject to the Terms & Conditions below.

Article (the "Article") entitled:	Caesarean delivery associated with adverse breastfeeding practices: A prospective cohort study
Article DOI:	10.1080/01443615.2019.1647519
Author(s):	Phung Thi Hoang Nguyen, Colin Binns, Van Anh Ha Vo, Tan Khac Chu, Luat Cong Nguyen, Dat Van Duong, Dung Van Do, Andy H. Lee
To publish in the Journal:	Journal of Obstetrics and Gynaecology
Journal ISSN:	1364-6893

STATEMENT OF ORIGINAL COPYRIGHT OWNERSHIP / CONDITIONS

In consideration of the publication of the Article, you hereby grant with full title guarantee all rights of copyright and related rights in the above specified Article as the Version of Scholarly Record which is intended for publication in all forms and all media (whether known at this time or developed at any time in the future) throughout the world, in all languages, for the full term of copyright, to take effect if and when the Article is accepted for publication in the Journal.

ASSIGNMENT OF PUBLISHING RIGHTS

I hereby assign Taylor & Francis with full title guarantee all rights of copyright and related publishing rights in my article, in all forms and all media (whether known at this time or developed at any time in the future) throughout the world, in all languages, where our rights include but are not limited to the right to translate, create adaptations, extracts, or derivative works and to sub-license such rights, for the full term of copyright (including all renewals and extensions of that term), to take effect if and when the article is accepted for publication. If a statement of government or corporate ownership appears above, that statement modifies this assignment as described.

I confirm that I have read and accept the full Terms & Conditions below including my author warranties, and have read and agree to comply with the Journal's policies on peer review and publishing ethics.

Signed and dated: Phung Thi Hoang Nguyen, 22 July 2019

Taylor & Francis, 22 July 2019

THIS FORM WILL BE RETAINED BY THE PUBLISHER.

ASSIGNMENT OF COPVRIGHT: TERMS & CONDITIONS

DEFINITION

 Your article is defined as comprising (a) your Accepted Manuscript (AM) in its final form; (b) the final, definitive, and citable Version of Record (VoR) including the abstract, text, bibliography, and all accompanying tables, illustrations, data, and media; and (c) any suppleme material hosted by Taylor & Francis. This assignment and these Terms & Conditions constitute the entire agreement and the sole understanding between you and us ("agreement"); no amendment, addendum, or other communication will be taken into account when interpreting your and our rights and obligations under this agreement, unless amended by a written document signed by both of us. ental

TAVLOR &FRANCIS' RESPONSIBILITIES

- If deemed acceptable by the Editors of the Journal, we shall prepare and publish your article in the Journal. We may post your accepted
 manuscript in advance of the formal publication of the VoR. We reserve the right to make such editorial changes as may be necessary to make
- the article suitable for publication, or as we reasonably conside necessary to avoid infininging third-party rights or breaching any laws; and we reserve the right not to proceed with publication for whatever reason. 3. Taylor & Francis will deposit your Accepted Manuscript (AM) to any designated institutional repository including <u>PubMedCentral (PMC)</u> with which Taylor & Francis has an article deposit agreement; see 4 iv (a) below.

RIGHTS RETAINED BY YOU AS AUTHOR

- 4. These rights are personal to you, and your co-authors, and cannot be transferred by you to anyone else. Without prejudice to your rights as author set out below, you undertake that the fully reference-linked Version of Record (VOR) will not be published elsewhere without our prior
 - written consent. You assert and retain the following rights as author(s):
 i. The right to be identified as the author of your article, whenever and wherever the article is published, such rights including moral rights arising under § 77, Copyright, Designs & Patents Act 1988, and, so far as is legally possible, any corresponding rights we may have in any territory of the world.
 - have in any territory of the world. ii: The right to retain patent rights, trademark rights, or rights to any process, product or procedure described in your article. iii: The right to post and maintain at any time the Author's Original Manuscript (AOM; your manuscript in its original and unrefereed form; a 'preprint').
 - iv. The right to post at any time after publication of the VoR your AM (your manuscript in its revised after peer review and accepted for The right to post at any time any time and point allow on the York your personal or departmental website, provided that you do not use the VoR publication form; a 'postprint') as a digital file on your own personal or departmental website, provided that you do not use the VoR published by us, and that you include any amendments or deletions or warnings relating to the article issued or published by us; and with the acknowledgement: 'The Version of Record of this manuscript has been published and is available in <JOURNAL TITLE> <a href="http://www.tandfonline.com/-Article DOD-!
 - a. Please note that embargoes apply with respect to posting the AM to an institutional or subject repository. For further information, please see our list of journals with applicable embargo periods: <u>PDF | Excel</u>. For the avoidance of doubt, you are not permitted to post the final published paper, the VoR published by us, to any site, unless it has been published as Open Average and an exception of the final published paper. Access on our website.
 - If, following publication, you or your funder pay an Article Publishing Charge for <u>retrospective Open Access publication</u>, you may then opt for one of three licenses: <u>CC BY, CC BY-NC</u>, or <u>CC BY-NC-ND</u>; if you do not respond, we shall assign a CC BY b.
 - licence. All rights in the article will revert to you as author. v. The right to share with colleagues copies of the article in its published form as supplied to you by Taylor & Francis as a <u>digital eprint</u> or printed reprint on a non-commercial basis. vi. The right to make printed copies of all or part of the article on a non-commercial basis for use by you for lecture or classroom

 - The right of make provided that such copies or an or part of the article on a hole commentant wass to the or you for the text of classicolin purposes provided that such copies are not offered for sale or distributed in any systematic way, and provided that acknowledgement to prior publication in the Journal is given. The right, if the article has been produced within the scope of your employment, for your employer to use all or part of the article internally within the institution or company on a non-commercial basis provided that acknowledgement to prior publication in the vii.
 - Journal is given Journal is given.
 wiii. The right to include the article in a thesis or dissertation that is not to be published commercially, provided that acknowledgement to prior publication in the Journal is given.
 w. The right to present the article at a meeting or conference and to distribute printed copies of the article to the delegates attending the
 - meeting provided that this is not for commercial purposes and provided that acknowledgement to prior publication in the Journal is
 - given. x. The right to use the article in its published form in whole or in part without revision or modification in personal compilations, or other
 - publications of your own work, provided that acknowledgement to prior publication in the Journal is given. The right to expand your article into book-length form for publication provided that acknowledgement to prior publication in the Journal is made explicit (see below). Where permission is sought to re-use an article in a book chapter or edited collection on a commercial basis a fee will be due, payable by the publisher of the new work. Where you as the author of the article have had the lead xi role in the new work (i.e., you are the author of the new work or the editor of the edited collection), fees will be waived. Acknowledgement to prior publication in the Journal should be made explicit (see below):

Acknowledgement: This <chapter or book> is derived in part from an article published in <JOURNAL TITLE> <date of publication> <copyright Taylor & Francis>, available online: <u>http://www.tandfonline.com</u>/<a the com/

If you wish to use your article in a way that is not permitted by this agreement, please contact permissionrequest@tandf.co.uk

WARRANTIES MADE BY YOU AS AUTHOR

5. You warrant that

i. All persons who have a reasonable claim to authorship are named in the article as co-authors including yourself, and you have not

fabricated or misappropriated anyone's identity, including your own.

- Tabricated or misappropriated anyone's identity, including your own. ii. You have been authorized by all such co-authors to sign this agreement as agent on their behalf, and to agree on their behalf the priority of the assertion of copyright and the order of names in the publication of the article. iii. The article is your original work, apart from any permitted third-party copyright material you include, and does not infringe any intellectual property rights of any other person or entity and cannot be construed as plagiarizing any other published work, including
- we were published work. The article is not currently under submission to, nor is under consideration by, nor has been accepted by any other journal or publication, nor has been previously published by any other journal or publication, nor has been assigned or licensed by you to any it.
- third party.

- third party.
 v. The article contains no content that is abusive, defamatory, libelous, obscene, fraudulent, nor in any way infringes the rights of others, nor is in any other way unlawful or in violation of applicable laws.
 vi. Research reported in the article has been conducted in an ethical and responsible manner, in full compliance with all relevant codes of experimentation and legislation. All articles which report in vivo experiments or clinical trials on humans or animals must include a written statement in the Methods section that such work was conducted with the formal approval of the local human subject or animal care committees, and that clinical trials have been registered as applicable legislation requires.
 vii. Any patient, service user, or participant (or that person's parent or legal guardian) in any research or clinical experiment or study who is described in the article has given written consent to the inclusion of material, text or image, pertaining to themselves, and that they acknowledge that they cannot be identified via the article and that you have anonymized them and that you do not identify them in any way. Where such a person is deceased, you warrant you have obtained the written consent of the deceased person's family or estate. estate
- viii. You have complied with all mandatory laboratory health and safety procedures in the course of conducting any experimental work reported in your article; your article contains all appropriate warnings concerning any specific and particular hazards that may be involved in carrying out experiments or procedures described in the article or involved in instructions, materials, or formulae in the article; your article includes explicitly relevant safety precautions; and cites, if an accepted Standard or Code of Practice is relevant, a reference to the relevant Standard or Code.
- You have acknowledged all sources of research funding, as required by your research funder, and disclosed any financial interest or benefit you have arising from the direct applications of your research. You have obtained the <u>necessary written permission</u> to include material in your article that is owned and held in copyright by a third iX. x
- You have obtained the <u>necessary written permission</u> to include material in your article that is owned and held in copyright by a third party, which shall include but is not limited to any proprietary text, illustration, table, or other material, including data, audio, video, film stills, screenshots, musical notation and any supplemental material.
 You have read and complied with our policy on <u>publishing ethics</u>.
 You have read and complied with the Journal's Instructions for Authors.
 You have read and complied with the Journal's Instructions for Authors.
 You have read and complied with our guide on <u>per review</u>.
 You will keep us and our affiliates indemnified in full against all loss, damages, injury, costs and expenses (including legal and other professional fees and expenses) awarded against or incurred or paid by us as a result of your breach of the warranties given in this arceevent.
- XII
- VIII
- greement.
- xv. You consent to allowing us to use your article for marketing and promotional purposes.

GOVERNING LAW

6. This agreement (and any dispute, proceeding, claim or controversy in relation to it) is subject to English law and the parties hereby submit to the exclusive jurisdiction of the Courts of England and Wales.

MDPI Open Access Information and Policy

All articles published by MDPI are made immediately available worldwide under an open access license. This means:

- everyone has free and unlimited access to the full-text of all articles published in MDPI journals;
- · everyone is free to re-use the published material if proper accreditation/citation of the original publication is given;
- open access publication is supported by the authors' institutes or research funding agencies by payment of a comparatively low Article Processing Charge (APC) for accepted articles.

Permissions

No special permission is required to reuse all or part of article published by MDPI, including figures and tables. For articles published under an open access Creative Common CC BY license, any part of the article may be reused without permission provided that the original article is clearly cited. Reuse of an article does not imply endorsement by the authors or MDPI.

Meaning of Open Access

In accordance with major definitions of open access in scientific literature (namely the Budapest, Berlin, and Bethesda declarations), MDPI defines open access by the following conditions:

- · peer-reviewed literature is freely available without subscription or price barriers,
- literature is immediately released in open access format (no embargo period), and
- published material can be re-used without obtaining permission as long as a correct citation to the original publication is given.

Until 2008, most articles published by MDPI contained the note: "© year by MDPI (http://www.mdpi.org). Reproduction is permitted for noncommercial purposes". During 2008, MDPI journals started to publish articles under the Creative Commons Attribution License and are now using the latest version of the CC BY license, which grants authors the most extensive rights. All articles published by MDPI before and during 2008 should now be considered as having been released under the post-2008 Creative Commons Attribution License.

This means that all articles published in MDPI journals, including data, graphics, and supplements, can be linked from external sources, scanned by search engines, re-used by text mining applications or websites, blogs, etc. free of charge under the sole condition of proper accreditation of the source and original publisher. MDPI believes that open access publishing fosters the exchange of research results amongst scientists from different disciplines, thus facilitating interdisciplinary research. Open access publishing also provides access to research results to researchers worldwide, including those from developing countries, and to an interested general public. Although MDPI publishes all of its journals under the open access model, we believe that open access is an enriching part of the scholarly communication process that can and should co-exist with other forms of communication and publication, such as society-based publishing and conferencing activities.

Important Note: some articles (especially Reviews) may contain figures, tables or text taken from other publications, for which MDPI does not hold the copyright or the right to re-license the published material. Please note that you should inquire with the original copyright holder (usually the original publisher or authors), whether or not this material can be re-used.

3/4/2020

Re: ask for copyright permission

noreply@bmj.com <noreply@bmj.com>

Wed 3/4/2020 10:09 AM **To:** Phung Nguyen <phung.nguyen@postgrad.curtin.edu.au>

Thank you for your email to bmj.permissions@bmj.com.

If you are an author and wish to use your own article in a thesis please note that this is permitted by your author licence and you do not require permission. Please see your author rights here -

https://www.bmj.com/company/productsservices/rights-and-licensing/author-selfarchiving-and-permissions/.

Students wishing to reuse figures and tables in their theses/dissertations may also do so without permission; or if your institution requires proof you can acquire a free licence through RightsLink as below

https://outlook.office.com/mail/inbox/id/AAQkAGF20GUxNGI1IThiN2YINDc57C04Y2M1ITJh7mN/2]YyMWI0MgAQAA10Qny/il hPh61wVshuts0%3D 1/3

3/4/2020

Mail - Phung Nguyen - Outlook

Most permission requests can be dealt with by our online automated permissions system, Rightslink. This can give quotes for licences and allows you to purchase/acquire them quickly online. To do this, go to the article you require on the BMJ website and select "Request Permissions" to the right hand side of the article text (for The BMJ), or in the Footnotes (for BMJ specialist journals). RightsLink customer service team can be contacted by phone, chat or email (https://s100.copyright.com/help/rightslinkhel ppages/Contact_Us.htm).

Please note that if your request can be put through RightsLink you will not receive a response. Requests that do require a response will be dealt with within 7 working days.

nttps://autlook.office.com/mail/inbox/id/AAQkAGE2OGUxNGI1LThiN2YtNDc5ZC04Y2M1LTJhZmNjZjYyMWI0MgAQAA1OQmyfiLhPh61wVshuts0%3D

Best wishes,

BMJ Permissions Team

Typenan C. Dasenne questionnane	Appendix	C:	Baseline	question	naire
---------------------------------	----------	----	----------	----------	-------

 Interview Date:
 /____(DD/MM/YYYY)
 Interviewer Code:

 Hospital code:
 Mother identification number:
 Interviewer Code:

Mother's name:

A. PHYSICAL ACTIVITY

It is very important you tell us about yourself honestly. There are no right or wrong answers. We just want to know about the things you are doing during last month.

During last month, when you are NOT at work, how much time do you usually spend :

A1. Preparing meals (cook, set table, wash dishes) None1 Less than 1/2 hour per day2 1/2 to almost 1 hour per day3 1 to almost 2 hours per day4 2 to almost 3 hours per day5 3 or more hours per day6	A2. Dressing, bathing, feeding children while you are sitting None1 Less than 1/2 hour per day2 1/2 to almost 1 hour per day3 1 to almost 2 hours per day4 2 to almost 3 hours per day5 3 or more hours per day6	A3. Dressing, bathing, feeding children while you are standing None1 Less than 1/2 hour per day2 1/2 to almost 1 hour per day.3 1 to almost 2 hours per day 4 2 to almost 3 hours per day 5 3 or more hours per day6
A4. Playing with children while you are <u>sitting or</u> <u>standing</u> None1 Less than 1/2 hour per day2 1/2 to almost 1 hour per day3 1 to almost 2 hours per day4 2 to almost 3 hours per day5 3 or more hours per day6	A5. Playing with children while you are walking or running None	A6. Carrying children None Less than 1/2 hour per day2 1/2 to almost 1 hour per day.3 1 to almost 2 hours per day 4 2 to almost 3 hours per day 5 3 or more hours per day6
A7. Taking care of an old adult None1 Less than 1/2 hour per day2	A8. Sitting and using a computer or writing, while <u>not</u> at work None1 Less than 1/2 hour per day2	A9. Watching TV or a video None1 Less than 1/2 hour per day2

1/2 to almost 1 hour
per day3
1 to almost 2 hours
per day4
2 to almost 3 hours
per day5
3 or more hours per
day 6

A10. Sitting and reading, talking, or on the phone, while <u>not at</u> work None_____1 Less than 1/2 hour per day____2 1/2 to almost 2 hours per day_____3 2 to almost 4 hours per day_____4 4 to almost 6 hours per day_____5 6 or more hours per day_6

1/2 to almost 1 hour per day......3 1 to almost 2 hours per day.....4 2 to almost 3 hours per day.....5 3 or more hours per day_6

A11. Playing with pets

None_____1 Less than 1/2 hour per day_____2 1/2 to almost 1 hour per day_____3 1 to almost 2 hours per day_____4 2 to almost 3 hours per day_____5 3 or more hours per day__6

A13.	Shopping (for	A14. Heavier cleaning
fo	od, clothes, or other	(vacuum, mop, sweep,
ite	ems)	wash windows)
	None 1	None1
	Less than 1/2 hour	Less than $1/2$ hour
pe	r day 2	per week 2
	1/2 to almost 1 hour	1/2 to almost 1 hour
pe	r day 3	per week 3
	1 to almost 2 hours	1 to almost 2 hours
pe	r day 4	per week 4
	2 to almost 3 hours	2 to almost 3 hours
pe	r day 5	per week 5
	3 or more hours per	3 or more hours per
da	y_6	week6

Going Places...

During last month, how much time do you usually spend :

to go to places (such as to the bus, work,		to go places (such as the bus, work, or	
visiting) <u>Not</u> for fun	<u>Not</u> for fun or exercise	school) <u>Not</u> for fun or	
or exercise	None 1	exercise	
None 1	Less than $1/2$ hour	None 1	
Less than $1/2$	per day 2	Less than 1/2	
hour per day 2	1/2 to almost 1 hour	hour per day 2	
1/2 to almost 1	per day 3	1/2 to almost 1	
hour per day 3	1 to almost 2 hours	hour per day 3	
1 to almost 2	per day 4	1 to almost 2	
hours per day	2 to almost 3 hours	hours per day	
4	per day5	4	

1/2 to almost 2 hour per day 3 2 to almost 4 hours per day4 4 to almost 6 hours per day5 6 or more hours per day.....6

cleaning A12. Light (make beds, laundry, iron, put things away) None 1 Less than 1/2 hour per day 2 1/2 to almost 1 hour per day 3 1 to almost 2 hours per day4 2 to almost 3 hours per day5 3 or more hours per day 6

2 to almost 3 hours per day5 3 or more hours per day......6

A18. Driving or riding in a motorbike or bus None....1

Less than 1/2 hour per day 2 1/2 to almost 1 hour per day 3 1 to almost 2 hours per day 2 to almost 3 hours per day 5 3 or more hours per day......6

For Fun or Exercise...

per day 3

per day 4

per day 5

day_6

1 to almost 2 hours

2 to almost 3 hours

3 or more hours per

During last month, how much time do you usually spend :

A19. Walking <u>slowly</u> for	A20. Walking more	A21. Walking <u>quickly</u>	
fun or exercise	<u>quickly</u> for fun or	<u>up hills</u> for fun or	
None 1	exercise	exercise	
Less than $1/2$ hour	None1	None1	
per week 2	Less than 1/2 hour	Less than $1/2$ hour	
1/2 to almost 1 hour	per week 2	per day 2	
per week 3	1/2 to almost 1 hour	1/2 to almost 1 hour	
1 to almost 2 hours	per week 3	per day 3	
per week 4	1 to almost 2 hours	1 to almost 2 hours	
2 to almost 3 hours	per week 4	per day4	
per week 5	2 to almost 3 hours	2 to almost 3 hours	
3 or more hours per	per week 5	per day5	
week 6	3 or more hours per	3 or more hours per	
	day 6	day_6	
400 I .			
A22. Jogging	A23. Prenatal exercise	8	
None1	class	None1	
Less than $1/2$ hour	None1	Less than 1/2 hour	
per day 2	Less than 1/2 hour	per day 2	
	per day2	1/2 to almost 1 hour	

1/2 to almost 1 hour

1 to almost 2 hours

2 to almost 3 hours

3 or more hours per

per day 3

per day 4

per day 5

3 or more hours per

day_6

2 to almost 3 hours per day5 3 or more hours per day......6

per day 3

per day 4

per day 5

day_6

1 to almost 2 hours

2 to almost 3 hours

3 or more hours per

127

Doing other things for fun or exercise? Please tell us what they are.

day_6

A25.	Dansing	A26.	A27.	
A25.	Dancing	Name of Activity	Name of Activity	

None1	None1	None1	
Less than 1/2 hour	Less than 1/2 hour	Less than 1/2 hour	
per day 2	per day2	per day2	
1/2 to almost 1 hour	1/2 to almost 1 hour	1/2 to almost 1 hour	
per day3	per day3	per day3	
1 to almost 2 hours	1 to almost 2 hours	1 to almost 2 hours	
per day4	per day 4	per day 4	
2 to almost 3 hours	2 to almost 3 hours	2 to almost 3 hours	
per day5	per day5	per day5	
3 or more hours per	3 or more hours per	3 or more hours per	
day_6	day_6	day_6	

Please fill out the next section if you work for wages, as a volunteer, or if you are a student. If you are a homemaker, out of work, or unable to work, you do not need to complete this last section.

At work.....

During last months, how much time do you usually spend:

A28. Sitting at working or in class None1 Less than 1/2 hour per day2 1/2 to almost 2 hours per day3 2 to almost 4 hours per day4 4 to almost 6 hours per day5 6 or more hours per day6	A29. Standing or slowly walking at work while carrying things (heavier than a 1 gallon milk jug) None1 Less than 1/2 hour per day.2 1/2 to almost 2 hours per day3 2 to almost 4 hours per day.4 4 to almost 6 hours per day.5 6 or more hours per day 6	A30. Standing or <u>slowly</u> walking at work <u>not</u> carrying anything None1 Less than 1/2 hour per day 2 1/2 to almost 2 hours per day 3 2 to almost 4 hours per day 4 4 to almost 6 hours per day 5 6 or more hours per day6
A31. Walking <u>quickly</u> at work while <u>carrying</u> things (heavier than a 1 gallon milk jug) None1 Less than 1/2 hour per day2 1/2 to almost 2 hours per day3 2 to almost 4 hours per day4 4 to almost 6 hours per day5 6 or more hours per day6	A32. Walking <u>quickly</u> at work <u>not</u> carrying anything None1 Less than 1/2 hour per day 2 1/2 to almost 2 hours per day3 2 to almost 4 hours per day 4 4 to almost 6 hours per day 5 6 or more hours per day 6	

B1.	Before you became pregnant, did you smoke?	0 [] No <i>GO TO C3</i> 1 [] Yes	
B2.	On average, how many of the following tobacco products did you smoke per day before pregnancy ?	Manufactured cigarettes? Hand-roll cigarettes? Pipes full of tobacco? Cigars, cheroots or cigarillos? Number of water pipe sections? Any others? Specify	per day per day per day per day per day per day per day
B3.	While you are pregnant, do you smoke?	0 [] No <i>GO TO C5</i> 1 [] Yes	
B4.	On average, how many of the following tobacco products do you smoke per day during pregnancy ?	Manufactured cigarettes? Hand-roll cigarettes? Pipes full of tobacco? Cigars, cheroots or cigarillos? Number of water pipe sections? Any others? Specify	per day per day per day per day per day per day per day
В5.	Did your relatives/people living with you smoke at home before you were pregnant?	0[]No 1[]Yes	
B6.	Are your relatives/people living with you smoking at home while you are pregnant?	0 [] No 1 [] Yes	

B. EXPOSURE TO CIGARETTE SMOKING

C. DEMOGRAPHIC INFORMATION

	Address	
C	Number: ; Street	: commune:
	District:	; Province:
C	Contact numbers (home phone/mobile)	You
C	Date of Birth	/ (dd/mm/yyyy)
C	Marital status	 0 [] Never married 1 [] Married/de facto 2 [] Widowers/divorced/separated
C	Parity	
C	Occupation (before pregnancy)	0 [] Farmer 1 [] Labour/Manual worker 2 [] Office clerk 3 [] Teacher 4 [] Housewife 5 [] Other:
C	What is the highest level of education you have completed?	 0 [] No formal education 1 [] Primary school 2 [] Secondary school 3 [] High school 4 [] College/vocational school/University

D. ANTHROPOMETRIC MEASUREMENTS

D1.	Height	·	cm
D2.	Weight at first antenatal visit (weeks gestation) [Check medical record]		kg

THANK YOU VERY MUCH FOR YOUR PARTICIPATION!

Appendix D: Discharge Questionnaire
Interview Date:/(DD/MM/YYYY) Interviewer Code:
Hospital code: Mother identification numbe
Mother's name:
Please inspect the medical record for information in this section
Baby's Date of Birth:/ (DD/MM/YYYY)
Baby's gender: Male1 Female2
Baby's birthweight: gram
Gestation:weeksdays
Weight at last examination (delivery day): kilogram
Delivery method: Vaginal delivery without forceps or suction1
Vaginal delivery with forceps or suction 2
Caesarean section3
Did the baby stay at intensive care unit?
No0
Yes1 (days)
Did the baby have any health problems while at hospital?
No0 Yes1 (Health problems:))
Did the mother have any health problems during this pregnancy?
No
Yes1
(Complications:)
Did the mother have any complications during delivery?
No0
Yes1
(Complications:)

A. BREASTFEEDING INFORMATION

1. How are you feeding your baby?	
Breastfeeding only GO TO QA6	1
Breastfeeding + (sugar) water	2
Mainly breastfeeding but "topping up" with bottle feeding (formula).	3
Mainly bottle feeding (formula) but also breastfeeding	4
Bottle feeding infant formula or milk	5
Other (please specify)	

A2. If you are giving your baby any bottle feeds, ho yesterday (24 hours)?	ow many bottles did your baby have
Infant formula (write the brand name)	bottles (use 00 if none) brand
Other milk (write the brand name)	bottles (use 00 if none) brand
Glucose water	_bottles (use 00 if none)
Others (please specify)	bottles
No GO TO QA5 Yes	
A4. Why did you change to bottle feeding? (unpron	npted)
Baby refuses breast	
Trouble attaching the baby to the breast	2
Breastfeeding is painful	
Inverted nipple	
Not enough breastmilk	
Other (please specify)	

A5. If you decided to bottle feed your baby from the start, what were the reasons for this choice? (**You can have more than one answer**)

		NO0	YES1
1.	Formula is better for the baby		
2.	Bottle feeding is easier		
3.	I don't like breastfeeding		
4.	I will go back to work soon after the birth		
5.	Breastfeeding will make my breasts sag		
6.	The baby's father prefers bottle feeding		
7.	Formula is just as good as breastmilk		
8.	The baby's father can help with bottle-feeding		
9.	I want to know how much milk my baby has at each		
	feed		
10.	My mother or mother-in-law suggested bottle feeding		
11.	Friend or relative suggested bottle feeding		
12.	Health worker (e.g. doctor, nurse) suggested bottle		
	feeding		
13.	Other (please specify)	·	

A6. When did you first decide how you were going to feed your new baby?

Before I became pregnant	1	
Early in my pregnancy (< 20weeks gestation)	2	
Late in my pregnancy (≥ 20weeks gestation)	3	
During labour	4	
After my baby was born	5	

A7. Who helped you decide whether you would bottle feed or breastfeed? (**You can have more than one answer**)

	NO0	YES1
1. No one		
2. The baby's father		
3. My mother/mother-in-law		
4. Other relatives		
5. Friends		
6. My doctor		
7. Other health professionals e.g., nurse		
8. Midwife		
9. Other (please specify)		

A8. How often are you feeding your baby?

On demand i.e. whenever baby wants to be fed (e.g. cries out in hunger).	1	
By the clock – about every 2 hours	2	
By the clock – about every 3 hours	3	
By the clock – about every 4 hours	4	
Other (please specify)		

A9. About how long does your baby spend at the breast for a feed?

Baby is bottle feeding	_1	
Less than 15 minutes	2	
15 minutes to half an hour	_3	
Half an hour to an hour	_4	
Over an hour	_5	
Other (please specify)	_	

- **A10.** About how many times per day do you feed your baby? (in a 24 hour period)? times
- **A11.** Have you been encouraged by hospital staff to 'demand feed'? ('demand feeding' is feeding whenever the baby wants to feed)?

No	1	
Yes	2	L

A12. In general, do you think you have had enough help and information about feeding your baby from hospital staff?

Yes	1	
No	2	
Do not want to comment	3	

A13. Since you have been in hospital, have you received any of the following from hospital staff? (You may have more than one answer)

	NO0	YES1
1. Pamphlets on breastfeeding baby		
2. Lectures or classes on breastfeeding baby		

3.	Demonstrations on how to breastfeed baby	
4.	Video (TV) or slides show on how to breastfeed baby	
5.	Individual consultation or discussion with any of the	
	staff about breastfeeding baby	
6.	Samples of infant formula	
7.	Booklets or other information about infant formula	
8.	None of the above	
9.	Other (please specify)	

A14.	Does the baby's father have any preference for how you will feed your baby?
	Yes, he prefers bottle feeding1
	Yes, he prefers breastfeeding2
	He doesn't mind how I feed my baby3
	Never really discussed the matter with him4
A15.	Does your mother have any preference for how you will feed your baby?
	Yes, she prefers bottle feeding1
	Yes, she prefers breastfeeding2
	She doesn't mind how I feed my baby3
	Never really discussed the matter with her4
A16.	Did your mother breastfeed any of her children?
	No1
	Yes2
	Don't know3
A17.	How have your friends fed their babies?
	Most of them bottle fed1
	Most of them breastfed2
	Some breastfed and some bottle fed3
	Friends don't have babies4
	Don't know how they fed their babies5
A18.	What was your baby's first feed?
	Formula1
	Breastmilk (or colostrum) 2
	Cow's milk3
	Glucose water4
	Plain water5
	Other (please specify)
A19.	Did any member of the hospital staff encourage you to put your baby to the breast
rig	ht after the birth?
_	No GO TO QA211
	Yes2

A20. Who encouraged you to put your baby to the breast right after the birth? (You can have more than one answer)

		NO0	YES1
1.	Doctor		
2.	Midwife		
3.	Nurse		
4.	Other (please specify)		

A21. Since delivery of the baby, did any relatives and/or friends visit you and give you some sugar and formula as a gift?

No	1	
Yes, sugar	2	
Yes, milk	3	
Yes, formula	4	

A22. Is this the first child you have given birth to?

No	1
Yes GO TO QA24	

A23. If not, please write how many weeks or months each child was breastfed, or please write bottle fed if bottle fed from birth.

Child

Weeks/months of breastfeeding

 A24. When do you plan to first give your baby solids?
 1

 Before 2 months
 1

 Between 2 and 3 months
 2

 Between 4 and 6 months
 3

 Between 7 and 9 months
 4

 Between 10 and 12 months
 5

 Over 12 months
 6

 When baby is ready
 7

 I don't know
 8

 Other (please specify)
 8

A25. When you leave the hospital, who will you contact if you have problems with feeding your infant? (**You can have more than one answer**)

		NO0	YES1
1.	Doctors at district/provincial hospitals		
2.	Health workers at Commune Health Centre		
3.	Village health workers		
4.	Women Union activists		
5.	Mother/mother-in-laws		
6.	Other close relatives		
7.	Friends		

8.	Neighbours	
9.	Other (please specify)	

A26. Have any of the following people supported or encouraged you with breastfeeding? (You can have more than one answer)

		NO0	YES1
1.	Your friends		
2.	The baby's father		
3.	Other members of your family		
4.	Your clinic sister		
5.	Your doctor		
6.	Nursing Mother's Association		
7.	Your mother		
8.	Your mother-in-law		
9.	Other (please specify)		

The following questions are for mothers who are breastfeeding. If the woman is not breastfeeding at all, please go to Section B.

A27.	How long after birth was it before you put your new baby to the breast?		
	Immediately after birth, cord still attached	1	
	Within 15 minutes	2	
	Between 15 and 30 minutes		
	Between 30 minutes and 1 hour	4	
	Within a few hours		
	The next day		
	Baby was given a bottle instead	7	
	Other (please specify)		
A28.	How long was it before your milk came in?		
	Within one day of the birth	1	
	The second day after the birth		
	The third day after the birth		
	Still waiting for milk to come in	4	
	Other (please specify)		
		1	
A29.	Did any staff member check how your baby's mouth was attached to yo	ur b	reast
wł	nen you first started feeding?		
	No		
	Yes		
	Didn't need to be checked	3	
A30.	Did any staff member teach you how to position and attach your baby to) the	breast?
	No	1	
	Yes	2	
	I didn't need to be taught	3	

431.	Why did you decide to breastfeed? (You can have more that	n one answ	er)	
		NO0	Y	ES1
1	. The baby's father wanted me to breastfeed			
2	Breastmilk is better for the baby			
3	Breastfeeding is the right thing to do			
4	Breastfeeding is cheaper			
5	Breastfed babies are more intelligent			
6	Breastfeeding helps me lose weight			
7	Breastfeeding is fashionable			
8	<u> </u>			
9	-			
	0. Breastfeeding helps prevent allergies			
	1. Breastfeeding is more convenient			
	2. Other (please specify)		<u> </u>	
.32. .33. No Ye	At what age do you plan to stop breastfeeding your baby? Before the baby is 6 weeks old		2 3 4 5 6 7 1	
	ave already started my baby on formula GO TO QA35			
.34.	At what age do you plan to start giving your baby formula fe Before baby is 6 weeks old		_2 _3 _4 _5 _6 _7	
.35. ca	Have you experienced any of the following since you started n have more than one answer)	breastfeedi	ng? ((You
		NO0	Y	YES1
1	Inverted nipples			

A31.	Why did you decid	e to breastfeed?	(You can have more than one a	answer)

5.	Takes a long time before milk starts flowing at start of feed	
6.	Baby too tired to feed	
7.	Difficulty expressing milk	
8.	Baby not gaining enough weight	
9.	Baby has problems sucking	
10.	Breast engorged (too full)	
11.	Baby doesn't wake up for feeds	
12.	Not enough milk or colostrum for baby	
13.	Feeling that I'm not doing very well at breastfeeding	
14.	Trouble positioning and/or attaching the baby to the breast	
15.	Other (please specify)	

THANK YOU VERY MUCH FOR YOUR PARTICIPATION!

Contact numbers (home phone/mobile)	You Your husband Your mother Your mother-in-law
---	--

Appendix E: Foll	lowing-up	Quest	ionnai	re
(1, 3, 6, 12 1	nonths pos	stparti	ım)	
Interview Date: //	_/(DD/MM/	YYYY) Inte	rviewer Code	e:
Health institution code:	Mother ide	ntification		
Mother's name:	Bab	y's Date of	Birth:	_/
/				
A. BREASTFEEDING INFO	ΦΜΑΤΙΟΝ			
A1. In the last interview, the feeding me		nterviewer fi	lls this questio	n)
)
Breastfeeding + (sugar) water				
Breastfeeding + juice				
Mainly breastfeeding but "topp				
Mainly bottle feeding (formula	U	• •		
Bottle feeding infant formula o				
Other (please specify)				
A2. How are you feeding your baby now				
Breastfeeding only				
Breastfeeding + (sugar) water2				
Breastfeeding + juice3				
Mainly breastfeeding but "topping up" with bottle feeding (formula) 4				
Mainly bottle feeding (formula				
Bottle feeding infant formula o				
Other (please specify)				
A3. Is the way the mother feed the baby	the same as that in last	intomiour		
			1	
No Yes GO TO QA5			•	
a. If you have changed the fee	ding method why?		[_]	
b. How old was the baby when	• • • —	months	weeks	
c. What is/are the change(s)?				
		NO0	YES1	
	1. Started solids			
	2. Started formula			
	3. Started other milk			
	4. Others:		<u> </u>	
			1	
A4. Did anyone help you decide to chan	ge in feeding practices?	If yes, who?		
		NO1	YES1]
1. No one, I decided myself				1
2. Yes, the baby's father				1
3. Yes, my mother/mother-in-law	т			1

4. Yes, other relatives

5. Yes, friends

6.	Yes, commune Health workers	
7.	Yes, hospital staff	
8.	Yes, private health workers	
9.	Yes, others:	

A5. Are you feeding by the clock or by demand?

Demand	_1	
Clock - ~ 2 hours	2	
Clock - ~ 3 hours	3	
Clock - ~ 4 hours	4	
Other (please specify)	_	

- A7. How many times per day on average do you feed your baby between the hours of 10.pm and 6.00 am? [If given range, average to one decimal place (0 or 5)] ______times

A8. What is the average length of each feeding episode?

< 15 minutes	1	
\geq 15 and but < 30 minutes	2	
\geq 30 minutes but < 1 hour	3	
≥ 1 hour	4	

A9. After you stop feeding, what is the average length of time before the baby wants another feed?

< 30 minutes	1	
\geq 30 minutes but < 1 hour	2	
\geq 1 hour but < 2 hours	3	
\geq 2 hours but < 3 hours	4	
\geq 3 hours but < 4 hours	5	
\geq 4 hours	6	

A10. Has your baby used any of the following since last interview?

		NO1	YES1
1.	Pacifier		
2.	Bottle		
3.	Feeding spoon		
4.	None of the above		

The following questions are for mothers who are breastfeeding. If the woman is not breastfeeding at all, please go to Section B.

A11. What difficulties have you experienced since I spoke to you last time? (unprompted,

but probe for more than one answer)

	NO0	YES1
Problems with breasts		
1. Cracked or sore nipples		

2. Breast engorged (too full)	
3. Inverted nipples	
4. Breastfeeding is painful	
Problems with baby feeding	
5. Baby not gaining enough weight	
6. Baby has difficulties sucking	
7. Baby gets too much milk or too fast	
8. Poor 'let-down'	
9. Baby refuses to breastfeed	
10. Baby too tired to feed i.e. falls asleep at breast	
11. Feeling that I'm not doing very well at breastfeeding	3
12. Not enough milk for baby	
13. Other breastfeeding problems (please specify)	

- A12. Have you experienced a painful, red and swollen area on breasts since last interview? No GO TO QA17______1 Yes _____2
- A13. Have you had the following symptoms that **last at least 24 hours** while you were experiencing a painful, red, swollen area on breasts? (You can have more than one answer)

		NO0	YES1
1.	An elevated temperature (either estimated or measured		
	as being \geq 38°C)		
2.	Body aches		
3.	Headaches		
4.	Chills		
5.	None of the above		

A14. Were you diagnosed with mastitis from a doctor while you were experiencing a painful, red, swollen area on breasts?

No	GO TO QA17	1	
Yes		2	

A15. Have you received any advice from a health professional for mastitis management when diagnosed with mastitis?

No	GO TO QA17	1	
Yes		2	

A16. What advice did you receive from a health professional for the management of mastitis? (You can have more than one answer)

		NO0	YES1
1.	Feed frequently from the affected breast		
2.	Feed the affected breast first, then the other breast		
3.	Express milk between feeds or when infant not		
	interested in feeding		
4.	Do NOT stop breastfeeding		
5.	Discontinue feeding from the affected breast		

	6.	Stop breastfeeding		
	7.		I	1
	I			
A17	•	Have you worn a tight bra since last inter	rview?	
		Yes, occasionally / less often than week		
		Yes, at least weekly (not daily)		3
		Yes, daily		
A18	•	Have you felt tired or stressed since last		2
		Never1	Seldom	
		Sometimes <u>3</u>	Often	4
A19	•	Do you empty the breast regularly? (i.e.	by feeding the baby or expressin	g the milk)
		No1		
		Sometimes 3		
				·
A20	•	Since last interview, what methods have		
		No, I do not express my milk1	Hand express	2
		Manual pump3	Electric pump	4
A21		How many times, on average, do you bro	eastfeed your baby or express vo	ur milk between
	the	hours of 10.00 pm and 6.00 am?	times	
	the			
			times	
	B.	hours of 10.00 pm and 6.00 am?	times	
	B. Ifs	hours of 10.00 pm and 6.00 am? TERMINATION OF BREASTFH still breastfeeding or stopped breastfeed	times	
this	B. If s	hours of 10.00 pm and 6.00 am? TERMINATION OF BREASTFH still breastfeeding or stopped breastfeed	times EEDING ONLY ding before last interview, no n	eed to complete
this	B. If s	hours of 10.00 pm and 6.00 am? TERMINATION OF BREASTFH still breastfeeding or stopped breastfeed	times EEDING ONLY ding before last interview, no n	eed to complete
this B1.	B. If s sec Hov	hours of 10.00 pm and 6.00 am? TERMINATION OF BREASTFH still breastfeeding or stopped breastfeed ition w old was your baby when you stopped br	times EEDING ONLY ding before last interview, no n	eed to complete
this B1.	B. If s sec Hov	hours of 10.00 pm and 6.00 am? TERMINATION OF BREASTFH still breastfeeding or stopped breastfeed	times EEDING ONLY ding before last interview, no n	eed to complete
this B1. B2.	B. If s sect How Why	hours of 10.00 pm and 6.00 am? TERMINATION OF BREASTFH still breastfeeding or stopped breastfeed stion w old was your baby when you stopped br hy did you decide to stop breastfeeding?	times EEDING ONLY ding before last interview, no n reastfeeding?months	eed to complete
this B1. B2. B3.	B. If s sec How Wh	hours of 10.00 pm and 6.00 am? TERMINATION OF BREASTFI still breastfeeding or stopped breastfeed ition w old was your baby when you stopped br ay did you decide to stop breastfeeding? I anyone advise you to stop breastfeeding?	times EEDING ONLY ding before last interview, no n reastfeeding?months?	eed to complete weeks
this B1. B2. B3.	B. If s sec How Wh	hours of 10.00 pm and 6.00 am? TERMINATION OF BREASTFI still breastfeeding or stopped breastfeed ition w old was your baby when you stopped br ay did you decide to stop breastfeeding? I anyone advise you to stop breastfeeding?	times EEDING ONLY ding before last interview, no n reastfeeding?months	eed to complete weeks
this B1. B2. B3.	B. If s sec How Wh Did	hours of 10.00 pm and 6.00 am? TERMINATION OF BREASTFH still breastfeeding or stopped breastfeed w old was your baby when you stopped br by did you decide to stop breastfeeding? anyone advise you to stop breastfeeding? O Yes	times EEDING ONLY ding before last interview, no n reastfeeding?months?1 (Who?	eed to completeweeks
this B1. B2. B3.	B. If s sec How Wh Did	hours of 10.00 pm and 6.00 am? TERMINATION OF BREASTFI still breastfeeding or stopped breastfeed ition w old was your baby when you stopped br ay did you decide to stop breastfeeding? I anyone advise you to stop breastfeeding?	times EEDING ONLY ding before last interview, no n reastfeeding?months?1 (Who?	eed to completeweeks
this B1. B2. B3. B4.	B. If s sec How Wh Did No Did	hours of 10.00 pm and 6.00 am? TERMINATION OF BREASTFH still breastfeeding or stopped breastfeed tion w old was your baby when you stopped be hy did you decide to stop breastfeeding? anyone advise you to stop breastfeeding? anyone advise you to stop breastfeeding? you plan to stop breastfeeding when you	times EEDING ONLY ding before last interview, no n reastfeeding?months?1 (Who?	eed to completeweeks)1
this B1. B2. B3. B4. B5.	B. If sect How Why Did No Did Wer	hours of 10.00 pm and 6.00 am? TERMINATION OF BREASTFI still breastfeeding or stopped breastfeed rtion w old was your baby when you stopped br by did you decide to stop breastfeeding? d anyone advise you to stop breastfeeding? d anyone advise you to stop breastfeeding? d you plan to stop breastfeeding when you re you disappointed for not breastfeeding	times EEDING ONLY ding before last interview, no n reastfeeding?months?1 (Who? did? No0 Yes for longer? No0 Yes	eed to complete
this B1. B2. B3. B4. B5.	B. If sect How Why Did No Did Wer	hours of 10.00 pm and 6.00 am? TERMINATION OF BREASTFI still breastfeeding or stopped breastfeed rtion w old was your baby when you stopped br by did you decide to stop breastfeeding? d anyone advise you to stop breastfeeding? d anyone advise you to stop breastfeeding? d you plan to stop breastfeeding when you re you disappointed for not breastfeeding	times EEDING ONLY ding before last interview, no n reastfeeding?months?1 (Who? did? No0 Yes for longer? No0 Yes	eed to complete
this B1. B2. B3. B4. B5.	B. If sect How Why Did No Did Wer	hours of 10.00 pm and 6.00 am? TERMINATION OF BREASTFH still breastfeeding or stopped breastfeed tion w old was your baby when you stopped be hy did you decide to stop breastfeeding? anyone advise you to stop breastfeeding? anyone advise you to stop breastfeeding? you plan to stop breastfeeding when you	times EEDING ONLY ding before last interview, no n reastfeeding?months?1 (Who? did? No0 Yes for longer? No0 Yes	eed to complete
this B1. B2. B3. B4. B5. B6.	B. If s sect How Wh Did Did Did Wer Do	hours of 10.00 pm and 6.00 am? TERMINATION OF BREASTFI still breastfeeding or stopped breastfeed rtion w old was your baby when you stopped br by did you decide to stop breastfeeding? d anyone advise you to stop breastfeeding? d anyone advise you to stop breastfeeding? d you plan to stop breastfeeding when you re you disappointed for not breastfeeding	times EEDING ONLY ding before last interview, no n reastfeeding? months reastfeeding? months ? no 1 (Who?	eed to complete
 this B1. B2. B3. B4. B5. B6. B7. 	B. If s sect How Wh Did No Did Wer Do Hay	hours of 10.00 pm and 6.00 am? TERMINATION OF BREASTFH still breastfeeding or stopped breastfeed retion w old was your baby when you stopped br anyone advise you to stop breastfeeding? anyone advise you to stop breastfeeding? anyone advise you to stop breastfeeding? you plan to stop breastfeeding when you re you disappointed for not breastfeeding you feel guilty for not breastfeeding for la	times EEDING ONLY ding before last interview, no normalized in the stress of th	eed to complete
 this B1. B2. B3. B4. B5. B6. B7. 	B. If s sect How Wh Did No Did Wei Do Hav	hours of 10.00 pm and 6.00 am? TERMINATION OF BREASTFH still breastfeeding or stopped breastfeed tion w old was your baby when you stopped bundle by did you decide to stop breastfeeding? anyone advise you to stop breastfeeding? anyone advise you to stop breastfeeding? you plan to stop breastfeeding when you re you disappointed for not breastfeeding you feel guilty for not breastfeeding for le we other people made you feel guilty for not <u>0</u> Yes0 <u>0</u> Yes0 <u>1</u> Yes0	times EEDING ONLY ding before last interview, no normalized in the structure of the stru	eed to complete
 this B1. B2. B3. B4. B5. B6. B7. B8. 	B. If s sect How Wh Did No Did Wer Do Haw No Wor	hours of 10.00 pm and 6.00 am? TERMINATION OF BREASTFH still breastfeeding or stopped breastfeed work of was your baby when you stopped breastfeeding? work of was your baby when you stopped breastfeeding? anyone advise you to stop breastfeeding? anyone advise you to stop breastfeeding? you plan to stop breastfeeding when you re you disappointed for not breastfeeding you feel guilty for not breastfeeding for breastfeeding for here we other people made you feel guilty for not you breastfeed another child if you has the people wastfeed another child if you has the people wastfeed was the people wastfeed another child if you has the people wastfeed was the people	times EEDING ONLY ding before last interview, no normalized in the structure of the stru	eed to completeweeks
 this B1. B2. B3. B4. B5. B6. B7. B8. 	B. If s sect How Wh Did No Did Wer Do Haw No Wor	hours of 10.00 pm and 6.00 am? TERMINATION OF BREASTFH still breastfeeding or stopped breastfeed tion w old was your baby when you stopped bundle by did you decide to stop breastfeeding? anyone advise you to stop breastfeeding? anyone advise you to stop breastfeeding? you plan to stop breastfeeding when you re you disappointed for not breastfeeding you feel guilty for not breastfeeding for le we other people made you feel guilty for n <u>0</u> Yes0 Yes	times EEDING ONLY ding before last interview, no normalized in the structure of the stru	eed to completeweeks

C. HEALTH OF INFANT

C1. Has your baby experienced any hospital admission since I spoke to you last time?

		0 г	
 	 	1	
		1	

C2. Has your baby experienced any health problem since I spoke to you last time, what is/are the health problem(s)?

		NO0	YES1
1.	Lower respiratory tract infection		
2.	Diarrhoea		
3.	Other infant health problems		

Lower respiratory tract infection: at least one specific lower respiratory tract sign (fast or difficulty breathing, chest wall indrawing) and/or abnormal auscultatory findings (crackles/crepitations or bronchial breath sounds)

Diarrhoea: the passage of 3 or more loose or liquid stools per day, or more frequently than is normal for the individual

C3. Did you take your baby to see any health professionals regarding this problem?

No	GO TO QC7	0	
Yes		1	

C4. If YES, who did you take your baby to?

	NO0	YES1
1. General practitioner in community health centre		
2. Doctor in hospital		
3. Private practitioner		
4. Other (Please specify)		

- C5. Total number of visits to health professionals since last interview? Times
- C6. Total days of hospitalisation since last interview?
- C7. How do you feel about your baby's weight change since last interview?

A little concerned 2
Very concerned3
Don't know4

THANK YOU VERY MUCH FOR YOUR PARTICIPATION!

	You Your husband Your mother Your mother-in-law
--	--

Appendix F: Ethic Approval 1

MEMORANDUM

Curtin University

To:	Prof Andy H Lee Public Health	5.71A03 3070A-3	of Research and Development arch Ethics Office
CC: From	Professor Peter O'Leary, Chair HREC	TELEPHONE FACSIMILE	9266 2784 9266 3793
Subject	Ethics approval Approval number: HR32/2015	EMAIL hr	ec@curfin.edu.au
Date	16-Feb-15		

Thank you for your application submitted to the Human Research Ethics Office for the project: 4873

Maternal lifestyle and nutritional status in relation to pregnancy and child health outcomes: A multi-centre prospective cohort study in Vietnam.

Your application was reviewed by Human Research Ethics Committee at Curtin University at their meeting on the 9/12/2014

Thankyou for providing the additional information requested by the Human Research Ethics Committee. The information you provided was satisfactory and your proposal is now approved.

Please note the following conditions of approval:

- 1. Approval is granted for a period of four years from 17-Feb-15 to 17-Feb-19
- 2. Research must be conducted as stated in the approved protocol.
- 3. Any amendments to the approved protocol must be approved by the Ethics Office.

An annual progress report must be submitted to the Ethics Office annually, on the anniversary of approval.

5. All adverse events must be reported to the Ethics Office.

- 6. A completion report must be submitted to the Ethics Office on completion of the project.
- 7. Data must be stored in accordance with WAUSDA and Curtin University policy.

The Ethics Office may conduct a randomly identified audit of a proportion of research projects approved by the HREC.

Should you have any queries about the consideration of your project please contact the Ethics Support Officer for your faculty, or the Ethics Office at hrec@curtin.edu.au or on 9266 2784. All human research ethics forms and guidelines are available on the ethics website.

Yours sind		
Professor	, one o courj	0

Appendix G: Ethic Approval 2

MINISTRY OF HEALTH HAIPHONG UNIVERSITY OF MEDICINE AND PHARMACY

SOCIALIST REPUBLIC OF VIETNAM Independence-Freedom-Happiness

No: 05/HPUMPRB Issue: Approval of HPUMPRB

CERTIFICATE OF APPROVAL

Basing on the Decision No. 580A/QD-YHP on June 22nd 2012 by The Rector of Haiphong Medical University on the foundation of the HPMU Review Board and secretariat for reviewing the ethical issues in Bio-medical researches;

Basing on the Decision No. 2153/2013/QĐ-TTg on November 11th 2013 by Prime Minister on rename of Haiphong Medical University to Haiphong University of Medicine and Pharmacy.

Basing on the Agreed Minutes (enclosured) of the Haiphong University of Medicine and Pharmacy Review Board (HPUMPRB) and the ratification and assessment committee on August 20th 2015.

HAIPHONG UNIVERSITY OF MEDICINE AND PHARMACY REVIEW BOARD (HPMURB) IN BIO-MEDICAL RESEARCH

approves the ethical issues of the following research proposal:

- Research title: Maternal lifestyle and nutritional status in relation to pregancy and child health outcomes: A multi-centre prospective cohort study in Viet Nam

 Principal Investigators: 	Prof. AnDy Lee Chu Khac Tan, MD Nguyen Cong Luat, MD Nguyen Hoang Phung, MD Ha Vo Van Anh, MD
- Research Institution:	Curtin University, Australiaa
- Site for research:	Vietnam
- Research Period: Da	From August 2015 to December 2017 ate of approval: August 25 th , 2015
IRB Chair Haiphong University of Medicine and Pharmacy	Rector Hainbang University

Assoc.Prof. Tran Quang Phuc, M.D, PhD

Prof. Pham Van Thuc, M.D, PhD

Appendix H: Information Letter

School of Public Health GPO Box U 1987 Perth, WA 6845, Australia

Project title:

Infant Feeding Practices and Maternal Factors in Vietnam: A Prospective Cohort Study

A PhD student from the School of Public Health at Curtin University is conducting research into maternal and child health in Vietnam. The purpose of this study is to investigate infant feeding practices, and maternal factors affecting breastfeeding duration.

In this project, we interview pregnant women of last trimester gestation. We are interested to find out your lifestyle such as cigarette smoking and physical activity during pregnancy. We will also ask you several questions regarding your health status and demographic details. The initial interview will take about 30 minutes to complete. We would like to measure your weight, height to check your health status. We will collect your blood samples to examine your gestational diabetes status. We will also check your medical records to collect additional information about your health during pregnancy and after childbirth.

After your delivery, an assistant researcher will contact you to ask you some further questions about your health and your baby's health, as well as feeding methods used before hospital discharge. The weight and length of your infant will be measured at discharge from hospital. Similar follow up interviews will be conducted at 1 month, 3 months, 6 months, and 12 months after delivery.

Your participation in this research is completely voluntary. You can refuse any specific question that you are uncertain or find it difficult to answer. During the initial or follow up interviews, if you decide to withdraw from the study, please feel free to do so because there will be no negative consequences.

After you have signed the enclosed consent form, we will assume that you have agreed to participate, and you allow us to use your data in this research project. The information you provided will be kept strictly confidential, and your identity will remain anonymous. Only aggregated and de-identified data from all participants will be analysed and reported.

Please be assured that the information you provided will only be accessed by the chief investigators of this project, and not anyone else. In particular, it will not be released to the medical staff and authority of the maternity hospital. Your completed questionnaire and other documents will be kept in a locked cabinet at Curtin University for seven years before being destroyed.

This study has been approved by the Curtin University Human Research Ethics Committee (Approval Number HR32/2015). The Committee is comprised of members of the public, academics, lawyers, doctors and pastoral carers. If needed, verification of approval can be obtained either by writing to the Curtin University Human Research Ethics Committee, c/- Office of Research and Development, Curtin University, GPO Box U1987, Perth, 6845 or by telephoning +61-8-9266 9223 or by emailing <u>hrec@curtin.edu.au</u>

If you have any concern or questions about this study, please contact the following project staff:

- Nguyen Thi Hoang Phung, Project officer and PhD student, on +84909358909 or phung.nguyen@postgrad.curtin.edu.au
- Professor Andy Lee, Main supervisor, on +61 8 92664180 or andy.lee@curtin.edu.au
- Professor Colin Binns, Co-supervisor, on +61 8 92662952 or c.binns@curtin.edu.au
- Associate Professor Do Van Dung, Associate supervisor, on <u>+84918382253</u> or dovandzung@ump.edu.vn
- Dr. Dat Van Duong, Associate supervisor, on <u>+84913204461</u> or <u>dat@unfpa.org</u>

Thank you very much for your cooperation.

Appendix I: Consent Form

Project title:

Infant Feeding Practices and Maternal factors in Vietnam: A Prospective Cohort Study

You have been invited to participate in this study because you are a pregnant woman in the last trimester of gestation and aged ≥ 18 years. Please read the information document carefully and ask any questions you wish. Do not sign this informed consent form unless you fully understand the nature of the study and the commitment you may need to make over the next two years.

study. I have read requirements for p questions about th	agree to participate in the above and understood the Information Letter given to me. I understand the participation in this study. I have been given the opportunity to ask e study. I fully understand that my participation is voluntary. I may e study at any time without any negative consequences.
Signed	Date
Name of witness .	
Signature of witne	ss Date
	Address: No.: Street/Hamlet:
	Commune/Ward:
Address and	Phone:
contact numbers (home	You
phone/mobile)	Your husband
	Your mother
	Your mother-in-law

Appendix J: Cohort Profile Paper

Open Access

Cohort profile

BMJ Open Cohort profile: maternal lifestyle and diet in relation to pregnancy, postpartum and infant health outcomes in Vietnam: A multicentre prospective cohort study

Cong Luat Nguyen,¹ Phung Thi Hoang Nguyen,² Tan Khac Chu,³ Anh Vo Van Ha,⁴ Ngoc Minh Pham,⁵ Dat Van Duong,⁶ Dung Van Do,² Hong Kim Tang,⁴ Colin W Binns,⁷ Andy H Lee⁷

To cite: Nguyen CL, Nguyen PTH, Chu TK, et al. Cohort profile: maternal lifestyle and diet in relation to pregnancy, postpartum and infant health outcomes in Vietnam: A multicentre prospective cohort study. *BMJ Open* 2017;7:e016794. doi:10.1136/ bmjopen-2017-016794

Prepublication history for this paper is available online. To view these files please visit the journal online (http://dx.doi. org/10.1136/bmjopen-2017-016794).

Received 13 March 2017 Revised 10 June 2017 Accepted 26 July 2017

ABSTRACT

Purpose To determine modifiable maternal risk factors for adverse pregnancy, postpartum maternal and child health outcomes in Vietnam.

Participants This prospective cohort study included pregnant women seeking prenatal care at six hospitals in three large citles in Vfetnam. After enrolment, eligible participants who gave their consent to participate in the study were interviewed at 24–28 weeks' gestation. Glucose testing was conducted and blood pressure was measured during this period. Each participant will be assessed prospectively during their postnatal visits at delivery, 1, 3, 6, 12, 18 and 24 months, and will be followed up for 5 years. Findings to date Of 2248 eligible pregnant women,

2030 were recruited (participation rate 90.3%) between August 2015 and July 2016. All participants completed the baseline assessment. Their mean (SD) age was 27.6 (5.3) years. The mean pre-pregnancy body mass index (BMI) was 20.2 (SD 2.6) kg/m², with nearly two-thirds of participants having a normal pre-pregnancy BMI (18.5 to <23.0 kg/m²) and one-quarter being underweight (pre-pregnancy BMI <18.5 kg/m²). Overweight or obese mothers (pre-pregnancy BMI $\ge 23.0 \text{ kg/m}^2$) accounted for 12.8%. No pregnant women reported smoking during their pregnancy while 13.4% of them had continued drinking. 22.8% of participants had hyperglycaemia. Their mean systolic blood pressure was 105.6 (SD 8.2) mm Hg, and diastolic blood pressure was 67.4 (SD 7.5) mm Hg. Future plans The relationships of maternal lifestyle and nutritional status with the health outcomes of pregnancy, postpartum maternity and infants will be analysed. Meanwhile, participants will be closely tracked to minimise loss to follow-up

Pregnancy and the first 2 years after giving

birth are critical periods for mother and child health. Maternal lifestyle and dietary

intake are known to be associated with meta-

bolic disorders, such as gestational diabetes



For numbered affiliations see end of article.

Correspondence to Cong Luat Nguyen; congluat@gmail.com

BMJ

INTRODUCTION

Strengths and limitations of this study

- This is the first multicentre, prospective cohort study of maternal and child health in Vietnam, with a large sample size over a relatively long period of followup.
- The study investigates multiple modifiable maternal risk factors for adverse pregnancy, postpartum maternal and child health outcomes in Vietnam.
- All questionnaires used for data collection have been validated for Vietnamese people.
 Potentially high rates of loss to follow-up in more
- affluent settings.
- Lack of participants from rural and remote areas.

mellitus (GDM). These conditions increase the risk of adverse pregnancy and infant health outcomes.^{1,2} In particular, overeating or sedentary behaviour during pregnancy has been positively associated with a risk of GDM.^{3–6} Development of maternal GDM increases the risk of adverse health in mothers (gestational hypertension and pre-eclampsia, subsequent type 2 diabetes),² in infants (stillbirth, macrosomia, neonatal hypoglycaemia)⁷ and in children (obesity, diabetes, hypertension and cardiovascular diseases).⁸

Vietnam is a middle-income country in Southeast Asia with a population of over 90 million.⁹ It is undergoing epidemiological transition. A high burden of infectious diseases remains and the prevalence of chronic non-communicable diseases is increasing. The prevalence of overweight and obesity (BMI $\geq 23.0 \text{ kg/m}^2$) among Vietnamese adults has risen from 11.7% to 16.3% between 2000 and 2005.¹⁰ The prevalence of GDM is reported to range from 6.1% to 20.3%, and women with GDM tend to deliver

Nguyen CL, et al. BMJ Open 2017;7:e016794. doi:10.1136/bmjopen-2017-016794

preterm. Thus the newborns have a higher incidence of neonatal hypoglycaemia, and labour induction is more prevalent.¹¹ Although breastfeeding has significant benefits for infants and mothers,¹² many Vietnamese people underestimate its advantages. The rate of exclusive breastfeeding during the first 6months of life is low and decreased from 25.0% in 2000 to 17.0% in 2011.¹³ Notably, mothers with hyperglycaemia during pregnancy tend to have a high rate of exclusive breastfeeding cessation.¹⁴

Few prospective cohort studies of mothers and their infants have been conducted in Vietnam,^{11 15–17} and the few which are underway are being carried out in single provinces with limited outcomes being investigated. Moreover, the available data on the relationship between maternal lifestyle, nutrition and adverse pregnancy, postpartum and child health outcomes are sparse. This research is the first multicentre prospective cohort study, representative of the Vietnamese population, which investigates broad aspects of modifiable maternal risk factors and their health consequences. The main objectives of this study are:

- To investigate the lifestyle, nutritional and metabolic status of pregnant women in Vietnam, including physical activity, smoking, alcohol drinking, dietary intake, pre-pregnancy body mass index (BMI) and gestational weight gain.
- To ascertain the impact of aforementioned maternal factors on (a) obstetric complications (eg, GDM, preeclampsia, pregnancy-induced hypertension); (b) pregnancy outcomes (eg, preterm delivery, caesarean section, low birth weight, macrosomia and postpartum haemorrhage) and (c) postpartum maternal and child health.
- To examine the association between breastfeeding and (a) maternal metabolic conditions, including GDM; (b) postpartum maternal and infant health status.
- 4. To determine the relationship between antenatal and postnatal depressive symptoms and (a) pregnancy and birth outcomes; (b) breastfeeding intention and initiation; (c) the intensity and duration of breastfeeding; (d) infant care and adverse home events; (e) postpartum maternal and infant health status.

COHORT DESCRIPTION Study settings

This ongoing prospective cohort study is conducted in three cities of Vietnam—namely, Ha Noi, Hai Phong and Ho Chi Minh cities. Ha Noi is the capital of Vietnam

and Ho Chi Minh cities. Ha Noi is the capital of Vietnam located in the north while Ho Chi Minh City is the largest and most industrialised city in the south. Hai Phong is a coastal city, located in the Red River delta. For Ha Noi and Hai Phong cities, one suburban district from each city was selected—the Dong Anh and Vinh Bao districts, respectively. Dong Anh has 23 communes and one town with a population of over 300000 people.¹⁸ Vinh Bao is a coastal

district comprising 29 communes and one town with over 180000 people.¹⁹ For Ho Chi Minh City, two typical urban districts (Tan Phu district and District 2) and one typical suburban district (Hoc Mon district) were chosen. Tan Phu (16.1 km²) has 11 wards with a population of over 464 000 people while District 2 (49.7 km²) consists of 11 wards and about 147 000 people.²⁰ Hoc Mon (109.2 km²) comprises one town and 11 communes with a population of approximately 422 000 people.²⁰ Each district has one district hospital that provides healthcare for the majority of its citizens in the catchment areas. Moreover, some pregnant women from Tan Phu, Hoc Mon and District 2 may directly visit Hung Vuong Hospital, a large provincial obstetric hospital, especially if their pregnancies have complications. Therefore, Hung Vuong Hospital was also selected to obtain details of participants from these three districts. A total of six hospitals participated in the study. Figure 1 shows the location of the centres and districts involved in the study.

Participants and eligibility criteria

Participants were pregnant women who satisfied the following criteria: (1) permanent residents in the study locations; (2) \geq 18 years of age; (3) at 24–28 weeks' gestation; (4) singleton pregnancy; (5) not having a serious pre-existing health condition, such as cancer, ischaemic heart disease according to information from their medical doctors; (6) able to read the information sheet and sign the consent form.

Sample size

The sample size calculation was based on testing the hypothesis that mothers with gestational hyperglycaemia (primary exposure) have a lower rate of exclusive breastfeeding at 3 months post partum (primary outcome). Assuming that 20% of participants would have gestational hyperglycaemia diagnosed at 24–28 weeks of gestation,²¹ and that the rates of exclusive breastfeeding at 3 months post partum among mothers with prior gestational hyperglycaemia and those without are 42% and 52%, respectively,¹⁴ a minimum sample size of 1662 is required to attain 90% power to detect an expected OR of 0.7^{14} between the two groups²² at 5% level of significance. We assumed a further 20% attrition, owing to withdrawal or subsequent loss to follow-up, and thus 2000 pregnant women were targeted for recruitment. Based on the population of three centres,²³ the subsample sizes assigned to Ha Noi, Hai Phong and Ho Chi Minh City were 900, 300 and 800, respectively. Participants were consecutively recruited from the three centres until their desired sampling quotas were reached.

Data collection

Baseline and postpartum follow-ups of study participants are currently being implemented. The study procedure is summarised in figure 2.

Nguyen CL, et al. BMJ Open 2017;7:e016794. doi:10.1136/bmjopen-2017-016794

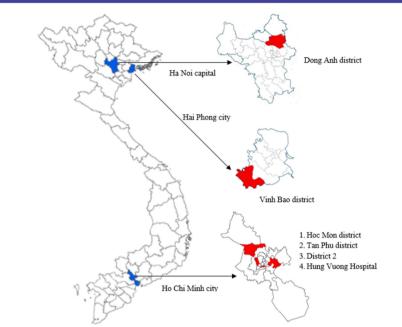


Figure 1 The location of study centres.

Recruitment

Recruitment began in August 2015 and ended in July 2016. During that period, all pregnant women from the participating hospitals were consecutively approached and invited to participate in the study if they met the eligible criteria. According to the Vietnam 2014 Multiple Indicator Cluster Survey, nearly 94% of the pregnant women delivered in hospitals.²⁴ Gestational age was determined using ultrasound during the first trimester and was available from medical records. A total of 2248 pregnant women who met the inclusion criteria were invited, 218 (9.7%) refused participation, and 2030 (90.3%) consented to take part in the study. No significant difference in mean age was found between participants and non-participants (p=0.991).

Baseline interview at 24-28 gestation weeks

After enrolment, pregnant women were interviewed face to face by trained personnel to obtain detailed information on demographic and personal characteristics, dietary intakes, lifestyle habits including physical activity, cigarette smoking and alcohol drinking, antenatal depressive symptoms and attitudes to breastfeeding. Standard or validated questionnaires for Vietnamese adults were used to collect information.

Nguyen CL, et al. BMJ Open 2017;7:e016794. doi:10.1136/bmjopen-2017-016794

Dietary assessment

The Food Frequency Questionnaire for Vietnamese adults was applied to investigate habitual diet.²⁵ It consists of various food and beverage items grouped into categories, with frequencies and quantities consumed recorded in detail. The frequency recorded is either per day, per week, per month or never, with a standard portion or utensil defined for each food/ beverage item listed.

Physical activity assessment

The Pregnancy Physical Activity Questionnaire (PPAQ) was used to examine physical activity.²⁶ The PPAQ measures the duration, frequency and intensity of physical activity during pregnancy. It is a semiquantitative questionnaire that asks about the time spent participating in 32 activities, including household/ caregiving (13 activities), occupational (five activities), sports/exercise (eight activities), transportation (three activities) and inactivity (three sedentary activities). For each activity, respondents are asked to select a category with the closest amount of time spent per day or per week. The possible duration ranged from 0 to 6 or more hours a day. An open-ended section is appended to allow listing of additional activities not covered.




Figure 2 Recruitment and interview schedule planned.

Maternal depressive symptoms assessment

The Edinburgh Postnatal Depression Scale (EPDS) was used.²⁷ EPDS is a self-administered questionnaire widely used for research into antenatal and postnatal depressive symptoms to explore a woman's feelings within the past 7 days during the antenatal or postnatal period. It comprises 10 items rated on a four-point scale (from 0 to 3), reflecting the degree of agreement, with the total score ranging from 0 to 30.

Assessment of attitude to infant feeding

The Iowa Infant Feeding Attitude Scale was applied to study the breastfeeding attitudes of pregnant women.²⁸⁻³⁰ It contains 17 items with a five-point Likert scale, ranging from 1 (strongly disagree) to 5 (strongly agree). Approximately half the items are worded favourably towards breastfeeding and the remaining items favour formula feeding. Items favouring formula feeding are reversescored and a total score is computed by summing all items. Total attitude scores range from 17 to 85, with higher scores reflecting attitudes more positive towards breastfeeding. Total scores are grouped into three categories: positive towards breastfeeding (70–85), neutral (49–69) and positive towards formula feeding (17–48).

8

Assessment of smoking and alcohol drinking

Information on cigarette smoking and consumption of alcohol was acquired using WHO STEPS questions.³¹

Anthropometric assessment

Anthropometric measurements were made during the baseline interview. A digital scale was used to record weight to the nearest 100 g. Height was measured using a stadiometer to the nearest 1 mm. Data on pre-pregnancy weight, retrieved from medical records, were likely to be self-reported. Total gestational weight gain was estimated by subtracting the early first trimester weight from the last measured weight before delivery. Maternal BMI was

Nguyen CL, et al. BMJ Open 2017;7:e016794. doi:10.1136/bmjopen-2017-016794

6

calculated using weight and height recorded at baseline $(\rm kg/m^2).$

Clinical assessment

To determine maternal glucose-metabolic status, all pregnant women were required by the participating hospitals to undergo a 75 g oral glucose tolerance test between 24 and 28 weeks of gestation; three blood samples were collected at fasting, 60 and 120 min. Confirmation of gestational diabetes mellitus was based on the 2013 diagnostic criteria of the World Health Ogarnization.³² To determine gestational hypertension, blood pressure was measured at the same time as the glucose tolerance test by qualified nurses or physicians using an Omron M5-1 electronic sphygmomanometer according to the WHO procedure. Participants were required to take a short rest (15 min), sitting, feet supported on a flat surface and arm supported at heart level. Two consecutive measurements were taken 3 min apart and a mean value was obtained. WHO diagnostic criteria for gestational hypertension were used.¹ Information on pre-eclampsia was obtained from medical records. Details of obstetric complications during pregnancy were extracted from medical records.

Birth and hospital discharge assessment

At the time of delivery, details including obstetric and neonatal outcomes (eg, type of delivery, Apgar scores, problems/complications, intensive care treatment and length of hospital stay) will be recorded. Infants will be weighed to the nearest 10g on an electronic scale immediately after birth. Length at birth will be measured on an infantometre. Other physical characteristics, such as head, abdominal and mid upper-arm circumference, will be measured within 72hours after birth to the nearest 0.1 cm using a standardised measuring tape.

Mothers will be asked about breastfeeding initiation, prelacteal feeds (if any) and breastfeeding self-efficacy at this time using a standardised breastfeeding questionnaire^{15–33} and the Breastfeeding Self-Efficacy Scale (BSES).³⁰ The BSES is a 33-item, self-report instrument developed to measure breastfeeding confidence. The items are preceded by the phrase 'I can always' and anchored with a five-point Likert scale, where 1=not at all confident and 5=always confident. All items are presented positively, and scores are summed to produce a range from 33 to 165. A higher score indicates a stronger confidence in breastfeeding. They will be also interviewed about depressive symptoms using the EPDS.

Follow-up surveys

All mothers will be assessed during their postnatal visits at delivery, 1, 3, 6, 12, 18 and 24 months post partum. Detailed information on infant feeding practices, infant illnesses, anthropometrics, maternal depressive symptoms, maternal diet and physical activity, and other health problems of both mothers and infants will be sought at subsequent follow-ups of the cohort. The follow-up interviews will be conducted at community health centres or

Nguyen CL, et al. BMJ Open 2017;7:e016794. doi:10.1136/bmjopen-2017-016794

at the mother's home. A 48-hour food diary will be used to record the consumption of breast milk, formula, foods and beverages by the infants at 1, 3, and 6 months of age. Symptoms of illness of the child such as fever, infection and diarrhoea, and length of hospitalisation will also be documented in detail based on both self-report and/or medical records.

A follow-up study on these children up to 5 years of age is planned and subject to funding availability.

Statistical analysis

Data will be pooled and combined across study sites. After data screening and cleaning, descriptive statistics will be used to characterise study participants. Group comparisons will be undertaken using X^2 tests for categorical variables, and either t tests/analysis of variance or Mann-Whitney U tests for continuous variables. Independent variables include demographic factors, medical history and maternal lifestyle such as dietary intake, physical activity, smoking and alcohol drinking. The main dependent variables of interest are gestational diabetes status, pregnancy outcomes (eg, stillbirth, pre-eclampsia), delivery outcomes (eg, low birth weight, macrosomia, preterm birth, caesarean section), breastfeeding duration, depressive symptom scores, gestational weight gain and postpartum weight retention, infant growth and child health conditions.

Logistic or Poisson regression models will be fitted to investigate the relationships between selected exposures and binary or discrete outcomes measured at a single point in time. Mixed regression analyses with random effects will be undertaken to assess the association between plausible risk factors and the longitudinal outcomes, such as depressive symptom scores and infant weight, while accounting for the repeated measures and clustering of subjects within study sites (hospitals). Kaplan-Meier test and Cox regression will be performed to determine the effects of influencing factors on the breastfeeding duration. Crude and adjusted coefficients or OR estimates and associated 95% confidence intervals will be reported for regression analyses, and adjusted hazard ratios for survival random-effects models.

Potential confounding variables will be selected with reference to the literature and modelling strategies.^{34,35} For instance, to assess the association between gestational diabetes and rates of exclusive breastfeeding, possible confounders might be parity, delivery type, birth weight,¹⁴ in addition to demographic factors, energy intake, energy expenditure and other covariates. Effect modification will also be taken into account in the statistical modelling. All statistical analyses will be performed using the SPSS package version 22 (IBM, Armonk, New York, USA).

Ethics and dissemination

The project has been approved by the Curtin University human research ethics committee (HR32/2015) and the Hai Phong University of Medicine and Pharmacy human research ethics committee (No 05/HPUMPRB/2015).

All participants have been provided with verbal and written information on the study describing its purpose and their requirements. Each participant has a unique ID number with basic information, including name, address, and phone numbers of themselves and partners so that they can be followed up later. Participants could withdraw from the study at any time without prejudice. All identifiable information of participants has been coded and securely stored. Study results will be published in academic journals.

FINDINGS TO DATE

Baseline characteristics of participants are summarised in table 1.

The 2030 pregnant women had a mean age of 27.6 (SD 5.3) years (range 18–48 years). The majority (60.6%) of women were in the age group 25-35 years in all locations. Almost all of the subjects were married (99.3%). Manual work and farming were the main occupations (54.9%) of the participants, followed by office and technical staff (22.5%). More than 60% of the mothers had completed high school and over one-third of them had a degree from college or university. Women in Ha Noi had the highest level of advanced educational level (50.9%) while Ho Chi Minh City had the highest rate of low educational level (18.5%). A majority (61.8%) of the participants had a normal pre-pregnancy BMI (18.5 to <23 kg/ m²) and mean BMI was 20.2 kg/m² (SD 2.6). The prevalence of normal BMI was similar among the three centres. However, Ho Chi Minh City had a substantially higher rate of overweight and obesity (20.8%) while Hai Phong city had a higher rate of underweight (31.7%). About one-quarter of the pregnant women were underweight. This rate was similar to a study in Ha Nam $(26\%)^{36}$ and in Nha Trang (26.1%).¹⁶ No pregnant women smoked during pregnancy but more than one-half were exposed to passive smoking at home. The overall prevalence of alcohol consumption during pregnancy was 13.4% and the highest proportion of women consuming alcohol was found in Ha Noi with 18.0%.

Very few participants had a history of hypertension or pre-eclampsia in each site. During their last pregnancy, the rate of GDM was 1.4%, birth defects (1.8%), macrosomia (3.6%) or preterm delivery (6.3%). The reported rates of stillbirth, abortion and caesarean section were 10.4%, 17.9%, and 21.5%, respectively.

Analysis of the blood test of 2023 participants (excluding seven patients with diabetes before pregnancy) showed that the prevalence of hyperglycaemia was 22.8%, slightly lower than found in a previous cohort study in southern Vietnam.²¹ The hyperglycaemia rate was highest in Ho Chi Minh City (31.0%), followed by Hai Phong (19.9%) and Ha Noi (16.4%). The mean systolic blood pressure in all centres was 105.6 (SD 8.2) mm Hg, and the mean diastolic blood pressure was 67.4 (SD 7.5) mm Hg.

Data on physical activity, dietary pattern, breastfeeding and antenatal depressive symptoms are currently being analysed and results will be presented in subsequent articles.

STRENGTHS AND LIMITATIONS

One major strength of this multicentre, prospective cohort study in Vietnam is its large number of patients, followed up over a relatively long period; it is conducted in two principal regions of Vietnam, thus representing the urban Vietnam population. The few previous prospective cohort studies undertaken in Vietnam were either conducted in a single province, ^{11 15-17 37} or their sample sizes were small^{15 17} or their follow-up times were short. ^{11 17}

Another strength is that it investigates a variety of modifiable maternal risk factors for adverse pregnancy, postpartum maternal and child health outcomes in Vietnam. Unlike previous prospective studies in Vietnam,¹¹ 17 37 this project examines lifestyle, nutritional and metabolic status of pregnant women, including physical activity, smoking, alcohol drinking, dietary intake, pre-pregnancy BMI, gestational weight gain, antenatal and postnatal depressive symptoms and breastfeeding. It will also ascertain the impact of maternal factors (eg, pre-pregnancy BMI, dietary intake, physical activity, gestational weight gain) on obstetric complications (eg, gestational diabetes mellitus, pre-eclampsia, pregnancy-induced hypertension), pregnancy outcomes (eg, preterm delivery, caesarean section, low birth weight, macrosomia and postpartum haemorrhage), postpartum health status (eg, postnatal depressive symptoms, morbidity) and child health and growth for at least 2 years.

The results of our study will provide new evidence on the impact of diet and physical activity on delivery and postpartum health outcomes in Vietnamese women, which can be compared with findings from other developing and developed countries. The research findings will provide significant information for the development of guidelines, policy planning and advocacy, and can be used to formulate appropriate intervention programmes to improve maternal and child health in Vietnam. In addition, all questionnaires used for data collection have been validated for the Vietnamese people, thereby increasing the accuracy of the information.

This study has several weaknesses. First, pregnant women were recruited from hospitals, which may present some selection bias. However, the participation rate was high (90.3%) and thus selection bias should be negligible. Second, recall errors and bias in the assessments of physical activity and dietary intake cannot be ruled out. Nevertheless, we minimise these impacts by using validated questionnaires and experienced interviewers. Third, although contact information of participants and their partners, such as addresses and mobile phone numbers have been recorded, a high rate of attrition in an industrialised city like Ho Chi Minh City is expected. This limitation is reduced by maintaining a regular good relationship with participants during the follow-up. Finally, although farming respondents are recruited from

Nguyen CL, et al. BMJ Open 2017;7:e016794. doi:10.1136/bmjopen-2017-016794

6				Open Acce
Table 1 Baseline characteristics	of participants			
	Ha Noi (n,=905)	Hai Phong (n,=298)	Ho Chi Minh (n ₃ =827)	Total (n=2030
Variables	n (%)	n (%)	n (%)	n (%)
Age (years)				
<25, (n (%)	346 (38.2)	97 (32.6)	194 (23.5)	637 (31.4)
25–35, n (%)	499 (55.1)	178 (59.7)	553 (66.9)	1230 (60.6)
>35, n (%)	60 (6.6)	23 (7.7)	80 (9.7)	163 (8.0)
Mean (SD)	26.6 (5.0)	27.4 (5.4)	28.6 (5.3)	27.6 (5.3)
Marital status (married)	902 (99.7)	294 (98.7)	819 (99.0)	2015 (99.3)
Occupation	~ /	()		· · · · ·
Famers	194 (21.4)	44 (14.8)	58 (7.0)	296 (14.6)
Workers	303 (33.5)	139 (46.6)	376 (45.5)	818 (40.3)
Office and technical staff	226 (25.0)	44 (14.8)	186 (22.5)	456 (22.5)
Sales worker	35 (3.9)	10 (3.4)	74 (8.9)	119 (5.9)
Housewife/unemployed	147 (16.2)	61 (20.5)	133 (16.1)	341 (16.8)
Educational level	(1012)	51 (20.0)		011 (10.0)
Under secondary	15 (1.7)	3 (1.0)	153 (18.5)	171 (8.4)
Secondary	164 (18.1)	98 (32.9)	289 (34.9)	551 (27.1)
High school	265 (29.3)	88 (29.5)	172 (20.8)	525 (25.9)
College/university	461 (50.9)	109 (36.6)	213 (25.8)	783 (38.6)
0,	461 (50.9)	109 (36.6)	213 (25.6)	763 (36.6)
Parity 0	0.01 (00.0)	105 (05 0)	000 (00 1)	700 (00 0)
1	361 (39.9)	105 (35.2)	323 (39.1)	789 (38.9)
	306 (33.8)	110 (36.9)	340 (41.1)	756 (37.2)
≥2 De de mana index (DMI) hafana an	238 (26.3)	83 (27.9)	164 (19.8)	485 (23.9)
Body mass index (BMI) before pre (n=2010)	egnancy (kg/m ⁻) ⁻			
Low (<18.5)	244 (27.0)	88 (31.7)	177 (21.4)	509 (25.3)
Normal (18.5 -<23.0)	587 (64.9)	178 (64.0)	478 (57.8)	1243 (61.8)
High (≥23.0)	74 (8.2)	12 (4.3)	172 (20.8)	258 (12.8)
Mean (SD)	19.8 (2.3)	19.5 (2.2)	20.8 (2.8)	20.2 (2.6)
History of previous pregnancy (n=	. ,	13.3 (2.2)	20.0 (2.0)	20.2 (2.0)
GDM	1 (0.2)	1 (0.5)	15 (3.0)	17 (1.4)
Hypertension	0 (0.0)	0 (0.0)	4 (0.8)	4 (0.3)
Pre-eclampsia	4 (0.7)	0 (0.0)	3 (0.6)	4 (0.3) 7 (0.6)
Preterm birth	. ,	. ,	()	. ,
	43 (7.9)	8 (4.1)	27 (5.4)	78 (6.3)
Macrosomia	29 (5.3)	4 (2.1)	12 (2.4)	45 (3.6)
Birth defects	13 (2.4)	3 (1.6)	6 (1.2)	22 (1.8)
Caesarean section	135 (24.8)	18 (9.3)	114 (22.6)	267 (21.5)
Stillbirth	100 (11.1)	37 (12.4)	75 (9.1)	212 (10.4)
Abortion	207 (22.9)	46 (15.4)	110 (13.3)	363 (17.9)
History of participant's family			a	
Diabetes	38 (4.2)	6 (2.0)	84 (10.2)	128 (6.3)
Hypertension	74 (8.2)	36 (12.1)	197 (23.8)	307 (15.1)
Smoking and drinking during preg	· •			
Active smoking	0 (0.0)	0 (0.0)	0 (0.0)	0 (0.0)
Passive smoking	481 (53.1)	150 (50.3)	439 (53.1)	1070 (52.7)
Drinking	163 (18.0)	29 (9.7)	80 (9.7)	272 (13.4)

Nguyen CL, et al. BMJ Open 2017;7:e016794. doi:10.1136/bmjopen-2017-016794

Table 1 Continued				
	Ha Noi (n ₁ =905)	Hai Phong (n ₂ =298)	Ho Chi Minh (n₃=827)	Total (n=2030)
Variables	n (%)	n (%)	n (%)	n (%)
Blood glucose test (n=2023)				
Fasting (mean, SD)	4.4 (0.5)	4.4 (0.7)	4.5 (0.4)	4.5 (0.5)
1-Hour 75g OGTT (mean, SD)	7.2 (1.8)	6.9 (1.6)	8.4 (1.8)	7.6 (1.9)
2-Hour 75 OGTT (mean, SD)	6.4 (1.5)	6.1 (1.3)	7.3 (1.5)	6.7 (1.6)
Hyperglycaemia†	148 (16.4)	59 (19.9)	255 (31.0)	462 (22.8)
Blood pressure				
Systolic, mm Hg (mean, SD)	105.0 (7.3)	107.0 (8.3)	105.8 (9.0)	105.6 (8.2)
Diastolic, mm Hg (mean, SD)	64.9 (6.4)	64.3 (6.1)	71.3 (7.3)	67.4 (7.5)
Pulse, bpm (mean, SD)	84.3 (9.3)	79.3 (6.0)	97.0 (9.9)	88.7 (11.5)

Results are shown as number (%) unless stated otherwise

*BMI cut-off for Asian population was used.³⁸ †Hyperglycaemia was classified by WHO 2013.³²

GDM, gestational diabetes mellitus; OGTT, oral glucose tolerance test.

suburban districts, they may not represent rural women in the country.

Author affiliations

¹National Expanded Program on Immunization, National Institute of Hygiene and Epidemiology, Ha Noi, Vietnam

²University of Medicine and Pharmacy. Ho Chi Minh City, Vietnam

³Hai Phong University of Medicine and Pharmacy, Hai Phong, Vietnam

⁴Pham Ngoc Thach University of Medicine, Ho Chi Minh City, Vietnam

⁵Thai Nguyen University of Medicine and Pharmacy, Thai Nguyen, Vietnam ⁶United Nations Population Fund, Ha Noi, Vietnam

⁷School of Public Health, Curtin University, Perth, Australia

Acknowledgements The authors acknowledge the study participants for their participation and continuing support. They are deeply grateful to the participating hospitals for their support in data collection.

Collaborators There is room for future joint studies. This study will follow-up workers and their babies until 2 years post partum. This duration can be extended to investigate the effects of maternal factors on the health problems of mothers and their children later in life. In addition, the study is currently performing in two regions (Head Fiver Delta and Southeast), while visual stacks is concered performing in regions. It can be expanded into other regions to increase the sample size and representation. Therefore, the study welcomes all researchers who have the same objectives together with available funding. Study proposals must be submitted to the study research team for review and approval.

Contributors CLN. PTHN, TKC, and AWH participated in the study design and data collection. CLN wrote the draft and edited the manuscript. TKC performed the baseline analysis. NMP provided expert advice on the draft of the manuscript. DVDu, DVD0, HKT, AHL, and CWB were the study supervisors and involved in all aspects of the study. All the authors revised the article and approved the final version to be published.

Funding This study was financially supported by the School of Public Health, Curtin University, Perth, Western Australia, Australia.

Competing interests None declared.

Patient consent Obtained

Ethics approval The study was approved by the Curtin University human research ethics committee (approval number: HR32/2015) and the Hai Phong University of Medicine and Pharmacy human research ethics committee (approval number: 05/ HPUMPRB/2015).

Provenance and peer review Not commissioned; externally peer reviewed Data sharing statement Researchers can access to the cohort data by sending us an applicationvia email () for discussion and approval at the research team meeting.

Open Access This is an Open Access article distributed in accordance with the Creative Commons Attribution Non Commercial (CC BY-NC 4.0) license, which permits others to distribute, remix, adapt, build upon this work non-commercially, and license their derivative works on different terms, provided the original work is property cited and the use is non-commercial. See: http://creativecommons.org/ licenses/by-nc/4.0/

© Article author(s) (or their employer(s) unless otherwise stated in the text of the article) 2017. All rights reserved. No commercial use is permitted unless otherwise expressly granted.

REFERENCES

- Rberts JM, Pearson GD, Cutler JA, et al. Summary of the NHLBI Working Group on Research on Hypertension During Pregnancy. *Hypertens Pregnancy* 2003;22:109–27.
 Ashwal E, Hod M. Gestational diabetes mellitus: where are we now?

- Ashwal E, Hod M. Gestational diabetes mellitus: where are we now? *Clin Chim Acta* 2015;451:14–20.
 Dempsey JC, Butler CL, Sorensen TK, *et al.* A case-control study of maternal recreational physical activity and risk of gestational diabetes mellitus. *Diabetes Res Clin Pract* 2004;66:203–15.
 Dempsey JC, Sorensen TK, Williams MA, *et al.* Prospective study of gestational diabetes mellitus risk in relation to maternal recreational physical activity before and during pregnancy. *Am J Epidemiol* 2004;153:663–70 http://www.ncbi.nlm.nih.gov/pubmed/15033644.
 Guelinckx I, Devlieger R, Beckers K, *et al.* Maternal obesity: pregnancy complications, gestational weight gain and nutrition. *Obes Rev* 2008;9:140–50.
 Mehta SH. Nutrition and pregnancy. *Clin Obstet Gymenol*
- Mehta SH. Nutrition and pregnancy. Clin Obstet Gyneco 6.
- 2008:51:409-18. 7
- Nethal S-H. Nuthura and pregnancy. Cill Obsett Sylecci 2008;51:409–18.
 Siega-Riz AM, Viswanathan M, Moos MK, et al. A systematic review of outcomes of maternal weight gain according to the Institute of Medicine recommendations: birthweight, fetal growth, and postpartum weight retention. Am J Obstet Gynecol 2009;201:339. e1-14.
 Spencer SJ. Early life programming of obseity: the impact of the perinatal environment on the development of obseity and metabolic dysfunction in the offspring. Curr Diabetes Rev 2012;8:55–68 http:// www.ncbi.nlm.nih.gov/pubmed/22352445.
 General Statistics Office of Vietnam. 2015. Population change and family planning survey Hanoi Vietnam: General Statistics Office, 2016.
- 8.
- 9. 2016
- 2016. Ha do TR Feskens EJ, Deurenberg P, et al. Nationwide shifts in the double burden of overweight and underweight in Vietnamese adults in 2000 and 2005: two national nutrition surveys. *BMC Public Health* 2011;11:62. Hirst JE, Tran TS, Do MA, et al. Consequences of gestational diabetes in an urban hospital in Viet Nam: a prospective cohort study. *PLoS Med* 2012;9:e1001272. 10.
- 11.

Nguyen CL, et al. BMJ Open 2017;7:e016794. doi:10.1136/bmjopen-2017-016794

6

- World Health Organization. 10 facts on breastfeeding. 2015 http:// www.who.int/features/factfiles/breastfeeding/en/ (cited 10 Dec 2016).
 Bui QT, Lee HY, Le AT, et al. Trends and determinants for early initiation of and exclusive breastfeeding under six months in Vietnam: results from the Multiple Indicator Cluster Surveys, 2000-2011. *Glob Health Action* 2016;9:29433.
 Verd S, de Sotto D, Fernández C, et al. The effects of mild creating. Horefurgenia on explaining homefording Correction.
- gestational Hperglycemia on exclusive breastfeeding Cssation. Nutrients 2016:8:742.
- 15
- 16.
- 17.
- 18. 10
- 20.
- gestational Hperglycemia on exclusive breastfeeding Cssation. *Nutrients* 2016;8:742. Duong DV, Lee AH, Binns CW. Determinants of breastfeeding within the first 6 months post-partum in rural Vietnam. *J Paediatr Child Health* 2005;41:338–43. Ota E, Haruna M, Suzuki M, et al. Maternal body mass index and gestational weight gain and their association with perinatal outcomes in Viet Nam. *Bull World Health Organ* 2011;89:127–36. Hanieh S, Ha TT, De Livera AM, et al. Antenatal and early infant predictors of postnatal growth in rural Vietnam: a prospective cohort study. *Arch Dis Child* 2015;100:165–73. People's committee of Dong Anh District. General information on Dong Anh district. 2013 http://donganh.hanoi.gov.vr/hong-tin-chung/-/news/NY/B02SetZla/1/2704.html (cited 10 December 2016). People's committee of Winh Bao District. General information on Vinh Bao district. 2008 http://haiphong.gov.vr/Portal/Detail.aspx? Organization=HVB&MenuID=1667&ContentID=4759. Ho Chi Minh City Statistical Office. *Ho Chi Minh City* Statistical Yearbook 2015. Ho Chi Minh dity: Statistical Mise. *Ho* Statistical Yearbook 2015. Mort Ale Edemodiation for entropy.
- 21.
- 22.
- 23
- 24
- http://www.pso.hochiminhcity.gov.vn/web/guest/niengiamthongke-nam2015.
 Tran TS, Hirst JE, Do MA, et al. Early prediction of gestational diabetes mellitus in Vietnam: clinical impact of currently recommended diagnostic criteria. Diabetes Care 2013;36:618–24.
 Was KJL, Evans AS, Thompson WD. Methods in observational epidemiology. 2nd edn. New York: Oxford University Press, 1996.
 General Statistics Office. Statistical handbook of Vietnam. Hanoi: Statistical publishing house, 2015. http://gso.gov.vn/default.aspx?
 tabide512&idmid-5&RtemID=16051.
 General Statistics Office and UNICEF. Viet Nam Multiple Indicator Olister Sturvey 2014, Final Report: Ha Noi, Viet Nam, 2015.
 Tran DH, DV; Nguyen CT, Lee AH. Validity and reliability of a food frequency questionnaire to assess habitual dietary intake in Northern Vietnam. Vietnam Journal of Public Health 2013;1:57–65. 25

- Ota E, Haruna M, Yanai H, et al. Reliability and validity of the Vietnamese version of the Pregnancy Physical Activity Questionnaire (PPAQ). Southeast Asian J Trop Med Public Health 2008;39:562-70 http://www.ncbi.nlm.nih.gov/pubmed/18564699.
 Tran TD, Tran TL, La B, et al. Screening for perinatal common mental disorders in women in the north of Vietnam: a comparison of three psychometric instruments. J Alfect Disord 2011;133:281-93.
 Mora Adela, Russell DW, Dungy CI, et al. The lowa infant feeding attitude scale: analysis of reliability and validity. J Appl Soc Psychol 1999;29:2362-80.
 Chambers JA. McInnes RJ, Hoddinott P, et al. A systematic review of

- 1999;29:2362-80. Chambers JA, McInnes RJ, Hoddinott P, et al. A systematic review of measures assessing mothers' knowledge, attitudes, confidence and satisfaction towards breastfeeding. *Breastfeed Rev* 2007;15:17-25 http://www.ncbi.nlm.nih.gov/pubmed/18062138. Mongensen HF W. *Breastfeeding among Vietnamese women in Ho Chi Minh City: attitudes and confidence:* Department of Public Health and Caring Sciences. Uppsala University, 2009. World Health Organization. WHO STEPS Instrument (Core and Evenended). 2008 http://www.who.int/bro/totocoficture.pont/STEPS 20
- 30.
- 31.
- 32.
- 33
- 34.
- World Health Organization. WHO STEPS Instrument (Core and Expanded). 2008 http://www.who.int/chp/steps/instrument/STEPS_ Instrument_V31.pdf?ua=1.
 World Health Organization. Diagnostic criteria and classification of hyperglycaemia first detected in pregnancy. 2013 http://www.who. int/diabetes/publications/Hyperglycaemia_In_Pregnancy/en/.
 DV, Binns CW, Lee AH. Breastfeeding initiation and exclusive breastfeeding in rural Vistenam. *Public Health* Nutr 2004;7:795–9 http://www.ncbi.nlm.nih.gov/pubmed/15309619.
 Greenland S, Pearce N. Statistical foundations for model-based adjustments. *Annu Rev Public Health* 2015;38:89–108.
 Greenland S, Daniel R, Pearce N. Outcome modelling strategies in epidemiology: traditional methods and basic alternatives. *Int J Epidemiol* 2016;45:565–75.
 Hanith S, Ha TT, Simpson JA, *et al.* Postnatal growth outcomes and 35.
- 36.
- Epidemiol 2016;45:565-75. Hanieh S, Ha TT, Simpson JA, *et al.* Postnatal growth outcomes and influence of maternal gestational weight gain: a prospective cohort study in rural Vietnam. *BMC Pregnancy Childbirth* 2014;14:339. Nguyen PH, Lowe AE, Martorell R, *et al.* Rationale, design, methodology and sample characteristics for the Vietnam pre-conceptual micronutrient supplementation trial (PRECONCEPT): a randomized controlled study. *BMC Public Health* 2012;12:898. WHO expert consultation. Appropriate body-mass index for Asian populations and its implications for policy and intervention strategies. *Lancet* 2004;363:157–63. 27
- 38.

Nguyen CL, et al. BMJ Open 2017;7:e016794. doi:10.1136/bmjopen-2017-016794

g

Appendix K: Oral and Poster Presentations from PhD project

Best Poster Presentation Award: Second Prize, the Mark Liveris Health Sciences Research Student Seminar, Faculty of Health Sciences, Curtin University, Sep 2017





Faculty of Health Sciences & PSC BEST POSTER PRESENTATION

Phung Nguyen

School of Public Health

Second Prize of the Best Poster Presentation Award

THE MARK LIVERIS HEALTH SCIENCES RESEARCH STUDENT SEMINAR

28 September 2017

Professor Michael Berndt Pro Vice-Chancellor Faculty of Health Sciences Thursday 28 September, 2017

An evaluation version of $\underline{\text{novaPDF}}$ was used to create this PDF file. Purchase a license to generate PDF files without this notice.

Poster Presentation certificate: the Mark Liveris Health Sciences Research Student Seminar, Faculty of Health Sciences, Curtin University, Sep 28, 2017



Faculty of Health Sciences CERTIFICATE OF PARTICIPATION

Presented to

Phung Nguyen

School of Public Health

For presenting a poster at the

THE MARK LIVERIS RESEARCH STUDENT SEMINAR

28 September 2017



Professor Michael Berndt Pro Vice-Chancellor Faculty of Health Sciences **Poster:** Presented in the Mark Liveris Health Sciences Research Student Seminar, Faculty of Health Sciences, Curtin University, Sep 2017

Gestational Diabetes and Breastfeeding Outcomes: A Systematic Review

Phung T. H. Nguyen *.^{b.}, Ngoc M. Pham *, Colin W. Binns *, Tan K. Chu *, Dat V. Duong °, Dung V. Do ^b, Andy H. Lee * * School of Public Health, Curtin University, Perth, Western Australia, Australia ^b University of Medicine and Pharmacy at Ho Chi Minh City, Vietnam ° United Nations Population Fund, Ha Noi, Vietnam

Background

E

Women with gestational diabetes mellitus (GDM) and their infants are at increased risk of developing metabolic syndrome ^a, while breastfeeding can adjust blood glucose levels and lower diabetes risk ^b. Breastfeeding was solely considered as the exposure or moderator of the association between GDM and future risks for mothers and children (e.g. type 2 diabetes) in previous reviews^c. However, the association between GDM and breastfeeding *per se* has yet to be reviewed.

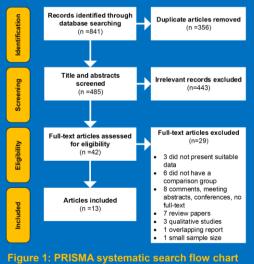
Aim

To undertake a systematic review of the association between GDM and breastfeeding outcomes, namely 'any breastfeeding', 'predominant breastfeeding' and 'exclusive breastfeeding'.

Methods

Data sources: A search of PubMed, Web of Science, and Proquest for observational studies conducted through January 2017, using key words: "breast feeding", "breastfeeding", "breast-feeding", "lactation", "lactating", and "gestational diabetes", "gestational diabetic", "diabetes in pregnancy". Inclusion criteria: Studies reported data on breastfeeding by mothers with and without GDM. Exclusion criteria: Studies did not compare breastfeeding outcomes between GDM and non-GDM mothers, small sample sizes (n<100), qualitative reports, review papers, conference, meeting abstracts, or comments.

Results



lable 1	Charac	teristics o	nt incl	lided	etudiee

Study	Country	Design	Sample Size
Aris <i>et al.</i> , 2005	Singapore	Prospective cohort	1,016
Veena <i>et al.</i> , 2011	India	Prospective cohort	518
Hummel <i>et al.</i> , 2008	Germany	Prospective cohort	784
Hummel <i>et al.</i> , 2014	USA, Germany, Sweden, Finland	Prospective cohort	7,026
Gunderson <i>et al.</i> , 2010	USA	Prospective cohort	704
Haile <i>et al.</i> , 2016	USA	Cross- sectional	2,038
Kachoria <i>et al</i> ., 2014	USA	Cross- sectional	803,222
Oza-Frank <i>et al.</i> , 2015	USA	Cross- sectional	72,755
Shearrer <i>et al.</i> , 2015	USA	Cross- sectional	2,287
Oza-Frank <i>et al</i> ., 2016	USA	Cross- sectional	432
Bider-Canfield et al., 2016	USA	Retrospective cohort	15,710
Finkelstein <i>et al.</i> , 2013	Canada	Retrospective cohort	24,755
Chamberlain <i>et al.</i> , 2017	Australia	Retrospective cohort	8,512
	Aris et al., 2005 Veena et al., 2011 Hummel et al., 2008 Hummel et al., 2014 Gunderson et al., 2010 Haile et al., 2016 Kachoria et al., 2015 Oza-Frank et al., 2015 Oza-Frank et al., 2016 Bider-Canfield et al., 2016 Finkelstein et al., 2013	Aris et al., 2005SingaporeVeena et al., 2011IndiaHummel et al., 2008Germany, Sweden, FinlandHummel et al., 2014USA, Germany, Sweden, FinlandGunderson et al., 2010USAHaile et al., 2016USAKachoria et al., 2014USAOza-Frank et al., 2015USAShearrer et al., 2016USAOza-Frank et al., 2015USABider-Canfield et al., 2016USAFinkelstein et al., 2013Canada	Aris et al., 2005 Singapore cohort Prospective cohort Veena et al., 2011 India Prospective cohort Hummel et al., 2008 Germany Sweden, Finland Prospective cohort Hummel et al., 2014 USA, Germany, Sweden, Finland Prospective cohort Gunderson et al., 2010 USA Cross- sectional Kachoria et al., 2014 USA Cross- sectional Oza-Frank et al., 2015 USA Cross- sectional Shearrer et al., 2015 USA Cross- sectional Oza-Frank et al., 2016 USA Cross- sectional Bider-Canfield et al., 2016 USA Cross- sectional Finkelstein et al., 2017 Australia Retrospective cohort

Table 2: Association between GDM and breastfeeding outcomes

Breastfeeding outcomes	Association	References
Rate of breastfeeding initiation	No differences	2, 4, 8, 10, 11
(ever breastfeeding)	Lower rate in GDM	3
Partial/any breastfeeding	No differences	1, 2, 4, 5, 9, 10, 11
duration (including category and continuous results)	Shorter duration in GDM	3, 8
Exclusive/full/predominant	No differences	1
breastfeeding duration	Shorter duration in GDM	3, 4
Rate of any breastfeeding at	No differences	7, 13
discharge		7, 10
Rate of exclusive/predominant	Lower rate in GDM	6, 12, 13
breastfeeding at discharge	Longi rate in ODW	0, 12, 10

Conclusion

Rates of 'exclusive/predominant breastfeeding' were lower, and 'duration of exclusive/predominant breastfeeding' was shorter in women with GDM than those without. Mothers with GDM need care routines to increase exclusive breastfeeding rates and breastfeeding duration. Further research using standard definitions of GDM and breastfeeding is required.

Aune, D., Norat, T., Romundstad, P., & Vatten, L. J. (2014). Breastleeding and the maternal risk of type Z diabetes: a systematic review and dose-response meta-analysis of cohort studies. *Nutr Metab Cardiovasc Dis*, 24 107-115.
 Cardiovasc Dis, 24 107-115.
 Chort B. L., Loret de Mola, C., & Victora, C. G. (2015). Long-term consequences of breastleading on cholesterol, obesity, systolic blood pressure and type 2 diabetes: a systematic review and meta-analysis. *Acta Paediatr*, 104, 30-37.
 Gunderson, E. P. (2014). Impact of breastleeding on maternal metabolism: implications for women with nestational diabetes. *Curr Dis Rep*, 14, 400.

Request for full references can be sent to phung.nguyen@postgrad.curtin.edu.au

At the 19th Conference of International Society for Research in Human Milk and Lactation Japanese Association of Lactation Consultants Nami Tanaka, MD, IBCLC, President of JALC Gestational Diabetes Reduces Breastfeeding Duration: 2nd Place, Best Poster Presentation A Prospective Cohort Study in Vietnam Phung Thi Hoang Nguyen This certificate is awarded to Shonan / Kanagawa / Japan October 7-11, 2018 Chair of 19th ISRHML MEETING Sharon Donovan, PhD, RD

Best Poster Presentation certificate: Second Place, at the 19th Conference of International Society for Research in Human Milk and Lactation, Oct 2018

Poster: Presented at the 19th Conference of International Society for Research in Human Milk and Lactation, Kanagawa, Japan, Oct 6-11, 2018

Gestational diabetes reduces breastfeeding duration A prospective cohort study in Vietnam



Background

Methods

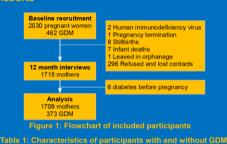
on the IADPSG criteria [c]

Gestational diabetes mellitus (GDM) and its complications are major concerns due to the negative effects of GDM during antenatal period and on the future health of mothers and infants. Breastfeeding is beneficial for GDM mothers and their babies to reduce future health risks^[a] ^[b]. Little is known about the link between GDM and 'any' breastfeeding duration.

AIM

To investigate association between GDM and 'any' breastfeeding duration within 12 months postpartum in Vietnamese women.

Results



Variables	Total	GDM	Non-GDM	p-value
Total, n (%)	1709 (100)	373 (21.8)	1336 (78.2)	
Maternal age, mean±SD	27.5 ± 5.3	29.2 ± 5.4	27.0 ± 5.1	<0.001
Occupation, n (%)				
Farmers	257 (15.0)	47 (12.6)	210 (15.7)	
Workers	682 (39.9)	151 (40.5)	531 (39.8)	
Office and technical staff	401 (23.6)	103 (27.6)	298 (22.3)	0.098
Sales worker	276 (16.1)	50 (13.4)	226 (16.9)	
Housewife/Unemployed	93 (5.4)	22 (5.9)	71 (5.3)	
Maternal education, n (%)				
Secondary school or lower	574 (33.6)	133 (35.7)	441 (33.0)	
High school	445 (26.0)	95 (25.5)	350 (26.2)	0.627
College/university or above	690 (40.4)	145 (38.8)	545 (40.8)	
Parity, n (%)				
0	655 (38.3)	134 (35.9)	521 (39.0)	
1	636 (37.2)	156 (41.8)	480 (35.9)	0.111
≥2	418 (24.5)	83 (22.3)	335 (25.1)	
Gestational age, mean±SD	38.9 ±1.3	38.7 ± 1.3	38.9 ± 1.3	0.047
Birth weight, mean±SD	3146.2 ± 395.0	3161.5 ± 416.4	3141.9 ± 388.8	0.396
Caesarean section, n (%)	653 (38.2)	165 (44.2)	488 (36.5)	0.007
Admission to NICU, n (%)	44 (2.6)	12 (3.2)	32 (2.4)	0.376
IHorta, BL., Loret de Mola, C., & Viete Gunderson, EP. (2014). Impact of bre International Association of Diabetes	eastfeeding on matern	al metabolism: implica	tions for women wit	h gestationa

Breastfeeding Total GDM Non-GDM (%) (%) (%) OR AOR (95%CI) (95%CI) outcomes Early BF (1 hour) 603 (35.3) 122 (32.7) 481 (36.0) 0.86 (0.67-1.10) 0.97 (0.72-1.30) Prelacteal feeds 966 (56.5) 223 (59.8) 743 (55.6) 1.19 (0.93-1.51) 1.09 (0.82-1.44) BF at discharge 1562 (91.4) 344 (92.2) 1218 (91.2) 1.15 (0.75-1.82) 1.18 (0.75-1.85) BF at 1 month 1681 (98.4) 364 (97.6) 1317 (98.6) 0.58 (0.25-1.48) 0.60 (0.25-1.43) BF at 3 months 1596 (93.4) 340 (91.2) 1256 (94.0) 0.66 (0.42-1.04) 0.68 (0.43-1.08) 1488 (87.1) 313 (83.9) 1175 (88.0) 0.72 (0.51-1.00) 0.80 (0.57-1.13) BF at 6 months BF at 12 months 1228 (72.9) 243 (65.2) 985 (73.7) 0.67 (0.52-0.86) 0.66 (0.51-0.85)

A prospective cohort of 2,030 pregnant women at 24-28

weeks gestation was recruited. GDM status was determined using 2-hour 75g OGTT, and confirmed based

Included mothers were then followed up at discharge, 1, 3,

6 and 12 months postpartum to determine their breastfeeding duration, using WHO definition ^[d].

Kaplan-Meier estimates, log-rank tests, logistic and Cox regression models were used to examine the association of GDM and breastfeeding.

Ŷ

*Adjusted for maternal age, occupation, education, parity, gestational age, birthweight, caesarean section, and admission to neonatal intensive care unit

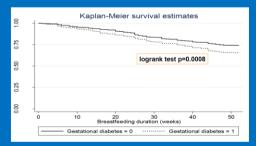


Figure 2: Kaplan-Meier curves of any breastfeeding in the first 12 months for mothers with and without GDM

Gestational diabetes mellitus was associated with early breastfeeding cessation HR=1.38, 95%Cl 1.12-1.70, p=0.002, after adjusting for confounders.

Conclusion

GDM was associated with a shorter breastfeeding duration. Medical staff should be aware of the increased risk of early breastfeeding cessation. Extra support for these women after hospital discharge should be routinely provided.

L, Loret de Mola, C., & Victora, CG. (2015). Long-term consequences of breastfeeding on cholesterol, obesity, systolic blood pressure and type 2 diabetes: a systematic review & meta-analysis. Acta Paediatr. 104, 30-37. on, EP. (2014). Impact of breastfeeding on material metabolism: implications for women with gestational diabetes. *Curr Dale* Page, 114, 480. Indiadecession (Diabetes Pregnames) Study Groups Consensus Pamel, Mutgare IEC, Sable SG. et al. International association of diabetes and pregnancy study groups recommendations on the diagnosis and classificate comia in pregnancy. *Diabetes* Care, 2010;33(3):676-682. and/Droamation Inclicators for association in fait and young child feeding practices. Part 1:Definition. Conclusions of a consensus meeting held 6–8 November 2007 in Washington D.C. **Oral and Poster Presentations:** Presented at the 23rd Annual International Conference of the Academy of Breastfeeding Medicine, San Francisco, California, United States, Nov 14-17, 2018

3/14/2019

Mail - phung.nguyen@postgrad.curtin.edu.au

Congratulations!

ABM <ABM@bfmed.org>

Wed 8/8/2018 1:46 AM

To: Phung Nguyen <phung.nguyen@postgrad.curtin.edu.au>;



Dear Ms. Nguyen,

As you know from an earlier email, your abstract was accepted to be part of our 23rd Annual International Meeting, and your poster will be on display throughout the conference. In addition, the Abstract Committee has selected seven to be featured as podium presentations during the conference. Your abstract, "Gestational diabetes reduces breastfeeding duration: A prospective cohort study in Vietnam" is one of these and is scheduled for presentation with two others on Friday, November 16, from 12:15pm to 12:30pm. You will each have 15 minutes for a brief presentation and questions.

By now we assume you have registered for the conference. All conference information is available on our website at <u>www.bfmed.org.</u>

Please make your <u>hotel arrangements</u> as early as possible since space is limited. If you are travelling internationally and need a letter of invitation for

https://outlook.office.com/owa/?path=/mail/inbox

3/14/2019

Mail - phung.nguyen@postgrad.curtin.edu.au

your visa application, or if you have other questions, please email <u>abm@bfmed.org</u>.

We greatly appreciate your contribution to our 23rd Annual International Meeting and look forward to seeing you there.

With congratulations and best regards,

Rose St. Fleur, MD, FABM Abstract Committee Chair

CC: Karla Shepard Rubinger Executive Director

Academy of Breastfeeding Medicine 140 Huguenot Street New Rochelle, New York 10801 914 740-2263 914 740 2115 (main) 914 740-2101 (fax) <u>www.bfmed.org</u>



SAVE THE DATE! The 23rd Annual International Meeting San Francisco, November 14–17, 2018



The Academy of Breastfeeding Medicine is affiliated with the United Nations Department of Public Information, the NGO Committee on UNICEF, and has consultative status with ECOSOC.

https://outlook.office.com/owa/?path=/mail/inbox



GESTATIONAL DIABETES REDUCES BREASTFEEDING DURATION A PROSPECTIVE COHORT STUDY IN VIETNAM



Phung TH.Nguyen¹², Colin W. Binns¹, Cong L. Nguyen¹, Ha VV. Anh¹, Tan K.Chu¹, Dat V.Duong³, Dung V. Do², Andy H. Lee¹

¹¹ School of Public Health, Curtin University, Perth, Western Australia, Australia ² University of Medicine and Pharmacy at Ho Chi Minh City, Vietnam ³ United Nations Population Fund, Ha Noi, Vietnam

BACKGROUND

- is domined as caronyotate innorearios resulting in hypergycomma with ofnext or mist intend uniting pregnamory, (WHO, 1999) was highest in Middle East North Africa (12.9%), Southeast Asia (11.7%), (Zhu
- nce of GDM East and Southeast Asia, meta analysis indica %, Visitman had highest prevalence (20%) (Nguy men with GDM who breastleed their infants ense health outcomes.
- meth-analysis indicated breakfed infants were less lacity to develop T2D when meth-analysis indicated breakfed infants were less lacity to develop T2D when present to montestated infants (total), Loed of hole at a 2004 from neonatal complications faits born from CDM motives as more lakely to suffer from neonatal complications and presented into the Network and the Network of the Internet at the presented into the Network of the Network of the Internet at the Network of the Network of the Network of the Network and delayed one to measure insection, heast reprograment, obtaining apparent to be lower for nothers with the superset in (Causter 2007).
 - Hates of exclusive/predominant breastleeding appeared to be lower for motin GDM at hospital discharge. Previous studies have shown inconsistent results con the impact of GDM on 'any' breastleeding duration.

ş

to investigate association between GDM and 'any' breast postpartum in Vietnamese women

AETHODS

20M status was determined using 2-hour /3g OGT1, and continued based on the ADFSC criteria (ADFSC 2010)

mates, log-rank tests, logistic and Cox regression models were used to ciation of GDM and breastfeeding. rcluded mothers were then followed up at discharge, 1, 3, 6 and 12 months postpart o determine their breastfeeding duration, using WHO definition (WHO. 2007) Kaplan-Meier esti examine the asso

RESULTS

2030 pregnant women 2030 pregnant women 42 GDM 12 month interviews 1716 mothers 173 GDM mothers 373 GDM mothers 373 GDM mothers	2 Human immunodeficiency virus	1 Pregnancy termination 8 Stillbirths	7 Infant deaths 1 Leaved in orphanage	296 Refused and lost contacts		6 diabetes before pregnancy			
1710 Amal	ecruitment lant women	INI		interviews	nothers		e i e i e i e i e i e i e i e i e i e i	nothers	GDM
1	Baseline n 2030 pregn	407		12 month	1715 n		And	1709 n	373

Table 1: Charact	eristics of particip	Table 1: Characteristics of participants with and without GDM	thout GDM	
Variables	Total	GDM	Non-GDM	p-value
Total, n (%)	1709 (100)	373 (21.8)	1336 (78.2)	
Maternal age, mean±SD	27.5±5.3	29.2 ± 5.4	27.0 ± 5.1	<0.001
Occupation, n (%)				
Farmers	257 (15.0)	47 (12.6)	210 (15.7)	
Workers	682 (39.9)	151 (40.5)	531 (39.8)	
Office and technical staff	401 (23.6)	103 (27.6)	298 (22.3)	860.0
Sales worker	276 (16.1)	50 (13.4)	226 (16.9)	
Housewife/Unemployed	93 (5.4)	22 (5.9)	71 (5.3)	
Maternal education, n (%)				
Secondary school or lower	574 (33.6)	133 (35.7)	441 (33.0)	
High school	445 (26.0)	95 (25.5)	350 (26.2)	0.627
College/university or above	690 (40.4)	145 (38.8)	545 (40.8)	
Parity, n (%)				
0	655 (38.3)	134 (35.9)	521 (39.0)	
1	636 (37.2)	156 (41.8)	480 (35.9)	0.111
22	418 (24.5)	83 (22.3)	335 (25.1)	
Gestational age, mean±SD	38.9 ± 1.3	38.7±1.3	38.9 ± 1.3	0.047
Birth weight, mean±SD	3146.2 ± 395.0	3161.5±416.4	3141.9 ± 388.8	0.396
Caesarean section, n (%)	653 (38.2)	165 (44.2)	488 (36.5)	0.007
Admission to NICU, n (%)	44 (2.6)	12 (3.2)	32 (2.4)	0.376
Table 2: Breastfe	eding outcomes f	Table 2: Breastfeeding outcomes for mothers with and without GDM	nd without GDM	

Variables	Total (%)	GDM (%)	Non-GDM (%)	OR (95%CI)	AOR* (95%CI
Early BF (1 hour)	603 (35.3)	122 (32.7)	481 (36.0)	0.86 (0.67-1.10)	0.97 (0.72-1.30
Prelacteal feeds	966 (56.5)	223 (59.8)	743 (55.6)	1.19 (0.93-1.51)	1.09 (0.82-1.44
BF at discharge	1562 (91.4)	344 (92.2)	1218 (91.2)	1.15 (0.75-1.82)	1.18 (0.75-1.85
BF at 1 month	1681 (98.4)	364 (97.6)	1317 (98.6)	0.58 (0.25-1.48)	0.60 (0.25-1.43
BF at 3 months	1596 (93.4)	340 (91.2)	1256 (94.0)	1256 (94.0) 0.66 (0.42-1.04)	0.68 (0.43-1.08
BF at 6 months	1488 (87.1)	313 (83.9)	1175 (88.0)	0.72 (0.51-1.00)	0.80 (0.57-1.13
BF at 12 months	1228 (72.9)	243 (65.2)	985 (73.7)	985 (73.7) 0.67 (0.52-0.86)	0.66 (0.51-0.85
*Adjusted for maternal age, occupation, education, parity, destational age, birthweight, caesarean	al age, occupa	tion. education	n. parity. gestal	tional age, birthwe	ioht caesarean





for all o Gestational diabetes mellitus 1.70. p=0.002, after adjusting

orter breastfeeding duration. Medical staff should be aware of the ing cessation. Extra support for these women after hospital discharge GDM was associated with a shorten increased risk of early breastfeeding of

ABSTRACT

DM mothers and their babies to reduce future health risks. an GDM and the duration for in the future

iding at discharge, and k of early breastfeeding until twelve months pos , log-rank tests, logisti ig, and 'any' bri after adjus discharge after child! D. Kaplan-Meier estin ted anv